

MARCH/APRIL 2013

Issue Highlights

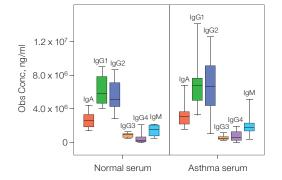
- AAI Invitation to IMMUNOLOGY 2013[™]
- AAI 100th Anniversary Activities
- Focus on Public Affairs
- 2013 AAI Career Awardee Profiles
- Members in the News
- In Memoriam
- AAI Looks Back: Rebecca Lancefield, Ph.D.
- 2013 Annual Meeting Preview
- 2013 Meeting Exhibitors, Sponsors
- 2012 AAI Member Donations
- 2013 AAI Immunology Course Lineups





The American Association of Immunologists AAI Annual Meeting May 3–7, 2013 | Honolulu, Hawaii

(BIO-PLEX PRO HUMAN ISOTYPING ASSAYS lgG2 **IgA** lgG4 **IgG Total** lgG2 **IgM** lgG2 BIO-PLEX PRO™ HUMAN ISOTYPING ASSAYS



Bio-Plex Pro[™] Human Isotyping assays give you a cost-effective and easy-to-use alternative to traditional ELISA. Together with our new Bio-Plex[®] MAGPIX[™] multiplex reader and Bio-Plex Data Pro[™] software, these magnetic bead–based assays form a complete workflow that can accelerate your immunology research.

Find out more at bio-rad.com/ad/isotyping



An Invitation to IMMUNOLOGY 2013™



Gail A. Bishop AAI President



Leo Lefrançois AAI Program Chair



Michele Hogan AAI Executive Director

Dear Colleagues~

It is with great delight and anticipation that we invite you all to participate in IMMUNOLOGY 2013[™], May 3–7, in beautiful Honolulu, Hawaii. We'll be meeting in this unique location to celebrate a very special occasion: the 100th anniversary of AAI!

Perhaps you are wondering why we chose to meet in Hawaii — our beautiful but distant 50th state — in this time of fiscal challenges for biomedical research. Here are a few of the many good reasons for this choice:

It's Our 100th Anniversary! Our centennial offers us an extraordinary opportunity to celebrate an accomplished history and a promising future. Immunology has made astounding strides during the past century in our understanding of how the immune system works, as well as how to apply that knowledge to new and better measures to prevent and treat disease. During this time, 26 AAI members have been awarded the Nobel Prize, 48 have received Lasker Awards, and many others have earned prestigious recognition for all our field has accomplished. This proud legacy will be celebrated in special sessions, displays, and activities during the meeting.

Attendees can become a part of "AAI history" by telling their stories in the AAI StoryBooth. Other special events include a special Centennial Symposium featuring four of our most distinguished members who will share their insights and retrospectives, and an awe-inspiring, "life-sized" Timeline of Immunology that will be prominently featured on the Exhibit Floor, walking you through important immunology and technological milestones during the past century. Career advancement events will be featured and there will be a presentation by special guest NPR Science Correspondent Joe Palca on how to more effectively communicate our science and its importance to the public. This is especially important during this difficult funding climate when effective public advocacy could benefit us all.

Outstanding Hotel Rates. AAI was able to negotiate outstanding hotel rates for attendees (the lowest in the past four years!) and keep abstract submission rates and members' registrations fees from rising this year. And to assist members with travel costs, AAI awarded an unprecedented number (almost 750) and variety of travel grants and awards.

Accessible Location for Our International Members.

This location allows us to welcome even more of our international colleagues! Sixteen guest societies from around the globe will be sponsoring symposia and their members will otherwise participate, making this a truly international immunology event.

It's Family Friendly. For the first time at an AAI meeting, a fantastically fun day camp is available for accompanying children.

It's Time to Relax! The fabulous social events this year, sponsored by BioLegend and eBioscience, will be enhanced by balmy island breezes, swaying palm trees, and a turquoise ocean. What a setting for enjoying friends and colleagues, and making new connections something we need most when times are stressful.

As always, our annual meeting will feature the most timely and exciting science. The Program Committee has put together a great Scientific Program, including a President's Symposium on a never-before-featured topic, three Distinguished Lectures, three NIHsponsored Symposia, and eight Major Symposia. There will also be Award Lectures, special sessions, and 84 Block Symposia. And we are delighted that a record number of submitted abstracts (2,491!) will be presented in the Exhibit Hall during dedicated times allowing for uninterrupted viewing and visiting with presenters.

The wonderful AAI staff, AAI Council, and many AAI volunteer committee members worked very hard to make this a meeting to remember. The question is not really how could AAI choose such a locale for its Centennial Celebration, but how could anyone afford to miss it?

Come join us in Hawaii!

Leo Lefrançois AAI Program Chair

M. Michele Hogan AAI Executive Director

An Anichele Hogan

We Stand by You

IMMUNOLOGY 2013™: Visit Us at Booth #1502



Richard takes pride in ensuring that BioLegend's order fulfillment department provides the highest level of quality and service. Our Customer Service team consistently goes above and beyond to ensure that every customer is 100% satisfied.

Valuable Web & Mobile Tools

User-friendly Website

Sponsorships & Travel Awards



As a technical support scientist, Ken is often an outlet for the scientifically weary. He makes it his goal to not only help troubleshoot problems, but to provide the best possible knowledge and expertise for each customer's unique request.

From inception of idea to your final results, BioLegend provides:

Innovative, Highest Quality Products

Custom Services & Conjugation



Amy has been putting customers first since 2008, bringing BioLegend's innovation, technical help, and friendly support straight to the lab bench. No question too silly, no request too large, she has continually proven that we truly care about the real bottom line, YOU, our customers.

Ph.D.-level Technical Support

Personalized Multicolor Panel Design

You are our Bottom Line.

©BioLegend, Inc. 2013



Toll-Free Tel: (US & Canada): 1.877.BIOLEGEND (246.5343) Tel: 858.768.5800

biolegend.com

08-0028-01



Celebrating 100 Years 1913-2013

100th AAI Anniversary Activities to Culminate at IMMUNOLOGY 2013™ Celebration

In this, our centennial year, we look back and appreciate the incredible advances in the field since 1913. IMMUNOLOGY 2013[™] will be the setting for a great celebration of our history. In addition to spotlighting the newest developments in the field, the meeting will feature the Special Centennial Symposium: A Legacy of Excellence, offering perspectives from four leading scientists on defining issues and developments in immunology research. Many other activities will engage attendees actively in the AAI Centennial celebration. Be sure you are there to:

■ Travel the **Centennial Timeline** spanning the exhibit hall floor, depicting important developments for AAI and immunology, science and technology, and U.S. and world history.

- Hear interviews of AAI Presidents in our media lounges.
- Take the **Walk of Notables** to learn about the many Nobel, Lasker, and other distinguished awardees in the rich AAI legacy.
- Visit the **StoryBooth** with friends, colleagues, or mentors to record your stories and become part of AAI history.
- Stop by the **VIP Lounge** for casual conversation with preeminent immunologists.
- And enjoy the special festivities and entertainment scheduled for the AAI Centennial at the **Opening Night Welcome Reception** and the Centennial Gala Luau.



Medical College, University of Minnesota (c. 1908)

On June 19, 1913, a group of physicianscientists gathered on the University of Minnesota campus to form a society devoted to a nascent medical specialty: immunology. These founders and the society they established-The American Association of Immunologists (AAI)—led in defining and forging this new biomedical field. At IMMUNOLOGY 2013™ AAI will celebrate the many notable advances and innovators among AAI members during the past 100 years.

Image: Library of Congress, Prints & Photographs Division, Detroit Publishing Company Collection



Commemorative Literature. AAI staff historians and scientists are rigorously researching and archiving materials to preserve the proud heritage of the association, and the AAI Newsletter has featured a number of articles this past year recounting our history. Posted in the history section of the AAI website, www.aai.org/About/History, they include:

- Immunologists during the First World War: One Soldier-Scientist's Experience
- The 1918–1919 Influenza Pandemic as covered in The Journal of Immunology
- The Founding of AAI
- The Science at the First AAI Annual Meeting
- Anna Wessels Williams, M.D.: Infectious Disease Pioneer and Public Health Advocate
- Elise Strang L'Esperance, M.D.: Pioneer in Cancer Prevention and Recipient of Lasker Award
- The Founding of *The Journal of Immunology*

- "Studies in Anaphylaxis": The First Article in The Journal of Immunology
- Rebecca Lancefield, Ph.D. (AAI 1933; President 1961–62): PI in the Scotland Yard of Streptococcal Mysteries

AAI Website. The www.aai.org/About/History section of the AAI website, developed and launched in 2011 in anticipation of the AAI Centennial, will continually evolve as a living archive, adding resources produced for, during, and after the Hawaii celebration. Current and future resources, including oral history interviews of AAI presidents, profiles of AAI Nobel and Lasker recipients, AAI history articles (published in the AAI Newsletter), and an eBook of "Pillars" articles from The *Journal of Immunology*, will continue to chronicle the history of AAI and the role immunology has played in advancing biology and medicine.

Visit www.aai.org/About/History to enjoy the history of AAI



The American Association of Immunologists

9650 Rockville Pike Bethesda, MD 20814-3994 Tel: 301-634-7178 Fax: 301-634-7887 Email: infoaai@aai.org www.aai.org

Member Services Tel: 301-634-7195 Email: members@aai.org

The Journal of Immunology Tel: 301-634-7197 Email: infoji@aai.org www.jimmunol.org/

Council

President Gail A. Bishop, Ph.D.

Vice President Marc K. Jenkins, Ph.D.

Past President Leslie J. Berg, Ph.D.

Secretary-Treasurer Mitchell Kronenberg, Ph.D.

Councillors

Linda A. Sherman, Ph.D. Dan R. Littman, M.D., Ph.D. Arlene H. Sharpe, M.D., Ph.D. Wayne M. Yokoyama, M.D.

Ex Officio Councillors Jeremy M. Boss, Ph.D. M. Michele Hogan, Ph.D. Leo Lefrançois, Ph.D. Paul E. Love, M.D., Ph.D.

Executive Director M. Michele Hogan, Ph.D.

www.aai.org/About/Departments-Staff

Focus on Public Affairs

Sequestration Officially Takes Effect

utomatic across-the-board cuts to most Agovernment agencies and programs, more commonly known as sequestration, took effect on March 1, 2013. Unless Congress modifies or eliminates the



sequester, NIH will be cut by at least \$1.56 billion (5.1 percent) in fiscal year (FY) 2013, and may face even deeper cuts in the sequester's subsequent nine years.

AAI has advocated against sequestration since December 2011 when it first became apparent that the rarely used budgetary process might actually be implemented as a result of Congress's failure to reach a deficit reduction agreement. Most recently, AAI sent letters to nine House and Senate leaders expressing deep concern about the impact of sequestration on NIH and biomedical research. That letter, signed by Committee on Public Affairs Chair Elizabeth Kovacs, can be viewed by visiting AAI.org > Public Affairs > Letters and Comments.

In February, NIH released an "operation plan" broadly outlining how it plans to function under sequestration. The plan states that "NIH likely will reduce the final FY 2013 funding levels of non-competing continuation grants and expects to make fewer competing awards...Although each NIH Institute and Center (IC) will assess allocations within their portfolio to maximize the scientific impact, non-competing continuation awards that have already been made may be restored above the current level ... but likely will not reach the full FY 2013 commitment level." According to the plan, each IC will be responsible for determining how to achieve a 5.1 percent cut.

The Secretary of the Department of Health and Human Services, Kathleen Sebelius, expressed her concerns about sequestration in a February 2013 letter to the Senate Appropriations Committee: "We expect that some existing research projects [at NIH] could be difficult to pursue at reduced levels and some new research could be postponed as NIH would make hundreds fewer awards."

A Look at the 113th Congress

Tew House and Senate members were sworn into office on January 3, 2013, bringing 94 fresh faces to Congress. Though the faces are different, the overall makeup of the legislative branch is largely the same, with the Democratic Party gaining 10 seats in total and maintaining control of the Senate, and the Republican Party losing 9 seats in total and maintaining control of the House.

Membership of the 113th Congress

The Senate continues to be largely comprised of lawyers (45) and businesspeople (22). Although there are no research scientists in the Senate, the body continues to have three medical doctors: John Barrasso, M.D. (R-WY), an orthopedic surgeon; Tom Coburn, M.D. (R-OK); an obstetrician; and Rand Paul, M.D. (R-KY), an ophthalmologist.

FOCUS ON PUBLIC AFFAIRS (continued)

The House of Representatives is also composed largely of lawyers (128) and businesspeople (108). However, the House does have two physicists and one microbiologist. Rush Holt, Ph.D. (D-12th, NJ), former assistant director of the Princeton Plasma Physics Laboratory, was reelected to his 8th term in the House in November. Rep. Holt serves as co-chair of the Congressional Biomedical Research Caucus. Rejoining the House after losing his seat in 2010 is Bill Foster (D-14th, IL), who worked for 22 years in high-energy physics at a Department of Energy national laboratory before being elected to the House in 2008. The lone microbiologist in the House is Louise Slaughter (D-25th, NY), who was reelected to her 14th term in Congress.

Key Committee Appointments

Sen. Barbara Mikulski (D-MD) will take over as chair of the powerful Senate Appropriations Committee following the recent death of Sen. Daniel Inouye (D-HI). Sen. Mikulski is the first woman to chair the Senate Appropriations Committee and has long been a vocal advocate for the National Institutes of Health (NIH). The Committee's ranking member continues to be Sen. Thad Cochran (R-MS). As previously reported, the Senate Labor, Health and Human Services, Education, and Related Agencies Appropriations Subcommittee (which funds NIH) will continue to be chaired by Sen. Tom Harkin (D-IA). The subcommittee has a new ranking member, Sen. Jerry Moran (R-KS).

The House Appropriations Committee will continue to be chaired by Rep. Hal Rogers (R-5th, KY). The new ranking member of the full committee is Rep. Nita Lowey (D-17th, NY). The Labor, Health and Human Services, Education, and Related Agencies Appropriations Subcommittee has a new chair, Rep. Jack Kingston (R-1st, GA), who has taken over for former Rep. Denny Rehberg (R-At large, MT), who left the House to pursue an unsuccessful run for a Montana Senate seat.

U.S. Supreme Court Declines to Take Stem Cell Case

n January 7, 2013, the U.S. Supreme Court denied review of an appeal filed by two scientists seeking to prohibit the use of federal funding to support human embryonic stem cell (hESC) research. The Court's decision brings an end to the lawsuit and clears the way for NIH to continue funding hESC research indefinitely.

The plaintiffs in Sherley v. Sebelius, James Sherley and Theresa Deisher, are adult stem cell researchers. They originally filed their lawsuit in 2009, arguing that Congress had completely banned federally-funded hESC research through the Dickey-Wicker amendment, which prohibits using federal funds for research in which a human embryo is destroyed. Although Congress had enacted this amendment every year since 1996, the Obama Administration was permitting the use of federal funding for research on existing stem cell lines.

In August of 2010, U.S. District Court for the District of Columbia Chief Judge Royce Lamberth issued a preliminary injunction temporarily blocking federal funding for hESC research. However, in July of 2011, Judge Lamberth changed course and dismissed the lawsuit. The plaintiffs appealed to the U.S. Court of Appeals for the District of Columbia. A threejudge panel of the U.S. Court of Appeals ruled against Sherley and Deisher, who then sought Supreme Court review.

NIH Director Francis Collins released the following statement on the U.S. Supreme Court ruling: "I am very pleased with today's decision by the U.S. Supreme Court to decline to review the Sherley v. Sebelius U.S. Court of Appeals ruling. This decision allows the ruling to stand, and enables NIH to continue conducting and funding stem cell research, following the strict ethical guidelines put in place in 2009. Patients and their families who look forward to new therapies to replace cells lost by disease or injury, or who may benefit from new drugs identified by screening using stem cells, should be reassured that NIH will continue supporting this promising research."

AAI Public Affairs ONLINE

Visit us to

- Learn about NIH funding
- Keep current on key policy issues
- Discover how you can help AAI in its advocacy initiatives

Go to www.aai.org and click on Public Affairs.





2013 AAI Career Award Recipients

AAI proudly presents the 2013 AAI Awards for outstanding research and career achievements.

Katherine L. Knight Honored with AAI Lifetime Achievement Award

Katherine L. Knight, Ph.D., Loyola University Chicago, Stritch School of Medicine, has been named recipient of the 2013 AAI Lifetime Achievement Award in recognition of a career of extraordinary scientific accomplishment as well as outstanding leadership and service to AAI. This award is the highest honor bestowed by the AAI Council upon an AAI member.



Knight has been a leader in the field of B cell development. She is well known for her discoveries of molecular mechanisms

that control rabbit antibody diversity and her generation of the first hybridoma for production of rabbit monoclonal antibodies. She has continued to be on the leading edge of research, with more recent work examining the role of the intestinal microbiota in regulating the development of gut-associated lymphoid tissues and the primary antibody repertoire; she has also investigated the mechanisms through which intestinal microbes can protect the host from infection.

Knight has been an AAI member since 1968. She was elected to AAI Council in 1991 and served as AAI President from 1996 to 1997. In addition to her service on the AAI Council, Knight has served as an associate editor for The Journal of Immunology and a member of the Awards, Education, Membership, and Nominating Committees. She has served AAI as its delegate to the International Union of Immunological Societies and its representative to the Federation of American Societies of Experimental Biology Board, serving on its Executive, Finance, and Public Affairs Committees.

After earning her Ph.D. in chemistry from Indiana University, Knight, in 1968, was appointed to the faculty of the University of Illinois Medical Center, where she rose to the rank of full professor in 1975. In 1989, she was recruited to Loyola University Chicago where she is now professor and chairperson of the Department of Microbiology and Immunology at the Stritch School of Medicine. In addition, she is a co-founder and co-director of the Infectious Disease and Immunology Institute at Loyola University Chicago.

Knight is an elected fellow of the American Association for the Advancement of Science and was honored as Senior Scientist of the Year by Loyola University Chicago in 2012.

She has been recognized for her scientific achievements through her numerous invited speaking engagements at meetings and universities in the U.S. and abroad, as well as her service on many scientific review boards, including NIH panels, institutional program review boards, and corporate advisory panels.

Dr. Knight has also received accolades for her teaching and mentoring. She has been named by her peers to serve currently as president of the American Association of Medical School

Microbiology and Immunology Chairs (AMSMIC). She was honored as Graduate Faculty Member of the Year by Loyola University Chicago in 2004. She has spoken often on the subject of mentoring, including in her AAI President's Address at the AAI annual meeting in 1997.

Dr. Knight's career exemplifies the dedication to science and service honored by the AAI Lifetime Achievement Award.

The AAI Lifetime Achievement Award is given annually in recognition of distinguished scientific accomplishment and extraordinary service to AAI.

AAI Excellence in Mentoring Award Bestowed upon Suzanne Ostrand-Rosenberg

Suzanne Ostrand-Rosenberg, Ph.D., University of Maryland, Baltimore County (UMBC), is the recipient of the 2013 AAI Excellence in Mentoring Award in recognition of her contributions to a future generation of scientists.



Ostrand-Rosenberg has been a highly productive researcher in the field of tumor immunity. She has shown the contribution of CD4 T cells in mediating tumor rejection, the importance of peptide-MHC transfer from tumor cells to dendritic cells

(termed "cross-dressing") in antigen presentation, and the tumorenhancing properties of myeloid-derived suppressor cells in the tumor microenvironment.

Ostrand-Rosenberg has trained over 100 students and fellows in her laboratory during the course of her career—a total which includes mentoring postdoctoral fellows, Ph.D. students, M.S. students, and undergraduates. Most impressively, she has provided meaningful research opportunities for over 65 undergraduates, including many underrepresented minority students. She has been a steadfast supporter of the Meyerhoff Scholars Program, a program at UMBC which prepares underrepresented minority students to pursue a Ph.D. and career in scientific research. Ostrand-Rosenberg has mentored 23 Meyerhoff fellows in research in her laboratory since the program's inception in 1988, and is the first honored to hold the position of Robert and Jane Meyerhoff Chair of Biochemistry in recognition of her efforts for the program. She has further impacted the lives of undergraduate minority students as a member of the steering committee and a research mentor for the MARC-U-STAR Program at UMBC, another program to support the advancement of underrepresented minority students in the sciences.

As a testament to the success of her mentoring, her undergraduate students have gone on to doctoral programs at Johns Hopkins University, New York University, Stanford University, and University of Pittsburgh, among other institutions, while her former Ph.D. students hold faculty and staff scientist positions at

prominent research institutions, including Cornell University, Johns Hopkins University, Medical University of South Carolina, Oregon State University, and the Dana-Farber Cancer Institute. In addition to the mentoring of students and fellows in her laboratory, Ostrand-Rosenberg has advised many more students on thesis committees, and she has acted as an informal mentor to new women faculty members.

"Dr. Ostrand-Rosenberg gives every person who comes through the lab her full attention, not only regarding their research, but also at a personal level," says a former postdoctoral fellow, Pratima Sinha, assistant research scientist at UMBC. Sinha expounds, "Despite all of her other responsibilities, Dr. Ostrand-Rosenberg has a true open-door policy and can often be seen chatting with lab members about their families, helping her undergraduate students select their courses for the next semester, or discussing the always difficult decision of a future career step."

A former graduate student in the Ostrand-Rosenberg laboratory, Brian P. Dolan, assistant professor at Oregon State University, recalls mentoring provided by Ostrand-Rosenberg when he was offered a faculty interview on short notice: "Unfortunately she was away at the time, but rather than say, 'sorry, but I am sure you'll be fine,' she told me to call her. So, late at night, while she stared at her laptop and listened to me through the receiver, we went over my entire seminar. Three hours later, the talk was fantastically better, I had outlined all the questions I would likely be asked during the interview, and we had gone over all the qualities I needed to convey in the interview, not to mention the pitfalls to be avoided."

It is fitting that Ostrand-Rosenberg be recognized for her remarkable record of mentorship with the 2013 AAI Excellence in Mentoring Award.

Ostrand-Rosenberg obtained her Ph.D. in immunology from the California Institute of Technology. Following a postdoctoral fellowship at Johns Hopkins University, she joined the faculty of the University of Maryland, Baltimore County, in 1977, where she rose through the ranks to become Professor of Biological Sciences in 1992 and Robert and Jane Meyerhoff Chair of Biochemistry in 2000.

Ostrand-Rosenberg is an appointed member of the National Cancer Institute Board of Scientific Counselors and the State of Maryland Human Stem Cell Commission, and an elected member of the Johns Hopkins University Society of Scholars. Among other prestigious honors she has received in recognition of her scientific accomplishment is the University System of Maryland Regents' Award for Excellence in Research.

A member of AAI since 1979, Ostrand-Rosenberg currently serves as an abstract programming chair for the AAI annual meeting. She previously was an associate editor and a section editor for *The Journal of Immunology*.

The AAI Excellence in Mentoring Award is presented annually in recognition of exemplary career contributions to a future generation of scientists.

Barton F. Haynes Receives AAI-Steinman Award for Human Immunology Research

Barton F. Haynes, M.D., Duke University School of Medicine, has been selected to receive the 2013 AAI-Steinman Award for Human Immunology Research. This award is given in recognition of Haynes's groundbreaking work in the fields of thymic transplantation and HIV vaccination.

Haynes's early work in human thymic transplantation spanned fundamental investigation to clinical treatment, encompassing his basic work describing T cell development and thymic epithelial biology, his demonstration in



SCID mice that transplanted human postnatal thymic epithelium could support stem cell maturation, and his collaboration on the first thymic transplants in patients with DiGeorge Syndrome. This demonstration that postnatal thymus transplants could promote T cell development has been hailed as a medical triumph. Prior to the thymic transplants, children with complete DiGeorge Syndrome died, while the majority of these children can now be successfully treated.

In the last 20 years, Haynes has been at the forefront of the field of HIV vaccine development. He was the first to show the polyreactive nature of HIV-1 neutralizing antibodies and the role of tolerance mechanisms in limiting their induction. His work has opened new avenues in vaccine development.

Haynes distinguished himself in his service as director from 2005-2012 of the Center for HIV/AIDS Vaccine Immunology (CHAVI), an NIH-funded international consortium of scientists. Anthony S. Fauci, NIAID Director, says, "...with the leadership of Haynes, the CHAVI has been an extraordinary force in directing the effort to develop an HIV vaccine...His work has led to new vaccine components for two new efficacy trials, one in Thailand and one in South Africa, each including Env designs from his laboratory."

Haynes earned his M.D. from Baylor College of Medicine in 1973. Following his internship and residency at Duke University Medical Center, he served in positions as a clinical associate, medical officer, and senior investigator at the Laboratory of Clinical Investigation, NIAID, NIH. In 1980, he returned to Duke University Medical Center, where he now holds the positions of Frederic M. Hanes Professor of Medicine and Professor of Immunology. He also serves as director of the Duke Human Vaccine Institute and the NIH-funded Duke Center for HIV/AIDS Vaccine Immunology-Immunogen Discovery.

Haynes is a member of the Institute of Medicine, National Academy of Sciences, and a fellow of the Infectious Diseases Society of America, American College of Physicians, and American Academy of Arts and Sciences. Among his many awards are the Lee C. Howley Senior Prize for Arthritis Research from the National Arthritis Foundation, the Distinguished Investigator Award from the American College of Rheumatology, and the Alexander Fleming Award from the Infectious Diseases Society of America.

Dr. Haynes has been an AAI member since 1980 and has served AAI as an associate editor and section editor for *The Journal of Immunology*.

The AAI-Steinman Award for Human Immunology Research is presented annually for significant, sustained achievement in immunology research pertinent to human disease pathogenesis, prevention, or therapy. The award, previously named the AAI Award for Human Immunology Research, was renamed in 2012 in honor of deceased AAI member and Nobel laureate Ralph M. Steinman (1943–2011).

AAI-Life Technologies Meritorious Career Award Conferred upon Jenny P-Y. Ting

Jenny P-Y. Ting, Ph.D., University of North Carolina at Chapel Hill, is being honored with the 2013 AAI-Life Technologies Meritorious Career Award for her seminal contributions to a number of research fields. Early in her career, she elucidated mechanisms of MHC class II gene transcription, with her characterization of the promoter for the HLA-DR gene, identification of the class II transactivator (CIITA), and description of the key role of CIITA in the transcriptional regulation of numerous proteins involved in MHC



class II antigen presentation. Ting creatively expanded this initial focus on class II gene regulation into investigations in other areas. She demonstrated a role for class II expression in the central nervous system in neurodegenerative diseases and showed the beneficial effect of inflammatory mediators during remyelination.

Ting's interest in CIITA also led to her discovery of the large NLR/CATERPILLAR gene family. Ting has since characterized the functions of many of the individual family members in, variously, apoptosis, antiviral immunity, inflammatory disease, and cancer. The NLR family is now a major focus of the field of innate immunity and has the potential to profoundly impact human health. According to Bonnie N. Dittel, senior investigator at BloodCenter of Wisconsin, "Discoveries of this scale represent large conceptual leaps, and the impact will be long-lasting."

Jenny maintains a remarkable breadth of interests while managing to explore each of them in depth," says Laurie H. Glimcher, Stephen and Suzanne Weiss Dean at Cornell University. "I would note her especially for her creative abilities, her fearlessness in taking on new technologies and her versatility in moving between hardcore transcription and biochemistry, cellular immunology and animal models."

Ting received her Ph.D. from Northwestern University in 1979 and continued her training with postdoctoral fellowships at the University of Southern California and Duke University. After a short appointment as a Research Assistant Professor at Duke University, she joined the faculty of the University of North Carolina at Chapel Hill in 1984. She currently holds the positions of William Rand Kenan Professor of Microbiology and Immunology, Co-Director of the Inflammatory Disease Institute, and Director of the Center for Translational Immunology.

Ting is a current member of the NIAID Council and has served on numerous study sections for the NIH, National Multiple Sclerosis Society, Burroughs Wellcome Trust, and others. She is the recipient of an NIH MERIT Award and has previously been recognized for her research accomplishments by the National Multiple Sclerosis Society and the American Society for Microbiology.

A member of AAI since 1997, Ting has served as a lecturer for the AAI Advanced Course, an associate editor and a section editor for The Journal of Immunology, and a member of the Publications Committee.

The AAI-Life Technologies Meritorious Career Award is given annually for outstanding research contributions to the field of immunology.

David Artis Presented with the AAI-BD Biosciences Investigator Award

David Artis, Ph.D., University of Pennsylvania, Perelman School of Medicine, was chosen to receive the 2013 AAI-BD Biosciences Investigator Award. Artis has made fundamental contributions to our understanding of host-microbial interactions at the body's barrier surfaces. When most investigators were focused on cellular interactions between the innate and specific immune systems in instructing the immune response, he hypothesized that the interactions between microbes and the epithelium might be equally critical. This



hypothesis was borne out in his and his colleagues' demonstration that the NFKB pathway functions cell-intrinsically in epithelial cells to regulate intestinal immune homeostasis. He subsequently showed the importance of epithelial-derived cytokines, including interleukin-25 and thymic stromal lymphopoietin, in mobilizing novel cell lineages to mediate type-2 immunity at the barrier interface.

In addition to showing the critical role of epithelial-immune cell interactions in achieving host defense and barrier homeostasis, Artis has identified ways in which commensal organisms directly shape innate immunity. His group has recently shown a role for commensal-derived signals in regulating allergic inflammation through effects on basophil development and establishing the activation threshold of innate antiviral immunity.

"As an early-career investigator, Artis has been extraordinarily productive and influential," says Ruslan Medzhitov, David W. Wallace Professor of Immunobiology at Yale School of Medicine. Medzhitov further submits, "He is internationally recognized as one of the major figures in the field of mucosal immunology, and he has been the leading architect of the field of epithelial-immune cell interactions, placing him at the forefront of the early-career immunologists of the world today."

Artis earned his Ph.D. in Immunology from Manchester University Medical School in the United Kingdom. In 1999, he moved to the University of Pennsylvania as a research fellow. Promoted to instructor in 2003 and assistant professor in 2005, he assumed his current position of associate professor in 2010.

Other prestigious awards and honors Artis has received in recognition of his scientific accomplishments include his selection as an Investigator in the Pathogenesis of Infectious Disease by the Burroughs Wellcome Fund and his receipt of The Lady Barbara Colyton Prize for Autoimmune Research from the University of Pennsylvania.

An AAI member since 1997, Artis has served as a lecturer at the AAI Introductory Course and a Major Symposium speaker at the AAI annual meeting.

The AAI-BD Biosciences Investigator Award is presented annually for outstanding, early-career research contributions to the field of immunology.

2013 AAI Distinguished Service Award Winners

For their outstanding service to the AAI community and the immunology field as a whole, AAI is pleased to present Prosper Boyaka and Derry Roopenian with the 2013 AAI Distinguished Service Award.

Prosper N. Boyaka, Ph.D. The Ohio State University

Prosper N. Boyaka, AAI '98, has provided vital leadership to AAI in his service on the AAI Minority Affairs Committee from 2006 to 2012. As chair of the committee from 2009 to 2012, Boyaka initiated multiple enhancements to the annual AAI Minority Affairs Committee Careers and Networking Roundtable at the AAI



meeting. These included formalizing table leader briefing materials and the opening orientation for attendees, initiating post-event distribution of the attendee list to foster participants' continuing networking and mentoring, and enhancing the annual survey of roundtable attendees to maximize the value of future events. He was also instrumental in expanding the AAI List of Minority Members, the online networking resource comprised of AAI minority members (regular and trainee) who volunteer to be listed and participate in mentoring and information sharing.

More recently, Boyaka initiated a collaborative effort by the AAI Minority Affairs Committee and the AAI Committee on Public Affairs (CPA) in response to a 2011 study documenting a racial disparity in the awarding of NIH grant funding. The effort resulted in the 2012 submission of AAI feedback to the NIH Director's Diversity in the Biomedical Research Workforce working group. Based in part on AAI and broader biomedical research community feedback, NIH is implementing initiatives to increase diversity in the scientific workforce, including enhanced data collection to track outcomes, a new National Research Mentoring Network to connect young scientists with experienced mentors, and the NIH Building Infrastructure Leading to Diversity Consortium, to increase graduate training enrollment among college graduates from diverse backgrounds underrepresented in biomedical research.

Boyaka currently serves AAI as an abstract programming chair for the annual meeting, having previously served as an associate editor for The Journal of Immunology.

Boyaka received his Ph.D. from Université de Paris in 1994. He continued his training at the University of Alabama at Birmingham (UAB) as a postdoctoral fellow in the Immunobiology Vaccine Center. He remained at UAB as a research associate and then research assistant professor. In 2006, he moved to The Ohio State University, where he holds the appointment of professor in the Department of Veterinary Biosciences.

Derry C. Roopenian, Ph.D. The Jackson Laboratory

Derry C. Roopenian, AAI '90, has provided immeasurable service to AAI during his tenure on the AAI Committee on Public Affairs (CPA) from 2005 to 2012, serving the last year as chair. As a member of the CPA and chair of its relevant subcommittee, Roopenian was instrumental in the creation and



implementation of the AAI Research Advocacy Program (RAP), an important program which enables policy leaders from relevant patient advocacy organizations to learn about basic immunology, meet leading researchers, connect with young investigators, and learn about public policy issues of concern to AAI. He also led CPA activities involving animals in research, including developing AAI comments on proposed revisions to the Guide for the Care and Use of Laboratory Animals and serving for six years as the AAI representative to the board of directors of AAALAC (the Association for Assessment and Accreditation of Laboratory Animal Care) International.

As committee Chair, Roopenian was a strong advocate for sustained and predictable NIH funding, and for articulating, particularly in Congressional testimony, the economic benefits of investing in biomedical research. He led the successful development of AAI comments on three separate NIH efforts: eliciting ideas about how to better manage NIH resources in fiscally challenging times; addressing issues involving the future research workforce and; in conjunction with the AAI Minority Affairs Committee, finding ways to increase diversity in the biomedical research workforce. Following its receipt of comments from AAI and others in the biomedical research community, NIH began implementing several new initiatives designed to address these matters.

Roopenian also presided over, and was a key participant in, the successful first year of the AAI Public Policy Fellows Program (PPFP), a program which provides postdoctoral fellows and other junior scientists with the opportunity to learn about and participate in the public policy and legislative activities of AAI.

Roopenian earned his Ph.D. from the University of Minnesota in 1984. Following postdoctoral fellowships at Harvard Medical School and the Dana Farber Cancer Institute, he joined the faculty of The Jackson Laboratory in 1985 and has risen through the ranks to his current appointment as professor.

Members in the News

Richard Flavell, Ruslan Medzhitov Receive Vilcek Prize Honors

Richard A. Flavell, Ph.D., AAI '90, and Ruslan M. Medzhitov, Ph.D., AAI '00, have been named co-recipients of the 2013 Vilcek Prize for Biomedical Science. The award recognizes their pioneering research elucidating the fundamental nature of the innate immune system, mechanisms of the immune response, and the immune system's role in a range of diseases, including Type 2 diabetes.

Awarded annually, the Vilcek Prizes recognize immigrants who have made significant contributions to American arts and sciences. Each prize confers a cash award of \$100,000.

Richard A. Flavell, Ph.D., AAI '90

Sterling Professor and Chair, Department of Immunobiology, and Howard Hughes Medical Institute Investigator,

Yale School of Medicine

Richard Flavell has utilized genomic and gene-targeting approaches to elucidate the roles of a variety of cell molecules involved in both innate and adaptive immune responses. He has advanced our understanding of the molecular basis of T cell differentiation, defining the critical role of the GATA-3 transcription factor in Th2 differentiation and elucidating signaling pathways which control helper T cell differentiation. He established a



Richard Flavell

new paradigm for gene regulation in T cells whereby regulatory sequences control gene expression on other chromosomes. He also has been a leader in the field of apoptosis, as shown by his findings on the function of caspases in cell death. Further, he has examined regulatory mechanisms in the immune response, with his studies of TGF- β and Th17 cells, among others.

Contributions underlying his Vilcek honors include Flavell's elucidation of fundamental mechanisms through which the immune system senses pathogens and responds to infection. He identified Toll-like receptor (TLR) 3 as a sensor of double-stranded RNA and showed the role of TLR7, TLR5, and TLR1/2 in sensing singlestranded RNA, flagellar protein, and lipoprotein, respectively. Further, his laboratory generated Nod2-deficient mice and showed their susceptibility to infection with pathogenic microorganisms in the gut, due to their reduced ability to produce antimicrobial peptides. He also has contributed to the understanding of Nodlike receptors (NLRs), showing that multiple stimuli activate the Nalp inflammasome, identifying a new function for NLRP6 in IL-18 activation, and demonstrating a role for NLRP10 in helper T cell-driven responses. His laboratory has variously shown the importance of innate immune sensors in infection, autoimmunity, and tumorigenesis. Collectively, Flavell's studies have broadened our

fundamental knowledge of the immune system and opened up new possibilities for the treatment of disease.

A native of the United Kingdom, Flavell was the AAI-Invitrogen Meritorious Career Award recipient and lecturer in 2008. He is a past AAI Distinguished Lecturer (2002) and has been a major symposium speaker on multiple occasions at the AAI annual meeting. Flavell is a member of the National Academy of Sciences, Institute of Medicine, and Henry Kunkel Society and a fellow of The Royal Society.

Flavell's additional career honors include: William B. Coley Award for Distinguished Research in Basic and Tumor Immunology, Cancer Research Institute; Gold Medal and Certificate of Honor, Cell Signaling Networks 2011; Honorary Professor, Division of Infection and Immunity, University College London; Andrew Lazarovitz Award, Canadian Society of Transplantation; founding member, European Academy for Tumor Immunology; Honorary Professor, Suzhou University, China; member, European Research Institute for Integrated Cellular Pathology; Rabbi Shai Shacknai Memorial Prize and Lectureship in Immunology and Cancer Research; J.S. and H.R. Blumenthal Lectureship; elected fellow, American Association for the Advancement of Science; Darwin Trust Prize and Visiting Professor, University of Edinburgh; and Colworth Medal.

Past and present journal editorial appointments held by Flavell include those with Immunity, Genes to Cells, Journal of Experimental Medicine, Epigenetics and Chromatin, Journal of Clinical Investigation, Biochimica et Biophysica Acta, EMBO Journal, International Immunology, Journal of Autoimmunity, and Proceedings of the National Academy of Sciences (PNAS). His review panel appointments include service for the International Union of Biochemistry and Molecular Biology; Imperial Cancer Research Fund; Medical Research Council-National Institute for Medical Research (NIMR), London; Wellcome Trust; Netherlands Cancer Institute/Antoni van Leeuwenhoek Hospital; Gwen Knapp Center for Lupus and Immunology Research; Jane Coffin Childs Memorial Fund; NIH Reviewers Reserve; NIH study section (AIDS and Related Research Review Group, NIAID); Zentrum fur Molekulare Biologie der Universitat, Heidelberg; Harold C. Simmons Arthritis Research Center; and European Molecular Biology Organization.

Flavell received his Ph.D. in biochemistry from University of Hull, Great Britain, and completed postdoctoral fellowships in molecular biology at the University of Amsterdam and University of Zurich. After serving as an assistant professor at the University of Amsterdam and later as a lab head at the NIMR in London, Flavell was appointed president, chief scientific officer, and molecular biology director at Biogen. In 1988, he was named to his current appointments as an HHMI investigator and Department of Immunobiology chair and professor at Yale School of Medicine.

Ruslan M. Medzhitov, Ph.D., AAI '00

David W. Wallace Professor of Immunobiology, Department of Immunobiology, and Howard Hughes Medical Institute Investigator, Yale School of Medicine

Ruslan Medzhitov is known for his pioneering research in innate immunity, including an early pivotal role in establishing the field of Toll-like receptors (TLRs). This early involvement has developed into a broad research program investigating the roles of TLRs and the innate immune system in myriad physiological processes. Medzhitov's lab studies interactions between the host and both pathogenic and commensal organisms and how these interactions



Ruslan Medzhitov

are modulated to ensure optimal protection from infection while minimizing inflammatory pathology and, additionally, controlling intestinal epithelial homeostasis. His group also explores the regulation of inflammatory responses and the effects of chronic inflammation on processes including tumor growth, aging, and metabolic homeostasis. Addressing how the innate and adaptive immune systems interact, Medzhitov investigates mechanisms of peripheral tolerance and allergen-induced immune responses. Finally, his lab works to better understand macrophage biology, particularly the mechanisms of inducible gene expression in these cells.

Medzhitov was the 2006 recipient of the AAI-BD Biosciences Investigator Award and has been a major symposium speaker on multiple occasions at the AAI annual meeting. He is a past member of the AAI Program Committee and has served as an instructor at the AAI Advanced Course in Immunology.

Medzhitov's additional professional honors and appointments include: member, National Academy of Sciences; member, Yale Cancer Center; co-recipient of the Shaw Prize in Life Science and Medicine; Lewis S. Rosenstiel Award for Distinguished Work in Basic Medical Science; Emil von Behring Prize, Philipps University, Marburg; Honorary doctoral degree, University of Munich; William B. Coley Award for Distinguished Research in Basic and Tumor Immunology, Cancer Research Institute; Ellison Medical Foundation Senior Scholar Award in Global Infectious Disease; Searle Scholar Award; Blavatnik Award for Young Scientists, New York Academy of Sciences; Howard Taylor Ricketts Award, University of Chicago; and UNESCO/TWAS (the academy of sciences for the developing world) Fellowship.

Medzhitov has held editorial board appointments for *Cell*, *Current Opinion in Immunology, Cell Host and Microbe, International Immunology*, and *Journal of Experimental Medicine (JEM)* and served as a manuscript reviewer for *Cell, Nature, Science, Nature Medicine*,

Nature Immunology, Immunity, Molecular Cell, Cell Metabolism, Cancer Cell, PNAS, Genes and Development, Current Biology, PLOS Biology, JEM, and Journal of Clinical Investigation. He has served as an advisory panel appointee or reviewer for organizations including RIKEN Research Center for Allergy and Immunology, Cancer Research UK LRI, Cleveland Clinic Foundation, VaxInnate Corporation, Lycera Corporation, Catabasis Pharmaceuticals, NIH, Wellcome Trust, and other European funding agencies.

A native of Tashkent, Uzbekistan, and a biology graduate of Tashkent State University, Medzhitov received his Ph.D. in biochemistry from Moscow State University. Medzhitov emigrated from Russia in 1993 to train as a UNESCO fellow in the Russell Doolittle lab at the University of California, San Diego. The following year, he joined the Charles Janeway lab at Yale as a postdoctoral fellow. In 1999, he was appointed to the Yale School of Medicine faculty as an assistant professor and has been a full professor since 2003. He has been an HHMI investigator since 2000.

Leroy Hood, Jan Vilcek Are National Medal Recipients

Leroy E. Hood, M.D., Ph.D., AAI '69, and Jan T. Vilcek, M.D., AAI '78, were recently honored as recipients of the National Medal of Science and National Medal of Technology and Innovation, respectively, for 2011. The awards, conferred by President Obama at a White House ceremony on February 1, represent the highest honors bestowed upon scientists, engineers, and inventors by the United States government.

Leroy E. Hood, M.D., Ph.D.

President, Institute for System Biology, Seattle

Lee Hood works to integrate biology, technology, and computation to create an approach to medicine designated "P4" for predictive, personalized, preventive, and participatory. The goal of the P4 approach is to treat and prevent disease by identifying and therapeutically addressing disease-related perturbations in biological networks. Early in his career, Hood and his colleagues developed the DNA gene sequencer and synthesizer and the protein synthesizer and sequencer: four instruments that paved the way for the successful mapping of the human genome. The Hood laboratory is now working to develop computational tools to allow large-scale comparative analyses of human genomes, along with multiple other highthroughput technologies aimed at effective P4 medicine. Application of their systems approach to analysis of prion disease in mice identified biological networks whose dynamics explained the cellular pathology of the disease. This approach is now being applied to the study of several other neurodegenerative diseases, and the lab has begun the application of this technology to the clinic by analyzing whole genome sequences from families with genetic diseases to identify the genetic elements involved in disease development and progression.

Members in the News (continued)



Lee Hood with President Obama after receiving the National Medal of Science on February 1, 2013, at the White House.

 ${\it Photo by Ryan K Morris/National Science \& Technology Medals Foundation}$

Hood is a past AAI Distinguished Lecturer and served on the AAI Awards Committee. A member of the National Academy of Sciences, the National Academy of Engineering (NAE), and the Institute of Medicine, Hood is among the 15 people accepted to all three. He is also a member of the American Philosophical Society and a fellow of the American Academy of Arts and Sciences. He has published more than 700 peer reviewed articles, numerous textbooks and textbook chapters, and a popular book on the human genome project, *The Code of Codes*.

Among his more than 140 career awards and honors, he is the recipient of the Lasker Award for studies of immune diversity; Kyoto Prize (in advanced technology); Heinz Award, for pioneering work in systems biology; and NAE Fritz J. and Delores H. Russ Prize, for automating DNA sequencing that revolutionized biomedicine and forensic science. Hood is the recipient of 17 honorary degrees, 185 invited lectureships, and 30 journal editorial board appointments (13 ongoing). The holder of 36 patents, Hood has played a role in founding more than a dozen biotechnology companies, including Amgen, Applied Biosystems, Darwin, The Accelerator, and Integrated Diagnostics, and he currently serves on 29 scientific and corporate advisory panels.

A biology graduate of the California Institute of Technology (Caltech), Hood received his M.D. from the Johns Hopkins School of Medicine and Ph.D. in biochemistry from Caltech, where he held NIH pre- and postdoctoral fellowships. Hood served as a senior investigator in the Immunology Branch at the National Cancer Institute, NIH before joining the Caltech faculty as an assistant professor of biology in 1970. He was appointed a full professor in 1975 and held additional Caltech appointments as chair of the university's Division of Biology, director of its Cancer Center, and head of its NSF Science and Technology Center for Molecular Biotechnology.

In 1992, Hood joined the University of Washington (UW) as chair and founder of its Department of Molecular Biotechnology and director of its NSF Science and Technology Center for Molecular Biotechnology. In 1999, Hood founded the Institute for Systems Biology and has served as its president since. He holds multiple appointments within various UW departments, as well as with the University of British Columbia and Keck Graduate Institute of Applied Life Sciences.

The National Medal of Science was created by statute in 1959 and is administered for the White House by the National Science Foundation. Awarded annually, the Medal recognizes individuals who have demonstrated extraordinary knowledge in and made outstanding contributions to fields including chemistry, engineering, computing, mathematics, or the biological, behavioral/social, and physical sciences.

Jan Vilcek

Professor of Microbiology, New York University (NYU) School of Medicine

Jan Vilcek is recognized as a leader in the area of cytokine research. Early in his career, he was among the first to study interferons, and his findings contributed to the development of their clinical applications. He and his colleagues showed that human alpha and beta interferon are distinct, and they developed methods for the production of human interferon- β in cell culture, allowing for production for clinical trials. Interferon- α and interferon- β are now used to treat hepatitis and multiple sclerosis, respectively. Vilcek and his colleagues also contributed to the characterization of IFN- γ .

In the 1980s, Vilcek and his colleagues focused on tumor necrosis factor (TNF), the function of which was still poorly understood. Recognizing its role in disease, Vilcek and his colleague,



Jan Vilcek with President Obama after receiving the National Medal of Technology and Innovation on February 1, 2013, at the White House.

Photo by Ryan K Morris/National Science & Technology Medals Foundation

Junming Le, generated an artificial antibody to TNF that, in collaboration with Centocor (now Janssen Biotech), they then developed into the anti-inflammatory drug infliximab or Remicade®. Remicade® has since been approved for the treatment of Crohn's disease, rheumatoid arthritis, ankylosing spondylitis, ulcerative colitis, psoriasis, and psoriatic arthritis, and it is estimated that over 1 million patients to date have been treated with the drug. The success of Remicade® spurred the development of a new class of TNF blockers used to treat a variety of inflammatory diseases.

Vilcek was a 2011 AAI President's Symposium speaker and is a past associate editor for *The Journal of Immunology*. He has served as president of the International Cytokine Society and is a fellow of the American Association for the Advancement of Science. His other career honors include awards from the U.S. Citizenship and Immigration Services; Biotechnology Hall of Fame; Slovak Republic (Ministry of Foreign Affairs); Czech Immunology Society; Czech Academy of Sciences; Michigan State Medical Society; NYU School of Medicine (multiple); Crohn's and Colitis Foundation of America; International Society for Interferon and Cytokine Research; International Cytokine Society; Comenius University, Bratislava; Israel Cancer Research Fund; National Cancer Institute (NCI); and Japanese Inflammation Society.

Vilcek holds editorial board appointments with five journals and has held past such appointments with over 20 others, including as editor-in-chief of *Cytokine and Growth Factor Reviews* and *Archives of Virology*. His past and continuing scientific and award review panel appointments include service with the Marine Biological Laboratory (Woods Hole, MA); Paul and Daisy Soros Fellowships for New Americans; Prix Galien USA; NCI (multiple review committees); Morehouse School of Medicine/University of Alabama Cancer Center; Israel Cancer Research Fund; American Heart Association; Max-Planck-Institute for Biochemistry; World Health Organization (panels on biological standardization, interferon nomenclature); and American Cancer Society (multiple advisory committees, including as chair).

The holder of 45 patents, Vilcek founded The Vilcek Foundation in 2000 and has since served as its president. The foundation honors and supports foreign-born scientists and artists who have made outstanding contributions to society in the United States.

Vilcek received his M.D. from Comenius University Medical School, Bratislava, Czechoslovakia, and Ph.D. from the Institute of Virology, Czechoslovak Academy of Sciences, Bratislava. During his Ph.D. training, he served as a fellow of the Czechoslovak Academy and as a research associate with its Institute of Virology; after earning his Ph.D., he served the institute as head of laboratory. In 1965, he was appointed an assistant professor of microbiology at NYU; he served as an associate professor and U.S. Public Health Service Career Development awardee from 1968–1973, and has been a full professor since 1973. He has held additional NYU appointments

as director of the microbiology graduate training program and codirector of the Cancer Center Core Clinical (Behavioral Research Methods—BRM) Laboratory.

Created by Congress in 1980 and administered for the White House by the U.S. Department of Commerce's Patent and Trademark Office, the National Medal of Technology and Innovation recognizes individuals who have made lasting contributions to America's competitiveness and quality of life and helped strengthen the nation's technological workforce.

Andrea Cooper Named First Francis Trudeau Chair

Andrea M. Cooper, Ph.D., AAI '96, has been named the inaugural Francis B. Trudeau Chair in Tuberculosis and Related Research at the Trudeau Institute. The chair was established in recognition of Frank Trudeau's four decades of dedicated service to the institute founded by his grandfather, E. L. Trudeau.

Cooper joined the Trudeau Institute in 2002 and has been a full member since 2007. After beginning her career studying the host response



Andrea Cooper

to Leishmania parasites, Cooper turned her attention to the cellular immune response to the pulmonary pathogen Mycobacterium tuberculosis in mice. Having previously identified the essential role of the IFN-y/IL-12 pathway in protection from mycobacterial disease, Cooper has continued to address the roles of cytokines, particularly IL-12, IL-17, IL-23, and IL-27, in the host response to this persistent, inflammatory pathogen. Her lab works to characterize the initiation of cellular immune responses to M. tuberculosis following infection or vaccination and the potential for lung-resident IL-17producing memory cells to accelerate the development of the host response to infection. Cooper also studies the role of factors including IL-27 in the control of lung inflammatory responses to M. tuberculosis. To address the impaired vaccine efficacy and increased inflammation observed in elderly individuals, Cooper's lab also investigates how CD4+ T cell responses to chronic infection are influenced by age. The overarching goal of her research is a clearer understanding of tuberculosis pathogenesis that can be applied to the development of improved vaccines against this and other diseases of the lung.

Currently a member of the AAI Program Committee and an abstract programming chair for the AAI annual meeting, Cooper has been appointed a deputy editor for *The Journal of Immunology* (*The JI*) effective July 1. She is a past section editor for *The JI* and has served as a major symposium speaker at the AAI meeting and as a member of the faculty for the AAI Advanced Course in

Members in the News (continued)

Immunology. She is a member of the NIH grant review committee for AIDS and Opportunistic Infections; has served on the editorial board of Infection and Immunity and as an executive editor for the European Journal of Immunology; and is a past adjunct associate professor at the University of Vermont College of Medicine. She received the DeSouza Research Award from the American Lung Association of the Southwest in 2008.

A zoology graduate of University College London, Cooper received her Ph.D. in immunoparasitology from the London School of Hygiene and Tropical Medicine, where she helped describe the interaction between macrophages and protozoan parasites of the genus Leishmania. She undertook postdoctoral training in the Laboratory of Parasitic Disease at NIAID, NIH, where she expanded her investigation of leishmaniasis and leishmanial antigens to include the T cell-mediated response of patients suffering from

cutaneous, mucocutaneous, and visceral forms of this disease. Her postdoctoral training continued in the Department of Microbiology and Mycrobacterial Research Labs at Colorado State University (CSU), where she studied the protective immune response to M. tuberculosis, a pathogen with a similar lifestyle to Leishmania but with a much greater impact on world health. She subsequently held successive CSU appointments as senior research scientist, assistant professor, and associate professor before joining the Trudeau Institute as an associate member in 2002.

The Trudeau Institute is a nonprofit biomedical research center founded in 1884 by E. L. Trudeau. The institute's fundamental research on immunity fosters the development of vaccines, treatments, and cures for many life-threatening diseases, including cancer, tuberculosis, and influenza. For details, visit www.trudeauinstitute.org.



On the Occasion of the 100th Anniversary

The American Association of Immunologists

The Federation of American Societies for Experimental Biology extends to The American Association of Immunologists its most sincere congratulations and appreciation for a century of outstanding service to science.

Your association's preeminence in the field of immunology, and its dedication to fostering the interchange of ideas and information among scientists, has pushed forward the boundaries of knowledge in the field and contributed immeasurably to advancements in clinical medicine.

We salute your dedication to promoting better public understanding of immunology as a field and its importance to human health worldwide.

We consider it a privilege to work with you toward our common goal of advancing the quality of life through the support of biomedical research, and we are confident your illustrious record will garner many more commendations in the years to come.

Τ N M \mathbf{E} M 0 R M

Shyr-Te Ju, Ph.D., AAI '81 (1947-2012)

The following tribute was authored by David H. Sherr, Man-Sun Sy, Shu Man Fu (AAI '75), and Ann Marshak-Rothstein (AAI '85), friends and colleagues of Shyr-Te Ju. AAI gratefully acknowledges the submission.

hyr-Te Ju, a member of AAI since 1981, passed away on September 24, 2012, at the age of 65 after a valiant 7-year battle with lung cancer. Over a scientific career spanning 42 years, Ju published 140 manuscripts, trained many young investigators, and continually led the field in critical areas of investigation.

Shyr-Te Ju Ju was born in Beijing, China, in 1947. When he was 2 years old, his family moved to Taiwan, where his father was a member of the Taiwanese Air Force. Ju went on to earn degrees from the National Taiwan University, including his master's degree under the tutelage of Jung-Yaw Lin. He then undertook his doctoral research with Alfred Nisonoff (AAI '60) at the University of Illinois, from which he received his Ph.D. in immunology in 1977.

Ju undertook his postdoctoral training at Harvard Medical School, with Martin Dorf (AAI '74) and Baruj Benacerraf (AAI '57). After only two years as a postdoctoral fellow, Ju became an instructor of pathology at Harvard and was promoted to assistant professor in 1980.

In 1986, Ju joined the Boston University (BU) School of Medicine as an associate professor in the Department of Medicine and a member of the BU Arthritis Center. He was promoted to full professor in 1997 before moving to the University of Virginia (UVA) in 2002 as a tenured professor in the Department of Internal Medicine, Division of Rheumatology, with a joint appointment in the Department of Microbiology.

At the time of his death, he was also a member of the University of Virginia Center for Immunity, Inflammation, and Regenerative Medicine and the Beirne B. Carter Center for Immunology Research.

Ju published his first paper in 1970 on the pharmacokinetics of ¹³¹I-labeled abrin; he spent the next few years evaluating the potential use of abrin and another plant toxin, ricin, as cancer therapeutics. Most of his colleagues became aware of Shyr-Te's work in immunology in the mid-1970s when he was working with Nisonoff on antibody responses to synthetic haptens, particularly with regard to cross-reactive antibody idiotypes. These were among the first studies of his generation to investigate how immune tolerance is established and how lymphocyte subsets regulate one another. These studies led to the publication of 39 manuscripts in top-tiered journals, including The Journal of Immunology (14 publications), Journal of Experimental Medicine (8 publications), and PNAS (6 publications), in the eight-year period between 1977 and 1985.



Throughout the remainder of the 1980s, Ju worked with many immunology luminaries on immune tolerance and development of T cell subsets. He exploited B and T cell hybridoma technology to study the production of what was then a new class of leukocyte-derived regulatory proteins, i.e., cytokines, and to define signaling requirements for T cell activation. These studies evolved into the area for which Ju was best known, cytotoxic T cell effector function.

In landmark papers published throughout the 1990s, Ju, together with his close collaborator, Ann Marshak-Rothstein (AAI '85), demonstrated a

critical role for Fas and Fas ligand in activation-induced cell death. Indeed, his manuscript published in Nature in 1995 on AICD (Ju et al., Nature 373: 444) established this apoptosis process as a critical mechanism limiting T cell responses, particularly autoimmune T cells. It was the sixth most cited manuscript in 1995-1996 and has been cited more than 1,200 times.

From 2005 to 2012, he turned his attention to the role of Treg cells in autoimmunity. During that seven-year period, while fighting cancer, he published 16 papers on the subject.

Shyr-Te will be remembered by his colleagues and friends (those being generally one and the same) for his scientific intensity, honesty, and good nature. There was no time in which he did not want to talk or do science. As a mentor, he was unfailingly loyal to his students and instilled in them a palpable enthusiasm for, and pure glee in, scientific discovery.

Colleague Ann Marshak-Rothstein remembers Shyr-Te's "...enthusiasm, rigorous analysis, and breadth of knowledge, which inspired all of us, faculty and students alike. I remember his patience, his kind spirit, and his determination to lead both his scientific and non-scientific life as fully as possible."

David Sherr, a colleague of Ju's at both Harvard and Boston University, remembers Shyr-Te as "the most productive scientist, dollar for dollar, that I've ever known" and as "the best scientific partner one could ever hope for."

Man-Sun Sy, a Ju colleague for over 30 years, said "Losing Shyr-Te was like losing my own brother."

Shu Man Fu, who recruited Shyr-Te to Virginia, remembered him "...as a generous collaborator with tireless enthusiasm for science and a devotion to immunology. He was a loyal friend with impeccable integrity."

Beyond his stature as a scientist, Ju was deeply appreciated by close friends and lab mates for his wonderful, light-hearted

dimension. He was a basketball fanatic and ready political commentator who made his opinions known. He was a lover of 1970s hit singles—and unabashed in his penchant for singing out a tune while working in the culture hood.

Ju is survived by his constant companion, partner, and wife of 40 years, Chiao-Ying Angela Ju, with whom he worked side-by-side in the laboratory for many years; his son Peter and Peter's wife Miki; his daughter Mindy Ju, M.D., and her husband Andrew Whitehead; and by his first grandchild, Jack. Additional survivors include Ju's brother, Semmy Ju of New Orleans, and two sisters, Ching-cko

Chen and Jean Ju, both of Taipei, Taiwan; many sisters- and brothers-in-law; and numerous, beloved nieces and nephews.

The Shyr-Te Ju Research Award for Excellence in Immunological Research has been established at the University of Virginia, to be awarded to the best immunology abstract in the Department of Medicine's Annual Research Day.

Memorial contributions may be made to the Shyr-Te Ju Immunology Research Award Fund, Department of Medicine, care of UVA Nephrology/CIIR, P.O. Box 800133, Charlottesville, VA 22908-0133.

Brigitte A. Askonas, Ph.D., D.Sc., AAI (Hon.) '77 (1923–2013)

Brigitte Askonas, an AAI honorary member since 1977 and longtime head of the Division of Immunology at the UK's National Institute of Medical Research (NIMR), died on January 9. The following tribute, published on the NIMR website, is reprinted here with the kind permission of that institution.

Brigitte Askonas died on 9 January 2013, aged 89. She was a member of staff at NIMR from 1952 and was Head of the Division of Immunology from 1976 until her retirement in 1988.

Brigitte Askonas, widely known as Ita, made seminal contributions to our understanding of the molecular basis of lymphocyte responses to proteins, and especially to infectious agents. One of the foremost British immunologists, Ita was elected to become a Fellow of the Royal Society in 1973, and was Vice President from 1989-1990. In 2007, she was elected as a foreign associate of the National Academy of Sciences of the USA. Ita had a profound and sustained influence in the field of immunology and in the development and advancement of internationally acclaimed investigators.

Ita was born in Vienna to Czech parents in 1923. Her family left Austria in 1938 and settled in Canada in 1940. Educated at McGill University in Montreal, she moved to the United Kingdom in the late 1940s to do a PhD in biochemistry at the University of Cambridge. In 1952 she obtained a position in the Biochemistry Division at NIMR, to study how milk proteins are made.

In the mid-1950s, Ita started studying antibody synthesis and secretion, showing that after immunization, antibody secreting cells were



"Ita was passionate about introducing young scientists to immunology and worked hard to support students from many countries, especially in the developing world. Many of the PhD students and postdocs she trained are now eminent scientists. She also trained many physicians in experimental immunology. She continued to actively advise scientists at all levels taking a great interest in young researchers, giving them advice on experimental and career approaches. Her lifelong deep interest in scientific questions and the future of immunology research in the UK inspired us all."

—Anne O'Garra, Head of NIMR's Division of Immunoregulation not only present in lymphoid tissue, but also in bone marrow and lung. In 1957 John Humphrey set up the first Immunology Division at NIMR, and invited Ita to be one of the founding members. In 1960 she was given a permanent staff position, in recognition of her "distinguished reputation in this country and abroad for her research in protein synthesis and particularly on antibody formation."

After studying the assembly and secretion of antibodies—also known as immunoglobulins—Ita Askonas focused on the behaviour of B cells, the cells that produce antibodies. In particular, she looked at which antibodies were produced after different antigens were administered to animals.

Her work in the 1970s on the role of T lymphocytes in infection, especially infections with the influenza and respiratory syncytial viruses, is seen as her major contribution. Her work paved the way to understanding viral antigen presentation to T cells. In 1976 she became the head of the Division of Immunology at NIMR, a post she held until she retired in 1988.

Source:

NIMR—www.nimr.mrc.ac.uk/news/brigitte-askonas-1923–2013. Copyright image courtesy of National Institute for Medical Research, London

See also:

Nature tribute, authored by Anne O'Garra: www.nature.com/nature/journal/v494/n7435/full/494037a.html

The Guardian obituary, authored by Bridget Ogilvie: www.guardian.co.uk/science/2013/jan/10/brigitte-askonas-obituary

AAI LOOKS BACK

PI in the Scotland Yard of Streptococcal Mysteries

Rebecca Lancefield, Ph.D. (AAI 1933, President 1961–62)

Among early members of the American Association of Immunologists (AAI), few left a more enduring legacy than that of Rebecca Craighill Lancefield. A world-renowned authority on streptococcal bacteria, Lancefield developed the classification system of streptococcus bearing her name and still in use today. Her identification of streptococcal types proved essential to revealing the complexities of the immune response to the bacteria and elucidating streptococci as the primary infectious agent for many diseases—understandings that enabled improved methods for identifying and controlling streptococcal infections. Recognized broadly for her outstanding scientific achievements, Lancefield, in 1961, was elected by her peers to serve as president of AAI, becoming the first woman elected to this office.

Lancefield's distinguished career path was all the more remarkable for having been an indirect one. A number of changes in her life could have diverted her progress, but, at each juncture, she turned perceived interruptions into opportunities.

Early education

Rebecca Craighill was born in Fort Wadsworth, Staten Island, New York, on January 5, 1895, one of six daughters

Rebecca Craighill, ca. 1914

Image courtesy of Rockefeller
Archive Center

of Colonel William Craighill, U.S. Army Corps of Engineers. A West Point graduate, William married the sister of one of his classmates, Mary Byram Craighill. Mary, an early proponent of female education, encouraged her daughters to devote themselves to their schooling-and with good results.1 In addition to Rebecca's successful research career, one of Rebecca's sisters became an accomplished physician.

In the fall of 1912. Rebecca entered Wellesley College with the intention of studying French and English literature. She soon became fascinated by her roommate's freshman zoology course, however, and changed her major to zoology. She attacked the subject zealously, taking as many additional courses in biology, including bacteriology, and chemistry as she could



Rebecca C. Lancefield,
AAI president 1961–62, ca. 1961
Image courtesy of the Center for Biological
Sciences Archives. UMBC

while meeting the requirements for graduation.²

By the time of her college graduation in 1916, her father had died, and the family was in financial straits. To help support her mother and younger sisters, she spent her first year out of college teaching mathematics and basic science at a girls' boarding school in Burlington, Vermont. Even as she sent money home, Rebecca managed to put aside a bit toward tuition for further studies.³

Continued next page




Wellesley College, c. 1908—It was here that Lancefield found her passion for science.

Library of Congress, Prints & Photographs Division, Detroit Publishing Company Collection

- ¹ Judith N. Schwartz, "Mrs. L.," Research Profiles, Rockefeller University, Summer 1990, http://hdl.handle.net/10209/347.
- ² Elizabeth M. O'Hern, "Rebecca Craighill Lancefield, Pioneer Microbiologist," ASM News 41, no. 12 (1975): 805.
- 3 Ibid

AAI LOOKS BACK



Oswald Avery, ca. 1929 Image courtesy of the Center for Biological Sciences Archives, UMBC



Alphonse R. Dochez, ca. 1931 Image courtesy of the Center for Biological Sciences Archives, UMBC

In the fall of 1917, she was able to combine her meager savings with a scholarship from the Daughters of Cincinnati for daughters of Army and Navy officers. The scholarship was to help her attend Teachers College, Columbia University, preparing for the conventional occupation of the time for educated, unmarried women. The scholarship, however, did not specify that Rebecca must take her classes at Teachers College, only that she should matriculate there, and so, she took the liberty of enrolling in courses in the Department of Bacteriology at Columbia's College of Physicians and Surgeons (P&S).4

Although she was entering the field obliquely, she was beginning her graduate studies in a rarified environment. At the P&S, she entered the department of prominent immunologist and bacteriologist Hans Zinsser (AAI '17, president 1919–20), although, at the time of her arrival, he was stationed in France as part of the U.S. Army Medical Corps. Aware that students in Zinsser's lab were expected "to spend all of their waking hours in class or in the

- Maclyn McCarty, "Rebecca Craighill Lancefield, 1895-1981," Biographical Memoirs (Washington, DC: National Academy of Sciences, 1987), 227-28.
- O'Hern, "Rebecca Craighill Lancefield, Pioneer Microbiologist," 806.
- Merrill W. Chase, "Rebecca C. Lancefield: Luncheon 3/6/75," American Association of Immunologists Records, Box 8, Folder 43, University of Maryland, Baltimore County.
- A. R. Dochez and O. T. Avery, "Soluble Substance of Pneumococcus Origin in the Blood and Urine During Lobar Pneumonia," Proceedings of The Society for Experimental Biology and Medicine 14 (1917): 126-27; "The Elaboration of Specific Soluble Substance by Pneumococcus During Growth," Journal of Experimental Medicine 26, no. 3 (1917): 477–93; "The Elaboration of Specific Soluble Substance by Pneumococcus During Growth," Transactions of the Association of American Physicians 32 (1917): 281-98.
- Chase, "Rebecca C. Lancefield."
- It is unclear where Wollstein went to carry out her research in the summer of 1918. As an authority on Pfeiffer's bacillus (now known as Haemophilus influenza), she was involved in research and clinical projects throughout the 1918 influenza pandemic. Until 1933, Pfeiffer's bacillus was considered the causative agent of the 1918 influenza pandemic. See John M. Barry, The Great Influenza: The Epic Story of the Deadliest Plague in History (New York: Penguin, 2005), 411-12.
- Chase, "Rebecca C. Lancefield."

laboratory," Rebecca spent much time in the laboratory at Presbyterian Hospital, typing strains of pneumococci from patients. In addition to her classes, she was encouraged to attend other lectures by distinguished New York scientists. Rebecca was particularly impressed by a lecture given by Oswald Avery (AAI '20, president 1929–30) on the lag phase of pneumococcal cultures. ⁶ Upon reading Avery's 1917 articles on the specific soluble substance of pneumococcus, she decided to look for an analogue in staphylococcus. She now had the topic for her thesis, which she succeeded in completing that same year.8

In the spring of 1918, she graduated from Columbia with an M.A., married Donald Lancefield, a zoology graduate student in the laboratory of eminent geneticist Thomas Hunt Morgan at Columbia, and applied for a position at the Rockefeller Institute for Medical Research (RIMR). With her degree in hand, she interviewed with the director, Simon Flexner (AAI '20), who hired her as a technician for Martha Wollstein (AAI '18), who had previously worked closely with Flexner on early experimental polio research and Pfeiffer's bacillus. But Wollstein soon left RIMR to carry out research on the influenza pandemic,⁹ and Flexner suggested that Alphonse R. Dochez (AAI '20, president 1931–32) may have use for Lancefield in his ongoing research under a U.S. Army grant to study streptococcal infections at military bases. She interviewed with Dochez and with Avery, a collaborator on the project, and was quickly taken on as their laboratory technician.¹⁰

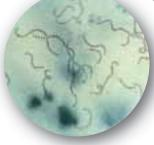
Oswald Avery and the techniques of classification

Lancefield's arrival at RIMR in the summer of 1918 occurred just as two transformative events began to change the direction of research for many scientists, including Avery and Dochez. The United States had begun sending troops to the European front for the First World War, and the 1918 influenza pandemic was sweeping the nation. The previous winter, Avery and Dochez had been asked by U.S. Surgeon General William C. Gorgas to put their studies of pneumococcus on hold to consult on a serious outbreak of measles and streptococcal infections at military camps in Texas. It was this shift in focus for

> Avery and Dochez that led Lancefield to the study of streptococcus, the

organism that would command her attention throughout her career.

Avery and Dochez collected samples of streptococci from the camps in Texas for further study in their New York laboratory. At that time, streptococci had not been classified and were widely



Streptococcus Image courtesy of the Centers for Disease Control and Prevention

believed to be the causative agent of secondary infections, such as pneumonia, puerperal fever, rheumatic fever, and wound infections, which typically followed measles and influenza. Avery and Dochez had been enlisted precisely because of their success in classifying four types of pneumococci, 11 as well as for their clinical understanding of the disease. The researchers sought to determine whether streptococci, like pneumococci and some other bacteria, were comprised of only one or several distinct types.

Shortly before Lancefield joined their laboratory, Dochez and Avery described their frustration with typing their samples from Texas at an early June 1918 Rockefeller conference on hemolytic streptococci. They indicated that they still did not know whether they were dealing with

distinct strains, citing problems with both agglutination and mouse protection. Dochez explained to those in attendance that, "[u]p to now...we have been unable to obtain immune serum which affords any considerable degree of protection for white mice against experimental infection. We are still working along this line and it is possible that the proper combination of immune serum and test animal may be obtained." 12

Lancefield assisted Avery and Dochez in the laboratory with their typing problem. Within one year, the lab had classified 70 percent of the 125 samples they had collected in Texas into four distinct serological types of streptococcus. Lancefield's role in this process was, no doubt, significant. Avery and Dochez cited her as a coauthor in the resulting article, "Studies on the Biology of Streptococcus: I. Antigenic Relationships Between Strains of *Streptococcus hemolyticus*." ¹³



Rebecca and Donald Lancefield, c. 1928

Image courtesy of Rockefeller Archive Center

A slight diversion

Shortly after their results were published, funding for the Army-supported streptococcal project ceased with the war's end, and Dochez and Avery gladly returned to their pneumococcal research. Dochez accepted a position at Johns Hopkins University, and Lancefield, no longer funded at RIMR, accompanied her husband and the Columbia zoology group to their annual summer trip to the Marine Biological Laboratory at Woods Hole, Massachusetts.14 While there, Lancefield met Morgan and was hired to work as a technician in his lab at Columbia University.¹⁵ She worked there for two years on a Drosophila genetics study under Charles W. Metz. Taking advantage of the access her employment at Columbia provided her, she took Morgan's genetic course as well as the pioneering cytology course taught by notable cell biologist Edmund B. Wilson.¹⁶

When, in 1921, her husband, Donald, was offered the opportunity to teach zoology at the University of Oregon, both Lancefields made the move. For Donald, it was a homecoming to a state that his mother had entered aboard a covered wagon at the age of ten. Rebecca was also able to secure an appointment teaching bacteriology. The homecoming was short-lived, though, for, at the end of the school year, Donald accepted an offer to join Morgan's Department of Zoology at Columbia University. The Lancefields returned to New York where Rebecca seized the opportunity to begin her doctoral training in bacteriology under Zinsser at Columbia.¹⁷

Return to streptococcus

Lancefield returned to working on streptococcus, not only at Columbia but also at RIMR. Zinsser was not fond of women in the laboratory and was quick to recommend that Rebecca find laboratory space at RIMR with Homer Swift (AAI '20), who was beginning a new study of rheumatic fever. Lancefield obtained a position under Swift, an arrangement that she later recalled required her to



Hans Zinsser, ca. 1919

Image courtesy of the Center for Biological Sciences Archives, UMBC

Continued next page

Dochez established a biological classification of pneumococci into specific types in 1913, and, as part of an ongoing study of the immunological classification of pneumococci, he worked with Avery through 1917 in identifying the four distinct types by identifying the specific soluble substance that confers type specificity upon the pneumococci.

¹² McCarty, "Rebecca Craighill Lancefield," 229.

A. R. Dochez, O. T. Avery, and R. C. Lancefield, "Studies on the Biology of Streptococcus: I. Antigenic Relationships Between Strains of Streptococcus hemolyticus," Journal of Experimental Medicine 30, no. 3 (1919): 179–213; McCarty, "Rebecca Craighill Lancefield," 228–30.

¹⁴ O'Hern, "Rebecca Craighill Lancefield, Pioneer Microbiologist," 806.

¹⁵ Chase, "Rebecca C. Lancefield."

¹⁶ Chase, "Rebecca C. Lancefield"; O'Hern, "Rebecca Craighill Lancefield, Pioneer Microbiologist," 806.

¹⁷ O'Hern, "Rebecca Craighill Lancefield, Pioneer Microbiologist," 806.

¹⁸ Ibid.

AAI LOOKS BACK

carry "my racks of test tubes back and forth between the two labs" during these years.¹⁹

At the time, the causative agent of rheumatic fever was unknown, and Swift and Lancefield's first study attempted to isolate the "specific soluble substance"—polysaccharides, such as those being identified on pneumococcus, or other antigens-species specific for streptococci.20 When this study proved inconclusive, Swift next suspected that the α -hemolytic class of streptococcus (also called "green" or viridans streptococci) was the causative agent.21 Lancefield's doctoral research consisted of testing this hypothesis. After two years of painstaking laboratory work, she had proved conclusively that the α-hemolytic streptococci were not responsible for rheumatic fever, and she had earned her Ph.D.22

After completing her doctorate in bacteriology in 1925, Lancefield returned to her research on hemolytic

streptococci at RIMR by returning to a more basic approach to understanding which classes of streptococci caused diseases in humans. Although Dochez, Avery, and she had identified four distinct serological types in 1919, there had been little research on understanding the determining chemical and biological properties of the antigens on the surface of the bacteria that were responsible for the virulence and pathogenesis of many of the now-known streptococcal infections, such as strep throat, scarlet fever, rheumatic fever, and mastitis.²³



²⁰ Chase, "Rebecca C. Lancefield."



Rockefeller Institute for Medical Research, c. 1925

Image courtesy of Rockefeller Archive Center



Pneumococcus

Image courtesy of the Centers for Disease Control and Prevention/Dr. M. S. Mitchell

Developing a classification system

Having been immersed in Avery's methodology, Lancefield adopted many of the typing techniques she had used for typing pneumococci. She began her research by resurrecting the 125 dried streptococcal cultures collected by Dochez and Avery in Texas.24 She soon began to make progress in classifying β-hemolytic streptococci through her laborious and detailed serological grouping and typing. But, the classification system that she was beginning to develop was not her ultimate objective. Instead, it was a means to her goal of identifying the antigens and determining their role in the pathogenic capability of the bacteria.25

In a series of articles in 1923, Avery and Michael Heidelberger (AAI '35, president 1946–47, 1948–49) demonstrated that type-specific antigens in pneumococcus were composed of polysaccharides. Their conclusions were verified

subsequently by other researchers, who also identified similar capsular polysaccharides on pathogenic bacteria determining type specificity. In the mid-1930s, Lancefield isolated two soluble surface antigens from streptococci. The first was type-specific for the various strains of the 1918 epidemic, and the second was species-specific, present in all of the strains taken from infected humans. Lancefield, working just down the hall from Avery, expected to find that the type-specific antigens of streptococci were also composed of complex carbohydrates.

In further experimentation, she was surprised to discover that the type-specific antigen was a protein. She identified the protein and later called it the M-protein, in reference to the growth of a matt colony when the bacteria sample is exposed to the antigen on an agar medium. She further concluded that this protein was responsible for the virulence factor of streptococci.

The species-specific antigen, however, was comprised of carbohydrates, which she called the C-carbohydrate.

 $^{^{21}\,}$ Termed "green" because they cause oxidization of iron in hemoglobin molecules on blood agar plates.

Rebecca C. Lancefield, "The Immunological Relationships of Streptococcus viridans and Certain of Its Chemical Fractions: I. Serological Reactions Obtained with Antibacterial Sera," Journal of Experimental Medicine 42, no. 3 (1925): 377–95; "The Immunological Relationships of Streptococcus viridans and Certain of Its Chemical Fractions: II. Serological Reactions Obtained with Antinucleoprotein Sera," Journal of Experimental Medicine 42, no. 3 (1925): 397–412.

²³ McCarty, "Rebecca Craighill Lancefield," 231.

²⁴ Chase, "Rebecca C. Lancefield."

²⁵ McCarty, "Rebecca Craighill Lancefield," 231–32.

After receiving and testing streptococcal strains from human and animal subjects across the country, she soon realized that the antigen she believed to be species-specific was actually group-specific. This differentiation in group provided the basis for her classification system and the study of streptococcal diseases. Lancefield did not publish her results as the M-protein and C-carbohydrate discoveries were made. She did, however, author a series of five articles in 1928 reporting these discoveries.26



Streptococcus pneumonia

Image courtesy of the Centers for Disease Control and Prevention/ Dr. Richard Facklam; Photo: Janice Haney Carr

She soon began to differentiate and classify her samples, separating them into groups and specific serotypes within each group based on variations in the M-protein and C-carbohydrate. Initially, she designated group A for highly virulent streptococcal infections in humans and group B largely for bovine streptococcal infections.²⁷ By 1940, Lancefield and other researchers were refining the classification system to the extent that Lancefield had defined, or been consulted about, groups A through H and K (later dropped), L, and M.²⁸

Research after classification

Through her careful studies of group A streptococci, she classified over 50 types and revealed that the M-protein played a central role in streptococcal infections by inhibiting the phagocytosis of white blood cells. She also discovered that a single serotype could cause a variety of streptococcal diseases and that the M-protein varied across serotypes, a conclusion revealing that immunity from one type of streptococcal infection does not prevent infection by streptococcus of another serotype. This latter discovery explained why streptococcal infections, such

as strep throat and rheumatic fever, are so often recurring. She also identified two new surface proteins on group A streptococci: T-antigen in 1940,²⁹ which she later determined, in 1957, meant that the new antigen did not contribute to virulence, and R-antigen.³⁰

Lancefield later turned
her attention to group B
streptococci—bacteria once
thought to infect only bovine but
soon discovered to be responsible
for neonatal pneumonia and
meningitis. Lancefield found that

streptococci of this group did not contain the M-protein; instead, she found that their virulence was determined by surface polysaccharides. Her research was an important first step in preventing the life-threatening diseases in newborns caused by group B streptococci.³¹

Career at Rockefeller

For nearly six decades, Mrs. L., as she became affectionately known to her colleagues, left her mark on RIMR and on immunology. During the Second World War, she served on the Commission on Streptococcal and Staphylococcal Diseases of the Armed Forces Epidemiological Board, and her willingness to answer queries and type streptococcal samples from around the country, and later from around the world, earned her laboratory at RIMR the nickname, "the Scotland Yard of streptococcal mysteries." After the war, in 1946, she was promoted to an associate member at RIMR and became a full member and professor in 1958.

Lancefield's years at Rockefeller not only allowed her to work under such early luminaries in the field as Avery, Dochez, and Swift, but they also afforded her the

Continued next page

Rebecca Lancefield, "The Antigenic Complex of Streptococcus haemolyticus." I. Demonstration of a Type-Specific Substance in Extracts of Streptococcus haemolyticus," Journal of Experimental Medicine 47 (1928): 91–103; "II. Chemical and Immunological Properties of the Protein Fractions," 469–80; "III. Chemical and Immunological Properties of the Species-Specific Substance," 481–91; "IV. Anaphylaxis with Two Non-Type-Specific Fractions," 843–55; "V. Anaphylaxis with the Type-Specific Substance," 857–75; Rebecca Lancefield and E. W. Todd, "Variants of Hemolytic Streptococci; Their Relation to Type-Specific Substance, Virulence, and Toxin," Journal of Experimental Medicine 48, no. 6 (1928): 751–67; Rebecca Lancefield and E. W. Todd, "Antigenic Differences Between Matt Hemolytic Streptococci and Their Glossy Variants," Journal of Experimental Medicine 48, no. 6 (1928): 769–90.

Rebecca Lancefield, "A Serological Differentiation of Human and Other Groups of Hemolytic Streptococci," *Journal of Experimental Medicine* 57, no. 4 (1933): 571–95; Rebecca Lancefield, "A Serological Differentiation of Specific Types of Bovine Hemolytic Streptococci," *Journal of Experimental Medicine* 59, no. 4 (1934): 441–58; McCarty, "Rebecca Craighill Lancefield," 233–34.

²⁸ O'Hern, "Rebecca Craighill Lancefield, Pioneer Microbiologist," 809.

²⁹ Rebecca Lancefield, "Type-Specific Antigens, M and T, of Matt and Glossy Variants of Group A Hemolytic Streptococci." *Journal of Experimental Medicine* 71, no. 4 (1940): 521–37.

³⁰ Rebecca Lancefield, "Differentiation of Group A Streptococci with a Common R Antigen into Three Serological Types, with Special Reference to the Bactericidal Test," *Journal of Experimental Medicine* 106, no. 4 (1957): 525–44.

³¹ McCarty, "Rebecca Craighill Lancefield," 233.

³² Schwartz, "Mrs. L."

AAI LOOKS BACK

opportunity to collaborate with and influence subsequent generations of immunologists: she was a long-time colleague and collaborator of Maclyn McCarty (AAI '47), who replaced Swift upon his retirement, and she served as a mentor to Emil Gotschlich (AAI '69).33 Both McCarty and Gotschlich were recipients of Lasker Awards.34 In 1965, Lancefield became professor emeritus but continued to work in her old laboratory until she suffered a broken hip in a November 1980 fall. She died on March 3, 1981, at the age of 86.35

Legacy

Toward the end of her career, Lancefield received numerous honors and awards thought by many to be long overdue.36 She was elected to the National Academy of Sciences (1970), which, by that time, had elected only ten women, and was awarded the T. Duckett Jones Memorial Award of the Whitney Foundation (1960), the American Heart Association Achievement Award (1964), the New York Academy of Medicine Medal (1973), and a Doctor of Science (honoris causa; 1973), the highest recognition from Rockefeller.³⁷ Perhaps the most



Rebecca Lancefield accepting the T. Duckett Jones Memorial Award; Macyln McCarty (right), Walter Bauer (left), c. 1960

Image courtesy of the Smithsonian Institution Archive



Rebecca Lancefield in her laboratory

Image courtesy of Rockefeller Archive Center

significant honor bestowed upon her was the decision of both the national and international organizations devoted to the study of streptococcus to adopt the name, "The Lancefield Society," in 1972 and 1977, respectively.³⁸

Lancefield was an internationally renowned research scientist, but she was also a devoted wife and mother. (She and Donald had one daughter, Jane.) Her success in balancing career and family was rare among female immunologists in the first half of the twentieth century, but she seems not to have wanted emphasis to fall on her role as a pioneering woman in science. According to a colleague, she did not relish "honors that recognized her as the 'first woman' to do this or that and preferred those that came without reference to her sex."39

Far more satisfying for her, one imagines, would be Maclyn McCarty's tribute, crediting her as "the scientist most responsible for the wellorganized state of our present knowledge of streptococci."⁴⁰

^{33 &}quot;Emil C. Gotschlich," Faculty, Rockefeller University, http://www.rockefeller.edu/research/faculty/labheads/EmilGotschlich.

³⁴ Emil Gotschlich was awarded the 1978 Albert Lasker Clinical Medical Research Award, and Maclyn McCarty received the 1994 Albert Lasker Award for Special Achievement in Medical Science.

McCarty, "Rebecca Craighill Lancefield," 233.

³⁶ Ibid., 238.

³⁷ Ibid; O'Hern, "Rebecca Craighill Lancefield, Pioneer Microbiologist," 810.

³⁸ Schwartz, "Mrs. L."

³⁹ McCarty, "Rebecca Craighill Lancefield," 240.

⁴⁰ Altman, "Dr. R. C. Lancefield, Bacteriologist, Dies." New York Times.

IMMUNOLOGY 2013[™]

Annual Meeting of The American Association of Immunologists

May 3-7, 2013 | Hawaii Convention Center | Honolulu, Hawaii







AAI PRESIDENT'S PROGRAM

AAI President's Address

FRIDAY, MAY 3, 6:00 PM KÃLAKAUA BALLROOM AB

Gail A. Bishop, University of Iowa; AAI President

The Many Faces of TRAF Molecules in Immune Regulation

Introduction: Jeffrey A. Frelinger, University of Arizona

AAI President's Symposium

SUNDAY, MAY 5, 3:15 PM KÃLAKAUA BALLROOM AB

The TNF Receptor Superfamily in Immune Regulation and Disease

Chair: Gail A. Bishop, University of Iowa; AAI President

Speakers:



Michael Croft, La Jolla Institute for Allergy & Immunology Immunoregulatory activity in the TNF family



Carl F. Ware, Sanford-Burnham Medical Research Institute *Bending LIGHT and cytokines*



Tania H. Watts, University of Toronto, The TNFR family member GITR: striking a chord in anti-viral immunity



Linda C. Burkly, Biogen Idec The TWEAK/Fn14 pathway: a story from bench to bedside

SPECIAL CENTENNIAL SYMPOSIUM

MONDAY, MAY 6, 4:15 PM-6:15 PM KÃLAKAUA BALLROOM AB

A Legacy of Excellence

Chairs:

M. Michele Hogan, AAI Executive Director

Leo Lefrançois, University of Connecticut Health Center AAI Program Committee Chair

Four leaders in the field offer perspectives on defining issues and developments in immunology research.

Speakers:



Philippa Marrack HHMI, National Jewish Health, The basics of immunology: where sh(c)ould we go next?



David BaltimoreCalifornia Institute
of Technology, *Viruses and*immunity: the tension of desire



Roger M. Perlmutter Santa Barbara, CA Building better medicines: immunology research and biopharmaceuticals



Anthony S. Fauci NIAID, NIH, Three decades of HIV/AIDS science and policy: a personal journey

The TNF Receptor Superfamily in Immune Regulation and Disease



Gail A. Bishop AAI President



Specific recognition of antigens is a pivotal component of immunity. It is, therefore, understandable that immunology researchers have placed much emphasis upon studies of lymphocyte antigen receptors. However, many other important families of receptors make critical contributions to immune cell functions, both alone and in cooperation with antigen receptors. My own longstanding interest in B cell-T cell interactions induced me several decades ago to begin to study the CD40 receptor, which, in turn, drew me into a fascination with the large and diverse family to which it belongs, the Tumor Necrosis Factor Receptor (TNFR) superfamily. Various members of this superfamily are expressed on all mammalian cells as well as those of a number of lower organisms, but their functions are especially important to the immune system.

The President's Symposium this year features immunologists who have made, and are continuing to make, important contributions to our understanding of how members of the TNFR superfamily regulate immune responses in normal immunity, pathologic responses in chronic inflammatory and autoimmune diseases, and malignancies. The findings of these scientists run the gamut from basic mechanistic investigations to their application to clinical problems.

Carl Ware is one of the pioneers in the study of members of the TNFR superfamily in immune function and has long served as a role model for me in his research. He has made a large number of important discoveries and is especially well-known for his work on understanding the mechanisms of function of lymphotoxin receptors and their Herpesvirus-encoded counterpart, HVEM. His studies have important implications for the understanding of not only normal immunity and formation of secondary lymphoid structures, but also autoimmune diseases and cancer.

The work of **Tania Watts** has been key in elucidating how TNFR superfamily members serve as co-regulators of the function of T cell antigen receptors. Her studies of 4-1BB and GITR in particular have made pivotal contributions to understanding the roles of these molecules in immune responses, with a recent focus on responses to infection.

Another key contributor to our understanding of how TNFR superfamily molecules regulate T cell functions is **Michael Croft**, who has provided important new insights into the functions of OX40, 4-1BB, and other receptors in regulating inflammatory reactions and immune responses to viruses.

Linda Burkly developed her distinguished career in the biotechnology industry, working on clinical translation of immune interventions involving various TNFR superfamily members. She has been a leader in the development of new therapies that target the TWEAK/Fn14 pathway in various chronic inflammatory conditions, successfully translating basic knowledge to clinical application.

Please plan to join me at the IMMUNOLOGY 2013[™] President's Symposium to hear how understanding the roles of TNFR superfamily receptors enhances our knowledge of the mechanisms of immune responses and how this knowledge can be applied to clinical problems.

AAI DISTINGUISHED LECTURES



SATURDAY, MAY 4, 5:15 PM KÃLAKAUA BALLROOM AB

Ruslan Medzhitov, HHMI Yale School of Medicine

Inflammation in health and disease



SUNDAY, MAY 5, 5:15 PM KÃLAKAUA BALLROOM AB

Jenny P-Y. Ting, University of North Carolina at Chapel Hill

The broad impact of NLRs on immunity and beyond



MONDAY, MAY 6, 3:15 PM KÃLAKAUA BALLROOM AB

Stephen M. Hedrick, University of California, San Diego

The unique habitat of human beings and how this impacts our understanding of persistent infections, epidemics, and the evolution of memory

AAI Excellence in Mentoring Award Presentation

SATURDAY, MAY 4, 5:15 PM, KÃLAKAUA BALLROOM AB

Chair: Gail A. Bishop, University of Iowa; AAI President



Award Recipient:

Suzanne Ostrand-Rosenberg, Ph.D. University of Maryland, Baltimore County

Introduction: **Pratinia Sinha,** University of Maryland, Baltimore County

The AAI Excellence in Mentoring Award recognizes exemplary career contributions

to a future generation of scientists. The award will be presented prior to the start of Saturday's AAI Distinguished Lecture.

AAI Lifetime Achievement Award

SUNDAY, MAY 5, 3:15 PM, KÃLAKAUA BALLROOM AB

Chair: Gail A. Bishop, University of Iowa, AAI President



Award Recipient:

Katherine L. Knight, Ph.D., Loyola University Chicago, Stritch School of Medicine

Introduction: Gail A. Bishop, University of Iowa; AAI President

The AAI Lifetime Achievement Award is the highest honor bestowed by the AAI Council upon an AAI member. This award recognizes a deserving member for a career of scientific achievement and for contributions to AAI and fellow immunologists. The award will be presented prior to the start of the AAI President's Symposium.



On the occasion of the

100th Anniversary of The American Association of Immunologists

Dartmouth Journal Services

extends its good wishes and most sincere congratulations.

Your Association has been at the forefront of the pursuit of scientific understanding and has rendered conspicuous service to the prevention, treatment, and cure of disease to improve human health worldwide. We salute you for your leadership in the cultivation of public understanding of the importance of biomedical research for the good of all mankind.

It is altogether fitting for the occasion of your Centennial to be marked by great fanfare and commendation.

DARTMOUTH JOURNAL SERVICES





The American Association of Immunologists

Gratefully Acknowledges the Generous Sponsorship of



IMMUNOLOGY 2013[™] Gala AAI Centennial Celebration Luau

at the Hilton Hawaiian Village, Great Lawn

MONDAY, MAY 6 • 6:30 PM-9:00 PM

President's Service **Appreciation Reception**

SUNDAY, MAY 5 • 7:00 PM-8:30 PM By invitation only

Meeting Lanyards

Celebrating 100 Years

The American Association of Immunologists

May 3-7, 2013 ■ Honolulu, Hawaii ■ Hawaii Convention Center





The American Association of Immunologists

Gratefully Acknowledges the Generous Sponsorship of



for the

IMMUNOLOGY 2013[™] Opening Night Welcome Reception

FRIDAY, MAY 3 • 7:00 PM-9:00 PM

Chambers-eBioscience Memorial Award

Lustgarten-eBioscience Memorial Award

Meeting Bags

Celebrating

100 Years

The American Association of Immunologists

May 3-7, 2013 ■ Honolulu, Hawaii ■ Hawaii Convention Center



Hawaii Convention Center Rooftop Garden • Friday, May 3, 2013 • 7:00pm-9:00pm

Come directly from the President's Address to view the spectacular setting, visit with colleagues, and enjoy drinks and hors d'oeuvres as you plan your week.

Generously Sponsored by eBioscience, An Affymetrix Company

Open to all IMMUNOLOGY 2013" attendees and ticketed guest!

Meeting badge or ticket required for entrance.





Genes Proteins Cells

Tomorrow's Answers. Today. Gain insights at Booth 1527





[[] [in Follow us, engage with us and challenge us to support your studies.

SATURDAY, MAY 4, 8:00 AM - 11:30 AM

Major Symposium A: Tissue-Resident Lymphocytes

Generously sponsored by Kyowa Hakko Kirin California, Inc.

KÃLAKAUA BALLROOM B

Chairs:

Francis R. Carbone, University of Melbourne

Wendy L. Havran, Scripps Research Institute

Speakers:

Francis R. Carbone, University of Melbourne

Tissue-resident memory T cell involvement in local immune protection

Wendy L. Havran, Scripps Research Institute

Crosstalk between epidermal-resident $\gamma\delta$ T cells and epithelial cells

Adrian C. Hayday, King's College London and London Research Institute of Cancer Research UK

Beneficial autoimmunity: the responses and regulation of intraepithelial T cells

Leo Lefrançois, University of Connecticut Health Center Cooperation between TCRαβ and TCRγδ T cells provides protective intestinal immunity

David Masopust, University of Minnesota Resident memory CD8 T cell function in mucosal tissues

Hilde Cheroutre, La Jolla Institute for Allergy & Immunology CD4 CTL: a major new player in health and disease

Major Symposium B: Antigen Receptor Signaling: Triggering Eruptions on Quiescent Cell Surfaces

KÃLAKAUA BALLROOM A

Chairs:

Susan K. Pierce, NIAID, NIH

Arthur Weiss, HHMI, University of California, San Francisco **Speakers:**

Susan K. Pierce, NIAID, NIH

The initiation of B cell receptor signaling

Facundo Batista, Cancer Research UK London Research Institute Dynamic imaging of lymphocyte activation: from single molecule to living tissue

Louis M. Staudt, NCI, NIH

Pathological B cell receptor signaling in lymphoid malignancies

Arup K. Chakraborty, Massachusetts Institute of Technology *Early events in TCR signaling at the membrane*

Takashi Saito, RIKEN Research Center for Allergy and Immunology, Yokohama, Japan Dynamic regulation and modulation of T cell activation

Arthur Weiss, HHMI, University of California, San Francisco Regulating tyrosine phosphorylation pathways controlled by antigen receptors

SUNDAY, MAY 5, 8:00 AM - 11:30 AM

Major Symposium C: CD4 T Cell Commitment and Plasticity: Fundamental Processes and Translational Applications

KÃLAKAUA BALLROOM B

Chairs:

William E. Paul, NIAID, NIH

Anuradha Ray, University of Pittsburgh School of Medicine

Speakers:

William E. Paul, NIAID, NIH

The CD4 T cell differentiation system

John J. O'Shea, NIAMS, NIH

Transcriptional and epigenetic control of helper cell specification

K. Mark Ansel, University of California, San Francisco *MicroRNA regulation of helper T cell responses*

Shimon Sakaguchi, Immunology Frontier Research Center, Osaka University

Epigenetics and plasticity of regulatory T cells

Megan K. Levings, University of British Columbia CD4 T cell plasticity in health and chronic skin disease

Anuradha Ray, University of Pittsburgh School of Medicine Challenges to Treg commitment influencing disease susceptibility

Major Symposium D: Innate Immune Surveillance of Cellular Stress and Injury

KÃLAKAUA BALLROOM A

Chairs

Kenneth L. Rock, University of Massachusetts Medical School **Julie Magarian Blander,** Mount Sinai School of Medicine

Speakers:

Julie Magarian Blander, Mount Sinai School of Medicine *Introduction*

Kenneth L. Rock, University of Massachusetts Medical School Inflammasome-dependent and independent pathways of sterile inflammation

Guido Kroemer, University of Paris Descartes Immunogenic cell death and its perception by innate immune effectors

Tiffany Horng, Harvard School of Public Health *Mitochondria, stress responses, and inflammation*

Kodi S. Ravichandran, University of Virginia *Metabolic connections during apoptotic cell clearance*

Kevin J. Tracey, Feinstein Institute for Medical Research Neural arcs that control HMGB1, sterile inflammation, and innate immunity

Thirumala-Devi Kanneganti, St. Jude Children's Research Hospital

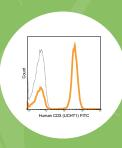
Mediators of inflammatory responses

Why Pay More?


- Same clones
- Outstanding Quality
- Exceptional Value



www.tonbobio.com



Human CD3 (UCHT1) FITC



Supplier 1

Tonbo Biosciences

Supplier 2

Human PBMC stained with FITC Anti-Human CD3, clone UCHT1

We focus on what you need most

Same Clones — we offer established clones you trust and use every day, with an extensive list of publications provided for every product

Outstanding Quality — we manufacture all of our reagents in the USA with the highest quality and precision and validate them for optimal performance

Exceptional Value — our products are priced at 30% to 50% less than your lowest priced supplier

A Better Shopping Experience — our pricing is clearly presented, easy to compare, and comes to you as a part of our unique eCommerce solution that makes searching for and purchasing reagents simple and seamless



Visit us at IMMUNOLOGY 2013™ Booth No. 1302



(855) 848-6626 toll-free (858) 888-7300 phone

(858) 888-7301 fax

(E) twitter.com/tonbobio

facebook.com/TonboBiosciences

inkedin.com/company/tonbo-biosciences

MONDAY, MAY 6, 8:00 AM - 11:30 AM

Major Symposium E: The Battle Within: Viral and Intracellular Bacterial Pathogenesis

KÃLAKAUA BALLROOM B

Chairs:

Bruce D. Walker, Ragon Institute of MGH, MIT, and Harvard **Denise M. Monack,** Stanford University

Speakers:

Denise M. Monack, Stanford University

The tug-of-war between intracellular Salmonella and the macrophage

Mary O'Riordan, University of Michigan Medical School Dealing with stress: mobilization of antimicrobial defenses through engagement of ER stress circuitry

Gregory M. Barton, University of California, Berkeley *Microbes and innate immunity*

Bruce D. Walker, Ragon Institute of MGH, MIT, and Harvard *T cell control of HIV*

Sara Cherry, University of Pennsylvania, Perelman School of Medicine

Using RNAi screening to identify cell-intrinsic innate immune pathways

Herbert W. Virgin, Washington University School of Medicine *The virome in health and disease*

Major Symposium F: Therapy of Human Autoimmune and Inflammatory Diseases: Emerging Concepts

KÃLAKAUA BALLROOM A

Chairs:

Andrew C. Chan, Genentech, Inc.

Anne Davidson, Feinstein Institute for Medical Research

Speakers:

Anne Davidson, Feinstein Institute for Medical Research
The predictive value of SLE animal models: the story of belimumab

Brian L. Kotzin, Amgen, Inc.

Development of new therapeutics for inflammatory diseases

Jeffrey A. Bluestone, University of California, San Francisco Bringing Tregs to the clinic in autoimmunity and transplantation

Tamiko R. Katsumoto, University of California, San Francisco The tyrosine phosphatase CD148 reveals a role for Src family kinases in asthma and pulmonary fibrosis

Judy H. Cho, Yale University

Do patterns of genetic associations predict therapeutic responses across immune-mediated diseases?

Andrew C. Chan, Genentech, Inc.

Personalizing medicine to meet the challenges of drug discovery and development

TUESDAY, MAY 7, 8:30 AM - 11:30 AM

Major Symposium G: Understanding Interactions between the Immune System and Cancer: The Road to Immunotherapy

KÃLAKAUA BALLROOM B

Chairs:

José R. Conejo-Garcia, Wistar Institute

Olivera J. Finn, University of Pittsburgh School of Medicine

Speakers:

José R. Conejo-Garcia, Wistar Institute

Polymorphisms in pattern recognition receptors modulate antitumor immunity and alter malignant progression

David G. DeNardo, Washington University School of Medicine Targeting tumor infiltrating macrophages decreases pancreatic tumorinitiating cells and improves chemotherapeutic response

Randolph J. Noelle, Geisel School of Medicine at Dartmouth and King's College London

Liberating the immune system by interrupting VISTA function

Ronald Levy, Stanford University School of Medicine Monoclonal antibodies for the treatment of cancer: targeting the tumor and the immune system

Crystal L. Mackall, NCI, NIH

Emerging immunotherapies for pediatric cancer

Olivera J. Finn, University of Pittsburgh School of Medicine *Immunosurveillance and immunoprevention of non-viral cancers*

Major Symposium H: TGF-B: Master Regulator of Immunity

KÃLAKAUA BALLROOM A

Chairs:

Ming Li, Memorial Sloan-Kettering Cancer Center Elina Zuniga, University of California, San Diego

Speakers:

Ming Li, Memorial Sloan-Kettering Cancer Center *TGF-β control of immune homeostasis*

Adam Lacy-Hulbert, Massachusetts General Hospital/Harvard Medical School

Regulation of TGF- β activation by DCs in immunity

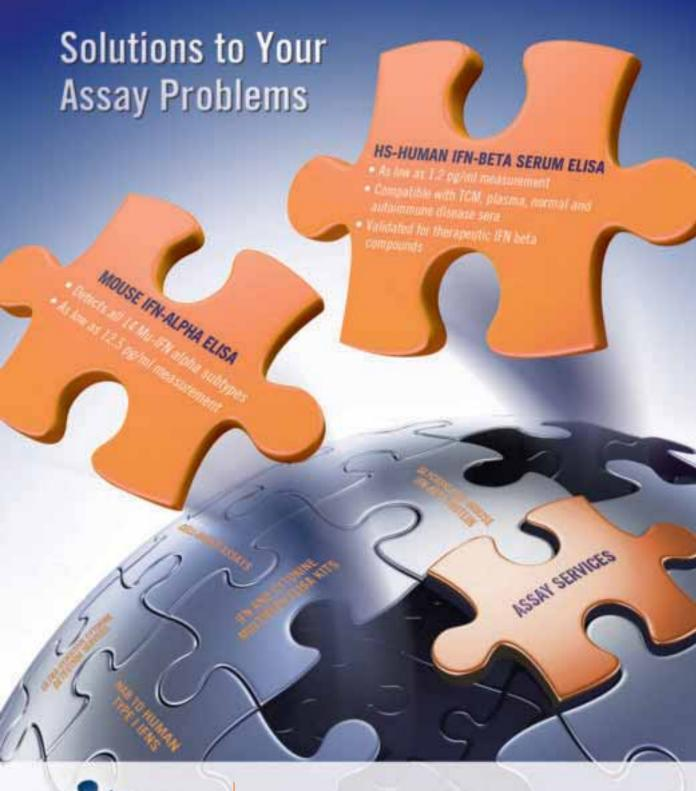
Michael J. Bevan, HHMI, University of Washington Controlling T cell responses against self

Alexander Y. Rudensky, HHMI, Memorial Sloan-Kettering Cancer Center

Regulatory T cells and TGF- β

Paula M. Oliver, University of Pennsylvania Ubiquitin regulation of iTreg differentiation

Elina Zuniga, University of California, San Diego Immune regulation during chronic viral infection





PBL is a recognized leader in developing and providing cytokine reagents and assay solutions including single-analyte ELISAs, cytokine multiplex ELISAs, proteins, antibodies, and assay services, to scientists around the world. Visit our booth #1431 to meet with our scientists, see our latest offerings and learn how we can help you with your research requirements. And while you're there, enter our drawing for a chance to win an iPad mini!

AAI-Steinman Award for Human Immunology Research Presentation and Lecture

SATURDAY, MAY 4, 2:15 PM - 3:15 PM KÃLAKAUA BALLROOM C

Chair:

Gail A. Bishop, University of Iowa; AAI President



Award Recipient: Barton F. Haynes, M.D., Duke University School of Medicine The path to development of an HIV-1 vaccine AAI President Gail A. Bishop will introduce the awardee and present the award immediately

AAI-BD Biosciences Investigator Award Presentation and Lecture

prior to Dr. Haynes's lecture.

Generously sponsored by BD Biosciences, Inc.

SATURDAY, MAY 4, 4:00 PM - 5:00 PM KÃLAKAUA BALLROOM C

Chair:

Gail A. Bishop, University of Iowa; AAI President



Award Recipient: David Artis, Ph.D., University of Pennsylvania, Perelman School of Medicine Regulation of innate and adaptive immunity at barrier surfaces

AAI President Gail A. Bishop and BD Biosciences Vice President of Biological

Sciences Robert Balderas will introduce the awardee and present the award immediately prior to Dr. Artis's lecture.

AAI-Life Technologies Meritorious Career Award Presentation and Distinguished Lecture

Generously sponsored by Life Technologies Corporation

SUNDAY, MAY 5, 5:15 PM - 6:00 PM KÃLAKAUA BALLROOM AB

Chair:

Gail A. Bishop, University of Iowa; AAI President



Award Recipient: Jenny P-Y. Ting, Ph.D., University of North Carolina at Chapel Hill The broad impact of NLRs on immunity and

AAI President Gail A. Bishop and a representative of Life Technologies

Corporation will introduce the awardee and present the award immediately prior to Dr. Ting's lecture.

AAI BUSINESS MEETING AND AWARD PRESENTATIONS

MONDAY, MAY 6, 1:00 PM - 2:30 PM **ROOM 316B**

This session will include the annual report to AAI members on AAI and The Journal of Immunology business affairs and will feature special 2013 AAI award presentations and acknowledgments. Refreshments will be provided.

AAI Distinguished Service Award Recipients



Ohio State University For outstanding service to AAI and the immunology community as member and chair of the AAI Minority Affairs Committee, 2006-2012

Prosper N. Boyaka, Ph.D.



Derry C. Roopenian, Ph.D. Jackson Laboratory For outstanding service to AAI and the immunology community as member and chair of the AAI Committee on Public Affairs,

AAI annually provides travel awards and grants to recognize the promise and bolster the professional development of young investigators, trainees, and under-represented minority scientists and trainees.

2005-2012

- AAI-Life Technologies Trainee Achievement Awards
- Chambers-eBioscience Memorial Award
- Lustgarten-eBioscience Memorial Award
- Pfizer-Showell Travel Award
- AAI Early Career Faculty Travel Grants Sponsored in part by BD Biosciences
- AAI Undergraduate Faculty Travel Grants
- AAI Laboratory Travel Grants Sponsored in part by BD Biosciences
- AAI Minority Scientist Travel Awards Sponsored by FASEB MARC Program under a grant from NIGMS, NIH [FASEB MARC Program: T36-GM08059-301
- AAI Trainee Abstract Awards Sponsored in part by BD Biosciences
- AAI Trainee Poster Awards

For information on all AAI Awards. visit www.aai.org/Awards



IMMUNOLOGY 2013™ OPENING NIGHT WELCOME RECEPTION

Generously sponsored by eBioscience, An Affymetrix Company

FRIDAY, MAY 3, 7:00 PM – 9:00 PM ROOFTOP GARDEN, HAWAII CONVENTION CENTER

The Opening Night Welcome Reception opens the historic AAI Centennial Celebration! Come directly from the President's Address to the stunning Rooftop Garden of the Hawaii Convention Center to reunite with friends, make new acquaintances, enjoy the spectacular beauty of Hawaii, and plan your week.

PRESIDENT'S SERVICE APPRECIATION RECEPTION

Generously sponsored by BioLegend

SUNDAY, MAY 5 7:00 PM - 8:30 PM

At this important event, AAI leadership honors the association's dedicated member volunteers—the committee members, editors, mentors, instructors, and others—who work on the membership's behalf throughout the year by giving generously of their time in support of the AAI mission.

Open to 2012–2013 AAI volunteers, by invitation only.



AAI NEW MEMBER BREAKFAST

SATURDAY, MAY 4, 6:45 AM - 7:30 AM


AAI wishes to welcome new Regular and Trainee members joining AAI for the first time. AAI President Gail Bishop and other AAI leaders look forward to meeting you personally. Please join us for light refreshments and casual conversation. *Event by invitation only*.

IMMUNOLOGY 2013™ GALA AAI CENTENNIAL CELEBRATION LUAU

Generously sponsored by BioLegend

MONDAY, MAY 6, 6:30 PM – 9:00 PM HILTON HAWAIIAN VILLAGE, GREAT LAWN

The IMMUNOLOGY 2013™ Gala will be an enchanting evening honoring the 100th anniversary of AAI. You'll revel in the splendor and soft breezes of the lagoon setting while feasting sumptuously on our Polynesian luau buffet. Your options during the evening can include learning how to make leis, weave palms, and, of course, hula. Festivities will also include the "Escape to Paradise" program, featuring vibrant Hawaiian singers and colorfully costumed dancers whose precision movements portray the proud history of the Hawaiian people. Capping this most memorable evening will be a magnificent display of fireworks across the evening sky. Meeting badge required for entry. Tickets required for guests. Attendees must be 21 years of age or older.



AAI COMMITTEE ON PUBLIC AFFAIRS

SATURDAY, MAY 4, 1:00 PM - 2:30 PM, ROOM 314

The Importance of Communicating Science in an Era of Doubters and Deniers

Chair:

Elizabeth J. Kovacs, Loyola University Chicago; Chair, AAI Committee on Public Affairs

Speakers:



Joe Palca
Science Correspondent, NPR
Will you listen to me if
I pay you \$1,000?



Olivera (Olja) J. Finn University of Pittsburgh School of Medicine Do scientists misunderstand the public? Rules of engagement

As scientists, we conduct research not simply for the thrill of discovery but in the fervent hope that our findings will one day improve human and/or animal health. But our work—and the entire scientific enterprise—depends on the federal funding that flows from taxpayer dollars. And many taxpayers do not understand what we do, while others doubt fundamental scientific theories. We must communicate better what we do, what it means, and why it matters to the public.

In this session, NPR Science Correspondent Joe Palca and Olja Finn, former AAI president, will share their views on, and experiences with, communicating science and discuss the challenges of bringing important scientific information to lay audiences. Attendees will have the opportunity to ask questions.

AAI Clinical Immunology Committee Symposium

Immunotherapy: Past, Present, and Future

SATURDAY, MAY 4, 3:15 PM - 5:15 PM, ROOM 315

Chairs:

Robert L. Modlin, UCLA

Anna Karolina Palucka, Baylor Institute for Immunology Research and Mount Sinai School of Medicine

Speakers:

Robert L. Modlin, UCLA, *The history of adjuvants*Anna Karolina Palucka, Baylor Institute for Immunology
Research and Mount Sinai School of Medicine
Reprogramming the immune system via dendritic cells

Lawrence Steinman, Stanford University

Antigen-specific therapy for autoimmune disease: experience in humans

Marsha Wills-Karp, Johns Hopkins Bloomberg School of Public Health

Use of biologics in the treatment of asthma

Thomas A. Waldmann, NCI, NIH

The roles of IL-2 and IL-15 in the life and death of lymphocytes: implications for immunotherapy

A major goal of immunology research is to develop new strategies to prevent and treat disease. This session will focus on advances in immunotherapy with relevance to infectious, autoimmune, neoplastic, and allergic disease.

AAI Education Committee Symposium

Careers in Biotech: Panel Discussion and Networking

SATURDAY, MAY 4, 6:30 PM - 8:00 PM, ROOM 323

Chair:

Steven M. Varga, University of Iowa

Panelists:

Kerry A. Casey, Scientist I, MedImmune **Michael P. Crowley,** Director, Business Development, Genentech, Inc.

Jonathan A. Deane, Research Investigator II, Genomics Institute of the Novartis Research Foundation

Joanne L. Viney, Vice President, Immunology Research, Biogen Idec

Many opportunities exist in industry for a scientist with advanced degrees. There are positions in laboratory research, program management, business development, regulatory affairs and clinical trials oversight, medical liaison, and more. This panel features scientists employed in a variety of positions in industry sharing their career paths and highlighting the skills required to succeed in these careers. Following the panel discussion, enjoy casual conversation with the panelists and other industry connections at a networking reception.

AAI Education Committee & AAI Committee on the Status of Women

Careers in Science Roundtable

SUNDAY, MAY 5, 1:00 PM - 2:00 PM, ROOM 323

Chair:

Scheherazade Sadegh-Nasseri, Johns Hopkins University School of Medicine; Chair, AAI Committee on the Status of Women

Registration Fee: \$20 (Lunch included)

At this always-popular session, you'll have the opportunity to meet with scientists at your own career stage and with more experienced scientists to explore specific career issues important to men and women in science today. Learn what others are thinking and gain insights into issues you are confronting in your own situation. Choose from topics related to the environment in which you work (academic research, biotech industry, governmental agencies), the transitions between specific career stages, or issues in balancing career and family in any career path. Don't miss this great networking opportunity!

Discussion topics and table leaders:

- Research Careers in Academia
 - Graduate Student to Postdoc: finding a postdoc, interviewing Table Leaders: Michele M. Kosiewicz, University of Louisville; Michelle A. Parent, University of Delaware
 - Postdoc to PI: finding a position, interviewing, negotiating, lab start-up
 - *Table Leaders:* Carolina B. Lopez, University of Pennsylvania School of Veterinary Medicine; Shabaana A. Khader, Children's Hospital of Pittsburgh, UPMC
 - New PI: attracting students and postdocs, preparing for tenure Table Leader: Nilabh Shastri, University of California, Berkeley
 - So I Won't Get Tenure: now what?

 Table Leader: Virginia Shapiro, Mayo Clinic
 - Undergraduate Institutions: finding the balance in teaching, doing research
 - Table Leaders: James E. Riggs, Rider University; Devavani Chatterjea, Macalaster College
- Mentoring Effectively
 - Table Leaders: Janice S. Blum, Indiana University School of Medicine; Dorina Avram, Albany Medical College
- Networking Skills
 - Table Leader: Donna L. Farber, Columbia University Medical Center
- Career and Family: time management, family leave, professional couples
 - Table Leaders: Scheherazade Sadegh-Nasseri, Johns Hopkins University School of Medicine; Susan Kovats, Oklahoma Medical Research Foundation
- Careers in Biotech and Industry: moving from academia to industry and vice versa
 - Table Leader: Mary E. Keir, Genentech
- Careers at Governmental Agencies (FDA/NIH/USDA/CDC)
 Table Leaders: Carol H. Pontzer, NCCAM, NIH; A. Andrew Hurwitz, NCI, NIH
- Non-research Careers: focus for 2013, science writing
 Table Leaders: Jamie D. K. Wilson, Nature Immunology; Kaylene J.
 Kenyon, The Journal of Immunology
- The Physician Scientist: balancing clinical and research duties
 Table Leader: Marcus R. Clark, University of Chicago

AAI Membership Committee

New Member Breakfast

SATURDAY, MAY 4, 6:45 AM - 7:25 AM

AAI wishes to welcome new Regular and Trainee members joining AAI for the first time. AAI President Gail Bishop and other AAI leaders look forward to meeting you personally. Please join us with your invitation in-hand for light refreshments and casual conversation. *Event by invitation only.*

AAI Minority Affairs Committee

Careers and Networking Roundtable

SATURDAY, MAY 4, 1:00 PM - 2:30 PM, ROOM 323 C

Chair:

Adriana T. Larregina, University of Pittsburgh; Chair, AAI Minority Affairs Committee

Registration Fee: \$20 (Lunch included)

Don't miss this opportunity to meet one-on-one with accomplished, senior minority immunologists to hear how they have handled the career challenges you now face. Learn what they believe will work for you today.

Discussion topics and table leaders:

- Grad Student: finding a mentor; taking aim at postdoc training
 Table Leaders: Gregory B. Carey, University of Maryland, Baltimore;
 Santiago Partida-Sanchez, Nationwide Children's Hospital
- Postdoc: finding a mentor; taking aim at a faculty position
 Table Leaders: José Conejo-Garcia, Wistar Institute; José A. Guevara-Patino, Loyola University Chicago; Margaret S. Bynoe, Cornell University
- Junior Faculty: preparing for promotion and tenure
 Table Leaders: Adriana T. Larregina, University of Pittsburgh; Esteban
 Celis, Moffitt Cancer Center, University of South Florida
- Academia or Industry: how to decide (or switch sides)
 Table Leader: Jonathan A. Deane, Genomics Institute of the Novartis Research Foundation
- Government Agency Careers: CDC, FDA, NIH Table Leader: Cherie L. Butts, Biogen Idec
- Non-research Careers: science journalism, non-profits, patent law, biomedical entrepreneurship
 Table Leader: John Emrich, AAI

AAI Minority Affairs Committee Guest Lecture

MONDAY, MAY 6, 2:00 PM - 3:00 PM, ROOM 318 B

Generously supported through a grant to the Federation of American Societies for Experimental Biology (FASEB) from the National Institute of General Medical Sciences, NIH [FASEB MARC Program: T36-GM08059-30]

Chair:

Adriana T. Larregina, University of Pittsburgh; Chair, AAI Minority Affairs Committee

Speaker:

Esteban Celis, Moffitt Cancer Center, University of South Florida The long road to effective peptide vaccines for cancer: learning from infectious diseases and autoimmunity

AAI Publications Committee Symposium

Editor's Choice: The JI 2012

SATURDAY, MAY 4, 1:00 PM - 3:00 PM, ROOM 317

Chair:

Jeremy M. Boss, Emory University; Editor-in-Chief, The Journal of Immunology

Speakers:

Mark H. Kaplan, Indiana University School of Medicine Transcriptional regulation in Th9 cells

Jane H. Buckner, Benaroya Research Institute at Virginia Mason Genetic variants associated with autoimmunity result in altered B cell homeostasis and function

Hirohito Kita, Mayo Clinic Rochester Innate type 2 lymphoid cells in immunity and allergic airway inflammation

Emily Corse, MD Anderson Cancer Center Expression of Helios in peripherally induced Foxp3+ regulatory T cells

This symposium will feature speakers whose work, published in *The Journal* of Immunology in 2012, was selected by the editors as outstanding reports of general interest to the immunology community. The authors will give a brief overview of the published results and then bring the audience up to date on research carried out on these topics since the articles appeared.

AAI Veterinary Immunology Committee & American Association of Veterinary Immunologists (AAVI) Joint Symposium

Natural Animal Models of Human Disease

MONDAY, MAY 6, 1:00 PM - 3:00 PM, ROOM 317

Chairs:

Simon M. Barratt-Boyes, University of Pittsburgh; Chair, AAI Veterinary Immunology Committee

Susan D. Eicher, Livestock Behavior Research Unit, ARS, USDA

Wendy C. Brown, Washington State University College of Veterinary Medicine

Dysregulated T cell responses induced by a persistent bacterial pathogen of cattle

Guido Silvestri, Yerkes National Primate Research Center, Emory University School of Medicine

Understanding AIDS by studying natural SIV infections

Daniel R. Perez, University of Maryland, College Park Of men, pigs, birds, and...flu

Carol Reinero, University of Missouri College of Veterinary

Traditional rodent models often do not recapitulate human disease, and

What spontaneous and experimental feline asthma can teach us about human asthma

performing research directly in humans presents its own set of practical limitations and ethical concerns. Research in nonhuman primates and domestic animal species fills this void and has provided major advances in our understanding of diseases of both humans and animals. This symposium will illustrate the value of a range of natural animal models of human infectious and immunologic diseases.

National Institute of Allergy and Infectious Diseases (NIAID) Symposium

Current Progress: Development and Maintenance of Long-Lived Plasma Cells

SUNDAY, MAY 5, 1:00 PM - 3:00 PM, ROOM 316 A

Chairs:

Stacy E. Ferguson, NIAID, NIH

Michael G. McHeyzer-Williams, Scripps Research Institute Speakers:

Christopher C. Goodnow, Australia National University *IgD, anergy, and the germinal center versus plasma cell decision*

Michael G. McHeyzer-Williams, Scripps Research Institute *Programming effective plasma cell responses*

David M. Allman, University of Pennsylvania Role of short-lived bone marrow plasma cells in long-lived immunity

Jan Erikson, Wistar Institute

Plasma cell induction following respiratory tract infection

Discussion with all participants, Discussion of gaps in understanding plasma cell biology

National Institute of Environmental Health Sciences (NIEHS) Symposium

Impact of Environmental Exposures on Immune Function

SATURDAY, MAY 4, 1:00 PM - 3:00 PM, ROOM 316 B

Chairs:

Michael C. Humble, NIEHS, NIH

Prakash Nagarkatti, University of South Carolina at Columbia *Speakers:*

Scott W. Burchiel, University of New Mexico Health Sciences Center

Immunosuppression associated with the combined exposure to polycyclic aromatic hydrocarbons (PAHs) and arsenite

Nancy I. Kerkvliet, Oregon State University

TCDD: an environmental toxicant reveals novel pathways of immune regulation

Mitzi Nagarkatti, University of South Carolina at Columbia The role of microRNA and epigenetic regulation of T cell dysfunction following prenatal exposure to DES

Stephen B. Pruett, Mississippi State University

Mechanisms of immunotoxicity of sodium methyldithiocarbamate: unexpected observations on the role of oxidative stress in inflammation and innate immunity

National Institute on Aging (NIA) Symposium

Aging, Cancer, and Immunosenescence

MONDAY, MAY 6, 9:45 AM - 11:45 AM, ROOM 316 B

Chairs:

Rebecca A. Fuldner, NIA, NIH Graham Pawelec, University of Tübingen Speakers:

Graham Pawelec, University of Tübingen *Is there an "Immune Risk Profile" in cancer and aging?*

Judith Campisi, Buck Institute for Research on Aging Inflammation caused by senescent cells: a link between age-related cancer and degeneration?

Tyler J. Curiel, University of Texas Health Science Center, San Antonio

Tailoring age-optimized cancer immunotherapy: early insights

Marcel R. M. van den Brink, Memorial Sloan-Kettering Cancer Center and Weill Medical College of Cornell University Strategies to reverse thymic involution

GUEST SOCIETY SYMPOSIA

American Association of Veterinary Immunologists (AAVI) & AAI Veterinary Immunology Committee Joint Symposium

Natural Animal Models of Human Disease

MONDAY, MAY 6, 1:00 PM - 3:00 PM, ROOM 317

Chairs:

Simon M. Barratt-Boyes, University of Pittsburgh; Chair, AAI Veterinary Immunology Committee

Susan D. Eicher, Livestock Behavior Research Unit, ARS, USDA *Speakers:*

Wendy C. Brown, Washington State University College of Veterinary Medicine

Dysregulated T cell responses induced by a persistent bacterial pathogen of cattle

Guido Silvestri, Yerkes National Primate Research Center, Emory University School of Medicine

Understanding AIDS by studying natural SIV infections

Daniel R. Perez, University of Maryland, College Park Of men, pigs, birds, and...flu

Carol Reinero, University of Missouri College of Veterinary Medicine

What spontaneous and experimental feline asthma can teach us about human asthma

American Society of Transplantation (AST) Symposium

Achieving and Detecting Tolerance in Transplant Patients

SUNDAY, MAY 5, 1:00 PM - 3:00 PM, ROOM 317 AB

Chairs:

Jonathan S. Maltzman, University of Pennsylvania Maria-Luisa Alegre, University of Chicago Speakers:

Bruce R. Blazar, University of Minnesota Regulatory T cell therapy in clinical bone marrow transplantation

Sandy Feng, University of California, San Francisco Withdrawal of immunosuppression from the operationally tolerant patient

Joseph R. Leventhal, Northwestern University Inducing tolerance in mismatched kidney transplant recipients

Kenneth A. Newell, Emory University School of Medicine *Identifying tolerance signatures in kidney transplant recipients*

Australasian Society for Immunology (ASI) Symposium

Lymphocyte Differentiation following Immunization

SUNDAY, MAY 5, 1:00 PM - 3:00 PM, ROOM 316 B

Chairs:

Meredith O'Keefe, Burnet Institute John Stambas, Deakin University Speakers:

Scott N. Mueller, University of Melbourne

Dynamic intravital imaging of tissue-resident memory T cells during immunosurveillance and recall responses

Kim L. Good-Jacobson, Walter & Eliza Hall Institute c-Myb is required for plasma cell migration to the bone marrow during an immune response

Jonathan M. Coquet, Flanders Institute, Ghent The CD27 and CD70 costimulatory pathway inhibits effector function of Th17 cells and attenuates associated autoimmunity

Susan Johnson, University of Geneva

Functionally "exhausted" CD8+ T cell populations help resolve chronic viral infection

Stephanie Gras, Monash University Structural basis of viral escape in influenza

Canadian Society for Immunology (CSI) Symposium

Cytokine Regulation of Immunity

SUNDAY, MAY 5, 9:45 AM - 11:45 AM, ROOM 316 B

Chairs:

Ninan Abraham, University of British Columbia Nathalie Labrecque, Université de Montréal

Speakers:

Ninan Abraham, University of British Columbia *Immune regulation by the IL-7-related cytokines*

Valérie Abadie, Sainte-Justine Hospital Research Centre Impact of IL-15 dysregulation on celiac disease pathogenesis

Georgia Perona-Wright, University of British Columbia Cytokine versus receptor in the control of cytokine signaling

Christopher J. Paige, Ontario Cancer Institute *IL-12 conducts an anti-cancer quartet*

Nathalie Labrecque, Université de Montréal *Circadian regulation of cytokine production by T cells*

Chinese Society of Immunology (ChSI) Symposium

Molecular Regulation of Innate Response and Inflammation

SATURDAY, MAY 4, 3:15 PM - 5:15 PM, ROOM 316 A

Chairs:

Xuetao Cao, Chinese Academy of Medical Sciences, Beijing **Olivera J. Finn,** University of Pittsburgh School of Medicine *Speakers:*

Xuetao Cao, Chinese Academy of Medical Sciences, Beijing *Regulation of innate signaling in immunity and inflammation*

Zhengfan Jiang, Peking University Regulation of virus-induced innate immunity

Youcun Qian, Institutue of Health Sciences, Chinese Academy of Sciences, and Shanghai Jiaotong University School of Medicine *IL-17 family cytokines and inflammation*

Wenwei Tu, University of Hong Kong Gammadelta T cells: unpolished sword in human antiviral immunity

Jiyan Zhang, Chinese Academy of Military Medical Sciences *RACK1 in cytokine production and inflammation*

German Society for Immunology (DGfl) Symposium

Innate Lymphocytes in Health and Disease

SUNDAY, MAY 5, 3:15 PM - 5:15 PM, ROOM 316 A

Chairs:

Hans-Martin Jäck, University of Erlangen Andreas Radbruch, Rheumatism Research Center (DRFZ), Berlin Speakers:

Andreas Diefenbach, University of Freiburg Transcriptional control of innate lymphocyte fate decision

Barbara Rehermann, NIDDK, NIH Natural killer cells in hepatitis C virus infection

Immo Prinz, Medical University Hannover Immune regulation by interleukin-17-producing $\gamma\delta$ T cells

Dieter Kabelitz, University of Kiel *Plasticity of human Vγ9Vδ2 T cells*

International Cytokine and Interferon Society (ICIS) Symposium

Interferons and Innate Immunity

TUESDAY, MAY 7, 9:45 AM - 11:45 AM, ROOM 316 B

Chairs:

Eleanor N. Fish, University Health Network and University of Toronto

Bryan R. G. Williams, Monash Institute of Medical Research *Speakers:*

Eleanor N. Fish, University Health Network and University of Toronto

Type I IFNs: master regulators of the immune response to virus infection

Meredith O'Keeffe, Burnet Institute

The role of IFN- λ in dendritic cell activation

Iain L. Campbell, University of Sydney

Type I IFN signaling in the host response to virus infection

Hilario Ramos, University of Washington

The convergence of IL-1 and type I IFN signaling in antiviral immunity

Bryan R. G. Williams, Monash Institute of Medical Research Regulation of IFN and cytokine signaling and action of PLZF

Dane Parker, Columbia University Medical Center *Type I IFNs and* Staphylococcus aureus

Laurel L. Lenz, National Jewish Health and University of Colorado Denver

Regulation of myeloid cell responsiveness to IFN- γ by type I IFNs

Japanese Society for Immunology (JSI) Symposium

Molecular Basis of Chronic Inflammation

SUNDAY, MAY 5, 3:15 - 5:15 PM, ROOM 313 B

Chairs:

Takashi Saito, RIKEN Center for Allergy and Immunology Toshinori Nakayama, Chiba University

Speakers:

Kensuke Miyake, University of Tokyo

TLR logistics by Unc93B1 as a mechanism regulating autoimmunity

Akira Shibuya, University of Tsukuba

Inhibitory immunoreceptors in inflammatory diseases

Kiyoshi Takeda, Osaka University

Regulation of gut homeostasis by innate immunity

Toshinori Nakayama, Chiba University

Generation and maintenance of pathogenic memory CD4 T cells

Korean Association of Immunologists (KAI) Symposium

Regulatory Mechanism of Immune Homeostasis

MONDAY, MAY 6, 9:45 AM - 11:45 AM, ROOM 317 AB

Chairs:

Myung-Shik Lee, Samsung Medical Center Eun Sook Hwang, Ewha Womans University

Speakers:

Myung-Shik Lee, Samsung Medical Center Autophagy, inflammation, and metabolism

Eun-Kyeong Jo, Chungnam National University School of Medicine

Autophagy and innate immunity in mycobacterial infection

Chang-Duk Jun, Gwangju Institute of Science and Technology (GIST)

IGSF4/CADM1 regulates both T cell activation and homing

Eun Sook Hwang, Ewha Womans University Crucial roles of Lysine 313 of T-box in T-bet

Sin-Hyeog Im, Gwangju Institute of Science and Technology (GIST)

Role of NFAT1 transcription factor in experimental myasthenia gravis

Mexican Society for Immunology (MSI) Symposium

Development of Novel Adjuvants and Immunomodulators

SUNDAY, MAY 5, 3:15 PM - 5:15 PM, ROOM 314

Chairs:

Constantino López-Macías, National Medical Centre "Siglo XXI," Mexican Social Security Institute

Laura Bonifaz, National Medical Centre "Siglo XXI," Mexican Social Security Institute

Speakers:

Laura Bonifaz, National Medical Centre "Siglo XXI," Mexican Social Security Institute

Skin immunization using the cholera toxin as adjuvant

Gladys Fragoso, National Autonomous University of Mexico The cysticeri-derived peptide GK1 is able to modulate the immune response: considerations of its adjuvant properties for vaccine development

Ignacio Terrazas, National Autonomous University of Mexico Regulation of inflammatory diseases by cestode antigens: multiple receptors and a possible common pathway

Mayra Pérez, National School of Biological Sciences, National Polytechnic Institute (Mexico)

Present and future of immunomodulatory peptides obtained from dialyzable leukocyte extracts

Constantino López-Macías, National Medical Centre "Siglo XXI," Mexican Social Security Institute

Use of Salmonella porins as novel adjuvants for vaccine development

Society for Glycobiology (SFG) Symposium

Glycan Recognition in Regulation of Innate and Adaptive Immunity

SUNDAY, MAY 5, 9:45 AM - 11:45 AM, ROOM 316 A

Chair:

James C. Paulson, Scripps Research Institute **Speakers:**

Dennis R. Burton, Scripps Research Institute How antibodies breach the glycan shield of HIV

Gabriel A. Rabinovich, Institute of Biology and Experimental Medicine (IBYME-CONICET)

Regulatory circuits in autoimmunity and cancer mediated by galectin-glycan interactions

Yvette van Kooyk, Vrije Universiteit Medical Center Amsterdam Glycans for improving skin vaccination strategies

Matthew S. Macauley, Scripps Research Institute Siglec-induced B cell tolerance and therapeutic potential

Jeffrey V. Ravetch, Rockefeller University *The role of glycans in antibody activity*

Society for Immunotherapy of Cancer (SITC) Symposium

Cancer Immunotherapy 2013: Overcoming Barriers to Adaptive Immunity

SATURDAY, MAY 4, 9:45 AM - 11:45 AM, ROOM 316 A

Chairs:

Thomas F. Gajewski, University of Chicago

Francesco M. Marincola, NIH

Speakers:

Robert D. Schreiber, Washington University School of Medicine Cancer immunoediting: antigens, mechanisms, and therapeutic implications

Nicholas P. Restifo, NCI, NIH *T cell adoptive transfer*

Philip D. Greenberg, University of Washington *Creating high avidity T cells for targeting tumors*

Thomas F. Gajewski, University of Chicago Innate and adaptive immune regulation within the tumor microenvironment

Julie R. Brahmer, Johns Hopkins University School of Medicine PD-1/PD-L1 axis

Society for Natural Immunity (SNI) Symposium

Natural Killer Cells: Evolution, Development, Differentiation, Function, and Clinical Use

SATURDAY, MAY 4, 1:00 PM - 3:00 PM, ROOM 316 A

Chairs:

Hans-Gustaf Ljunggren, Karolinska Institute **Sarah Cooley**, University of Minnesota

Speakers:

Peter Parham, Stanford University School of Medicine Diversity of NK cell genotype and phenotype: an evolutionary perspective

Ashley Moffett, University of Cambridge

Natural killer cells and the outcome of human pregnancy

Karl-Johan Malmberg, Karolinska Institute

Human KIR repertoire diversity and its adaptation to viral infection

Sarah Cooley, University of Minnesota *Therapeutic applications of NK cells*

Society of Mucosal Immunology (SMI) Symposium

Innate Immunity at Mucosal Surfaces

Partially supported by Mucosal Immunology Studies Team (MIST)

MONDAY, MAY 6, 1:00 PM - 3:00 PM, ROOM 316 A

Chairs

Ifor Williams, Emory University

Joanne Viney, Biogen Idec

Speakers:

Marco Colonna, Washington University School of Medicine Innate lymphoid cells in mucosal immunology

Hiroshi Ohno, RIKEN Research Center for Allergy and Immunology

Function and differentiation of M cells, a unique subset of intestinal epithelial cells specialized for mucosal antigen uptake

Yasmine Belkaid, NIAID, NIH

Memory responses against commensals

Charles L. Bevins, University of California, Davis Strategies of defensin-mediated innate immunity in the small intestine

The Obesity Society (TOS) Symposium

Immunometabolism: The Role of the Immune System in Obesity and Type 2 Diabetes

SATURDAY, MAY 4, 9:45 AM - 11:45 AM, ROOM 316 B

Chairs:

Barbara S. Nikolajczyk, Boston University School of Medicine **Gerald V. Denis**, Boston University School of Medicine **Speakers:**

Carey N. Lumeng, University of Michigan Adipose tissue macrophage activation in obesity

Alyssa Hasty, Vanderbilt University

Function of resident macrophages in adipose tissue homeostasis

Barbara S. Nikolajczyk, Boston University School of Medicine *Lymphocyte functions in type 2 diabetes*

Gerald V. Denis, Boston University School of Medicine Unresolved, chronic inflammation as a critical link between insulin-resistant obesity and the obesity-associated cancers

Bonnie B. Blomberg, University of Miami Miller School of Medicine

Biomarkers for human B cell responsiveness to influenza vaccine in elderly and type 2 diabetics

Through workshops, roundtables, and one-on-one counseling, IMMUNOLOGY 2013™ provides critical career development programs. Career sessions and services this year include:

- Careers in Biotech: Panel Discussion and Networking
- Careers in Science Networking Roundtables (2)
- How to Convert Your CV into a Resumé (followed by one-on-one counseling)
- Interviewing for a Job
- Secrets for a Successful Postdoctoral Fellowship
- Online and on-site Jobs Board free to meeting registrants and exhibitors

Careers in Biotech: Panel Discussion and Networking

SATURDAY, MAY 4, 6:30 PM - 8:00 PM, ROOM 323

Chair:

Steven M. Varga, University of Iowa

Panelists:

Kerry A. Casey, Scientist I, MedImmune Michael P. Crowley, Director, Business Development,

Genentech, Inc.

Jonathan A. Deane, Research Investigator II, Genomics Institute of the Novartis Research Foundation

Joanne L. Viney, Vice President, Immunology Research, Biogen Idec

Many opportunities exist in industry for a scientist with advanced degrees. There are positions in laboratory research, program management, business development, regulatory affairs and clinical trials oversight, medical liaison, and more. This panel features scientists employed in a variety of positions in industry sharing their career paths and highlighting the skills required to succeed in these careers. Following the panel discussion, enjoy casual conversation with the panelists and other industry connections at a networking reception.

Networking Roundtables

Careers and Networking Roundtable

Sponsored by the AAI Minority Affairs Committee

SATURDAY, MAY 4, 1:00 PM - 2:30 PM, ROOM 323 C

Chair:

Adriana T. Larregina, University of Pittsburgh; Chair, AAI Minority Affairs Committee

Registration Fee: \$20 (Lunch included)

Don't miss this opportunity to meet one-on-one with accomplished, senior minority immunologists to hear how they have handled the career challenges you now face. Learn what they believe will work for you today.

Discussion topics:

- Grad Student: finding a mentor; taking aim at postdoc training
- Postdoc: finding a mentor; taking aim at a faculty position
- Junior Faculty: preparing for promotion and tenure
- Academia or Industry: how to decide (or switch sides)
- Government Agency Careers: CDC, FDA, NIH
- Non-research Careers: science journalism, non-profits, patent law, biomedical entrepreneurship

Table leaders: see AAI Committee-sponsored Sessions

Careers in Science Roundtable

Sponsored by the AAI Education Committee & AAI Committee on the Status of Women

SUNDAY, MAY 5, 1:00 PM - 2:00 PM, ROOM 323

Chair

Scheherazade Sadegh-Nasseri, Johns Hopkins University School of Medicine; Chair, AAI Committee on the Status of Women

Registration Fee: \$20 (Lunch included)

At this always-popular session, you'll have the opportunity to meet with scientists at your own career stage and with more experienced scientists to explore specific career issues important to men and women in science today. Learn what others are thinking and gain insights into issues you are confronting in your own situation. Choose from topics related to the environment in which you work (academic research, biotech industry, governmental agencies), the transitions between specific career stages, or issues in balancing career and family in any career path. Don't miss this great networking opportunity!

Discussion topics:

- Research Careers in Academia
 - Graduate Student to Postdoc: finding a postdoc, interviewing
 - Postdoc to PI: finding a position, interviewing, negotiating, lab start-up
 - New PI: attracting students and postdocs, preparing for tenure
 - So I Won't Get Tenure: now what?
 - Undergraduate Institutions: finding the balance in teaching, doing research
- Mentoring Effectively
- Networking Skills
- Career and Family: time management, family leave, professional couples
- Careers in Biotech and Industry: moving from academia to industry and vice versa;
- Careers at Governmental Agencies (FDA/NIH/USDA/CDC)
- Non-research Careers: focus for 2013, science writing
- The Physician Scientist: balancing clinical and research duties

Table leaders: see AAI Committee-sponsored Sessions

How to Convert Your CV into a Resumé

SATURDAY, MAY 4, 10:30 AM - 11:30 AM, ROOM 318 AB

Speaker:

Derek Haseltine, Director, Career Services, George Washington University

For anyone seeking a job outside of academe, how you present yourself on paper is critical. A well-prepared resumé can make all the difference in securing that interview. The focus of this session will be on the important elements of a resumé, the differences between a resumé and the standard academic curriculum vitae, and the information needed to make a good impression. In this special career development session, attendees will be instructed in how to transform their CVs into professional resumés. Small breakout sessions for individual consulting will follow from 1 PM to 3 PM. Bring your CV!

Interviewing for a Job

SUNDAY, MAY 5, 8:00 AM - 9:00 AM, ROOM 318 AB

Speaker:

Derek Haseltine, Director, Career Services, George Washington University

This session will be focused on tips and techniques to help you successfully navigate the interview process. Emphasis will be on how you can present yourself in the best possible light. You will also learn how to respond to unexpected questions. This session is open to anyone but is especially intended for student and postdoctoral attendees.

Secrets for a Successful Postdoctoral Fellowship

SUNDAY, MAY 5, 10:00 AM - 11:30 AM, ROOM 318 AB

Speaker:

Bill Lindstaedt, Director, Office of Career and Professional Development, University of California, San Francisco

A postdoctoral fellowship is the time to develop research skills you will need to succeed as an independent scientist. It is, however, just as important to realize that you need to prepare for a career path at the same time. This session will highlight ways of getting the most out of your postdoctoral fellowship, relating successfully with your mentor, and understanding how to use the resources available to you to ensure that your training prepares you adequately for a seamless transition into the next phase of your career.



IMMUNOLOGY 2013™

Annual Meeting of The American Association of Immunologists

May 3-7, 2013 | Hawaii Convention Center | Honolulu, Hawaii

Jobs Board

A Free Recruiting Service for Registrants and Exhibitors

> Post Online and Meet On-site

AAI is offering career services to both job seekers and employers through a Jobs Board free to meeting registrants and exhibitors at www.immunology2013.org/Attendees/jobsboard.html.

- **Job Seekers!** Whatever your career stage, use this career service at **IMMUNOLOGY 2013**™ to enhance your professional development!
 - Job Postings. Review the online AAI Jobs Board to identify postings you wish to pursue. (View new Advance Postings through April 22. Watch for On-site Postings displayed online or on paper in the AAI Booth!)
 - **Direct Access to Recruiters.** Job postings will include recruiters' e-mail addresses so that you can contact them directly.

Employers! Advertise your position on a virtual Jobs Board located on the IMMUNOLOGY 2013™ website. By including a contact email, you will receive inquiries directly.

■ Advance Postings. Postings will be accepted as of February 1, 2013, and will remain online until the end of the meeting. To post job listings in advance of the meeting, contact meetings@aai.org. Advance postings must be submitted to AAI by April 22, 2013.

■ On-site Postings. After April 22, 2013, employers wishing to advertise a job on the IMMUNOLOGY 2013[™] website may still do so by visiting the AAI Office in the Hawaii Convention Center, Room 327. between 9:00 AM and 5:00 PM.

You may also post a paper announcement on the bulletin board in the AAI Booth in the Exhibit Hall.

Save Thousands of Dollars in Recruiting Expenses. Take advantage of this complimentary hiring opportunity at IMMUNOLOGY 2013™. To register for the meeting, visit www.immunology2013.

org/Registration/attendee.html.

The American Association of Immunologists, Inc. 9650 Rockville Pike | Bethesda, Maryland 20814 Phone: (301) 634-7178 | Fax: (301) 634-7887 Email: infoaai@aai.org | Web: www.aai.org






www.IMMUNOLOGY2013.org

BLOCK SYMPOSIA

Selected abstracts are programmed into oral sessions called Block Symposia. Each Block Symposium is made up of approximately eight selected abstracts. Approximately 84 Block Symposia are programmed for this annual meeting.



POSTERS

The most interactive part of the meeting!

Discuss data and research issues firsthand with authors at the Poster Sessions. Posters will be displayed Saturday through Monday in the Hawaii Convention Center Kamehameha II & III Exhibit Halls from 9:30 AM to 3:30 PM.

- Dedicated Daily Poster Presentations from 11:45 AM to 1:00 PM!
 No concurrent symposia, presentations, or other sessions will be held during the poster presentations at this time.
- Accepted posters may be displayed for the duration of the meeting! Authors are encouraged to leave their posters up throughout IMMUNOLOGY 2013TM.

Visit www.IMMUNOLOGY2013.org for further details.

EXHIBITOR WORKSHOPS

Take advantage of the opportunity provided by the Exhibitor Workshops to explore exhibitors' latest technologies, products, and services. Workshops are planned and conducted by exhibitors; the listing of these workshops does not constitute endorsement of any products or services by AAI.



Fill out your Exhibit Hall
Passport for a chance
to win one of three
\$250 American Express
gift cards!

Entries must be received by Monday, May 6, at 11:00 AM!

You'll find your Passport in your meeting bag or you may pick one up at the AAI Booth.



PROMOTIONAL VIDEOS

Be sure to catch the promotional videos of exhibitors' new products. Videos will be run on video monitors located throughout the convention center.

Promotional videos are planned and created by exhibitors; the listing of these videos does not constitute endorsement of any products or services by AAI.

Saturday, May 4

7:30 AM - 9:30 AM

Innate Immunity and Viral Vaccines Myeloid Cells in Anti-microbial Defense Regulation of T Cells in Autoimmunity Restoring Immunocompetence in the Tumor Microenvironment Toll-like Receptor Regulation Veterinary and Comparative Immunology

9:45 AM - 11:45 AM

Antigen Processing and Presentation: Molecular Insights Cellular and Molecular Biology of the Innate Immune Response **Costimulatory Pathways in Immunity and Tolerance Innate Control of Microbial Disease** Interplay of Virus and Immune Effectors: Part 1 **T Cell Development and Maturation**

1:00 PM - 3:00 PM

Immune Regulation in Allergic Disease and Impact of Pathogens **Immunotherapy and Vaccines: Infectious Diseases 1 Pathogen-mediated Regulation of Immunity Technological Innovations in Immunology 1** Therapeutic Approaches to Autoimmunity: Targeting Cytokines

3:15 PM - 5:15 PM

and Immune Regulators

Generation of Effector and Memory CD8 T Cells Germinal Centers and Tfh Cells in Autoimmunity Homeostasis and Aging of Lymphocytes Immunoregulatory Mechanisms Immunotherapy and Vaccines: Infectious Diseases 2 Lymphocyte Adhesion: To Adhere or Not to Adhere

Sunday, May 5

7:30 AM - 9:30 AM **Cancer Immunobiology**

Cytokine Signaling and Mechanisms Dynamics of T Cell and NK Cell Activation/Contraction during **Viral Infection: Part 1 HSCs and B Cell Development Human Immunodeficiencies and Genetics Immunosuppression by Myeloid and Dendritic Cells Immunotherapy and Vaccines: Infectious Diseases 3** Therapeutic Approaches to Autoimmunity: Pharmacologic

9:45 AM - 11:45 AM

Interventions and their Mechanisms

Generation, Selection, and Function of B Cells **Immunotherapy and Vaccines: Adoptive Transfer Approaches Innate Immunity and Autoimmunity 1** Regulation of Immunity by the Host and Co-infections Respiratory Viruses and the Immune System: Part 1 Therapeutic Approaches to Autoimmunity: Targeting APC and Costimulation

1:00 PM - 3:00 PM

Dendritic Cell Vaccines Immunotherapy and Vaccines: Basic Science Innate Defense Mechanisms Lymphocytes and Lymphoid Cells in Innate Immunity Microbiota and Mucosal Homeostasis

3:15 PM - 5:15 PM

Cellular Factors in Inflammation and Tissue Remodeling Induction of Host Responses against Mucosal Pathogens Interplay of Virus and Immune Effectors: Part 2 Mechanisms of Human Autoimmunity T and B Cell Receptor Signaling Th17 and IL-17 Family Cytokines

Monday, May 6

7:30 AM - 9:30 AM

Cytokines in Cancer, Transplantation, and Autoimmunity Generation and Death of Effector, Memory, and Regulatory CD4 T Cells 1

Innate Cytokines and Mediators in Promotion of Allergic Inflammation

New Mechanisms of Pattern Recognition and Signaling Regulation of T Cell Effector Mechanisms: Relevance to Disease T Cell Subsets in Autoimmunity

9:45 AM - 11:45 AM

Antigen Processing and Presentation: Understanding the **Immune Response**

Crosstalk in Innate Immune Regulation Immunosuppression in the Tumor Microenvironment Inflammatory Cytokines and Chemokines Mast Cells in Allergic Inflammation Regulation of Lymphoid Function

1:00 PM - 3:00 PM

Developments in Immunotherapy Dynamics of T cell Activation/Contraction during Viral **Infection: Part 2 Human Immunity in Cancer, Infection, and Inflammation** Lymphocyte Trafficking to Paths Less Traveled Therapeutic Approaches to Autoimmunity: Targeting T cells and Tregs

Transplantation and Alloimmunity

Tuesday, May 7

7:30 AM - 9:30 AM

Antigen Processing and Presentation: Cellular Insights Mechanisms of T, NK, and NKT Lymphocyte Differentiation and **Repertoire Selection**

Pathogens and Host Defense Regional and Systemic Innate Immune Responses Regulatory Mechanisms in Immune Cells Technological Innovations in Immunology 2

9:45 AM - 11:45 AM

Control of Immune Effector Cells in Mucosal Tissues Generation and Death of Effector, Memory, and Regulatory CD4 T

Genetic Susceptibility to Autoimmunity HIV, AIDS, and the Immune System NK, NKT, and $\gamma\delta$ T Cell Development T Cells and Microbes

12:00 PM - 2:00 PM

Innate Immunity and Autoimmunity 2 Models of Allergic Disease Respiratory Viruses and the Immune System: Part 2 The Induction and Resolution of Inflammation in Epithelial **Tissues**

Treg Cell Stability and Plasticity Tumor Microenvironment Modulation

The most interactive part of the meeting! Discuss data and research issues firsthand with authors at the Poster Sessions.

Posters will be displayed Saturday through Monday in the Hawaii Convention Center Kamehameha II & III Exhibit Halls from 9:30 AM – 3:30 PM.

Dedicated Daily Poster Presentation Time from 11:45 AM – 1:00 PM

Saturday, May 4

Antigen Processing and Presentation: Molecular Insights

Autoantibodies and Autoantigens

Autoimmune and Inflammatory Disease Pathogenesis

B Cell Signaling and Tolerance Regulation Cancer Vaccines

Cytokine Regulation of Cancer, Autoimmunity, and Transplantation

Dendritic Cell Vaccines

Developments in Immunotherapy

Dynamics of T Cell Activation/Contraction during Viral Infection: Part 2

Generation and Death of Effector, Memory, and Regulatory CD4 T Cells

Genetics of Autoimmunity

Hematopoiesis and Immune System Development

Immunosuppression in the Tumor Microenvironment

Immunotherapy and Vaccines: Infectious Diseases 3

Innate Immune Responses to Viruses

Infectious Disorders and Vaccination
Innate Immune Response to Bacteria and

Parasites Leukocyte Trafficking

Mast Cells in Allergic Inflammation

Mechanisms of T, NK, and NKT Lymphocyte Differentiation and Repertoire Selection

Microbiota and Mucosal Homeostasis

Models of Allergic Disease

Molecular Mechanisms of Leukocyte Activation in Innate Immune Responses

Regulation of Lymphoid Function

Regulation of T Cell Effector Mechanisms

Respiratory Viruses and the Immune System: Part 1

Therapeutic Approaches to Autoimmunity: APCs and Tolerance

Therapeutic Approaches to Autoimmunity: Pharmacologic Interventions

Transplantation and Alloimmunity

Sunday, May 5

Antigen Processing and Presentation: Cellular Insights

Antigen Processing and Presentation: Understanding the Immune Response

Cellular and Molecular Biology of the Innate Immune Response

Costimulatory Pathways in Immunity and

Cytokines and Cellular Interactions

Cytokines and Chemokines in Inflammation and Immunity

Cytosolic Sensing and Inflammasomes

Generation of Effector and Memory CD8 T Cells

HIV, AIDS, and the Immune System

Homeostasis and Aging of Lymphocytes

Immune Regulation in Allergic Disease and Impact of Pathogens

Immunoregulatory Mechanisms

Immunoregulatory Signaling Pathways

Immunotherapy and Vaccines: Infectious Diseases 2

Induction of Host Responses against Mucosal Pathogens

Innate Control of Microbial Disease

Innate Immunity and Viral Vaccines

Innate Regulation of Autoimmunity

Interplay of Virus and Immune Effectors: Part 2

Leukocyte Adhesion

Myeloid Cells in Anti-microbial Defense

Regional and Systemic Innate Immune

Responses
Restoring Immunocompetence in the Tumor

Microenvironment
T Cell Tolerance and Signaling

T Cells and Microbes

Technological Innovations in Immunology 1

The Induction and Resolution of Inflammation in Epithelial Tissues

Therapeutic Approaches to Autoimmunity: Tackling Oxidative Stress, Vitamins, and Biochemistry

TLR Signaling and Function

Treg Cell Stability and Plasticity

Tumor Microenvironment Modulation

Veterinary and Comparative Immunology

Monday, May 6

Cancer Immunobiology

Control of Immune Effector Cells in Mucosal Tissues

Cytokines and Cellular Networks in Autoimmunity

Dynamics of T Cell and NK Cell Activation/ Contraction during Viral Infection: Part 1

Generation, Selection, and Function of B Cells

Genetics and Immune-mediated Diseases

Immunotherapy and Vaccines: Adoptive Transfer Approaches

Immunotherapy and Vaccines: Basic Science
Immunotherapy and Vaccines: Infectious

Diseases 1
Inflammation and Disease

Innate Cytokines and Mediators in Promotion of Allergic Inflammation Interplay of Virus and Immune Effectors: Part 1
Lymphocytes and Lymphoid Cells in Innate
Immunity

Mechanisms of Cytokine Regulation and Signaling

Myeloid Lineage Suppressor Cells

Pathogen-mediated Regulation of Immunity Regulation of Immunity by the Host and

Regulatory Mechanisms in Immune Cells Respiratory Viruses and the Immune System:

Part 2
T and B Cell Receptor Signaling

T Cell Subsets in Autoimmunity

Technological Innovations in Immunology 2

Th17/IL-17 Cytokine Axis

Co-infections

Therapeutic Approaches to Autoimmunity: Targeting Costimulation

Therapeutic Approaches to Autoimmunity: Targeting Cytokines

Late Breaking Antigen Processing and

Presentation

Late Breaking Basic Autoimmunity

Late Breaking Cellular Adhesion, Migration, and Inflammation

Late Breaking Cytokines and Chemokines and Their Receptors

Late Breaking Hematopoiesis and Immune System Development

Late Breaking Immediate Hypersensitivity, Asthma, and Allergic Responses

Late Breaking Immune Mechanisms of Human

Late Breaking Immune System Regulation I

Late Breaking Immune System Regulation II
Late Breaking Immunotherapy and Vaccines

Late Breaking Innate Immune Responses and Host Defense: Cellular Mechanisms

Late Breaking Innate Immune Responses and Host Defense: Molecular Mechanisms

Late Breaking Lymphocyte Differentiation and Peripheral Maintenance

Late Breaking Microbial, Parasitic, and Fungal Immunology

Late Breaking Mucosal and Regional Immunology

Late Breaking Technological Innovations in Immunology

Late Breaking Therapeutic Approaches to Autoimmunity

Late Breaking Transplantation Immunology

Late Breaking Tumor Immunology

Late Breaking Veterinary and Comparative Immunology

Late Breaking Viral Immunology

AAI gratefully acknowledges the efforts of the Program Committee and AAI Abstract Programming Chairs for IMMUNOLOGY 2013™

2012–2013 AAI PROGRAM COMMITTEE

Leo Lefrançois, Chair

University of Connecticut Health Center

Maria-Luisa Alegre

University of Chicago

Gregory M. Barton

University of California, Berkeley

Nicole Baumgarth

University of California, Davis

Andrea M. Cooper

Trudeau Institute, Inc.

Shane Crotty

La Jolla Institute for Allergy and

Immunology

David Masopust

University of Minnesota

J. Rodrigo Mora

Massachusetts General Hospital

Harvard Medical School

Erika L. Pearce

Washington University School of Medicine

Mercedes Rincón

University of Vermont

Barbara J. Vilen

University of North Carolina at Chapel Hill

David L. Wiest

Fox Chase Cancer Center

AAI ABSTRACT PROGRAMMING CHAIRS

ANTIGEN PROCESSING AND PRESENTATION

Marlene Bouvier

University of Illinois at Chicago

Scheherazade Sadegh-Nasseri

Johns Hopkins University School of Medicine

BASIC AUTOIMMUNITY

Jeffrey C. Rathmell

Duke University

Barbara J. Vilen

University of North Carolina at Chapel Hill

CELLULAR ADHESION, MIGRATION, AND INFLAMMATION

Margaret S. Bynoe

Cornell University

Yoji Shimizu

University of Minnesota Medical School

CYTOKINES AND CHEMOKINES AND THEIR RECEPTORS

Ninan Abraham

University of British Columbia

Sarah L. Gaffen

University of Pittsburgh

HEMATOPOIESIS AND IMMUNE SYSTEM DEVELOPMENT

Lisa Borghesi

University of Pittsburgh School of Medicine

Virginia M. Shapiro

Mayo Clinic

IMMEDIATE HYPERSENSITIVITY, ASTHMA, AND ALLERGIC RESPONSES

Toshiaki Kawakami

La Jolla Institute for Allergy and Immunology

Anuradha Ray

University of Pittsburgh School of Medicine

IMMUNE MECHANISMS OF HUMAN DISEASE

Clara Abraham

Yale University

Marcus R. Clark

University of Chicago

IMMUNE SYSTEM REGULATION I

Daniel J. Campbell

Benaroya Research Institute

Jennifer L. Gommerman

University of Toronto

IMMUNE SYSTEM REGULATION II

Barbara K. Birshtein

Albert Einstein College of Medicine

Barbara L. Kee

University of Chicago

IMMUNOTHERAPY AND VACCINES

Lisa H. Butterfield

University of Pittsburgh

Herman F. Staats

Duke University Medical Center

INNATE IMMUNE RESPONSES AND HOST DEFENSE: CELLULAR MECHANISMS

Bobby J. Cherayil

Massachusetts General Hospital Harvard Medical School

Judith Hellman

University of California, San Francisco

INNATE IMMUNE RESPONSES AND HOST DEFENSE: MOLECULAR MECHANISMS

Lee-Ann H. Allen

University of Iowa

Jill Suttles

University of Louisville School of Medicine

AAI ABSTRACT PROGRAMMING CHAIRS Continued

LYMPHOCYTE DIFFERENTIATION AND PERIPHERAL MAINTENANCE

Roberta Pelanda

National Jewish Health and University of Colorado Denver

Charles D. Surh

Pohang University of Science and Technology

MICROBIAL, PARASITIC, AND **FUNGAL IMMUNOLOGY**

Andrea M. Cooper

Trudeau Institute, Inc.

George S. Yap

UMDNJ, New Jersey Medical School

MUCOSAL AND REGIONAL IMMUNOLOGY

Prosper N. Boyaka

Ohio State University

Peter B. Ernst

University of California, San Diego

THERAPEUTIC APPROACHES TO AUTOIMMUNITY

Nitin Karandikar

UT Southwestern Medical Center

Michael K. Racke

Ohio State University Medical Center

TRANSPLANTATION IMMUNOLOGY

Donna L. Farber

Columbia University Medical Center

Pavan Reddy

University of Michigan Medical Center

TUMOR IMMUNOLOGY

José R. Conejo-Garcia

Wistar Institute

Suzanne Ostrand-Rosenberg

University of Maryland, Baltimore County

VETERINARY AND COMPARATIVE **IMMUNOLOGY**

D. Mark Estes

University of Georgia

Jeffrey A. Yoder

North Carolina State University

VIRAL IMMUNOLOGY

Julia L. Hurwitz

St. Jude Children's Research Hospital

Luis J. Sigal

Fox Chase Cancer Center

2012–2013 AAI COMMITTEE CHAIRS

AWARDS COMMITTEE

Ann Marshak-Rothstein

University of Massachusetts Medical School

CLINICAL IMMUNOLOGY COMMITTEE

Robert L. Modlin

David Geffen School of Medicine at UCLA

COMMITTEE ON PUBLIC AFFAIRS

Elizabeth J. Kovacs

Loyola University Stritch School of Medicine

COMMITTEE ON THE STATUS OF WOMEN

Scheherazade Sadegh-Nasseri

Johns Hopkins University School of Medicine

EDUCATION COMMITTEE

Arthur A. Hurwitz

CCR, NCI, NIH

FINANCE COMMITTEE

Mitchell Kronenberg

La Jolla Institute for Allergy and Immunology

MEMBERSHIP COMMITTEE

Judith A. Owen

Haverford College

MINORITY AFFAIRS COMMITTEE

Adriana T. Larregina

University of Pittsburgh School of Medicine

NOMINATING COMMITTEE

Pamela S. Ohashi

Ontario Cancer Institute/University of Toronto

PROGRAM COMMITTEE

Leo Lefrançois

University of Connecticut Health Center

PUBLICATIONS COMMITTEE

Paul E. Love

NICHD, NIH

VETERINARY IMMUNOLOGY COMMITTEE

Simon M. Barratt-Boyes

University of Pittsburgh

Pfizer-Showell Travel Award

To recognize the professional promise of an early-career investigator

Support for this award is generously provided through an endowment from Henry J. Showell.

Gregory F. Sonnenberg, Ph.D.

Research Associate University of Pennsylvania Perelman School of Medicine

Lustgarten-eBioscience Memorial Award

To advance the career of a mid-career scientist who attends the AAI annual meeting and presents an outstanding abstract specifically in the area of immune regulation

> Support for this award has been generously provided by eBioscience, Inc., An Affymetrix Company.

Ross Kedl, Ph.D.

Associate Professor University of Colorado

Chambers-eBioscience Memorial Award

To advance the career of an early-career scientist who attends the AAI annual meeting for the purpose of presenting immunology research specifically in the area of cancer biology

> Support for this award has been generously provided by eBioscience, Inc., An Affymetrix Company.

Stephanie K. Watkins, Ph.D.

Assistant Professor Loyola University Chicago Stritch School of Medicine

AAI-Life Technologies Trainee Achievement Awards

To recognize promising trainees in the field of immunology

Support for these awards has been generously provided by Life Technologies Corporation.

Greg M. Delgoffe, Ph.D.

Postdoctoral Fellow St. Jude Children's Research Hospital

Sivapriya Kailasan Vanaja, D.V.M., Ph.D.

Postdoctoral Fellow Tufts University School of Medicine

Feng-Yen Li, Ph.D.

M.D.-Ph.D. Student University of California, San Francisco

Gabriel B. Loeb

M.D.-P.h.D. Student Weill Cornell/Rockefeller/Sloan-Kettering Tri-Institutional

Laurel A. Monticelli

Ph.D. Student University of Pennsylvania, Perelman School of Medicine

Jae-Kwang Yoo, Ph.D.

Postdoctoral Fellow University of Virginia

The American Association of Immunologists

Future AAI Annual Meetings

Mark Your Calendar for the Premier Annual Immunology Event!

IMMUNOLOGY 2013[™] May 3–7 Honolulu, Hawaii **AAI** Centennial Meeting



Hawaii Tourism Authority (HTA)/Tor Johns



IMMUNOLOGY 2014[™] May 2-6 Pittsburgh, Pennsylvania

IMMUNOLOGY 2015 May 8-12 New Orleans, Louisiana



Awarded to AAI Trainee Members (students and postdoctoral fellows) whose first-author abstracts are selected for presentation in AAI Block Symposia

Support in part for these awards has been generously provided by

BD Biosciences, IMGENEX Corporation, and Taconic.

Youssef Aachoui, Ph.D. University of North Carolina

Chapel Hill

Nandini Acharya

University of Connecticut Health Center

Alexander J. Adami

University of Connecticut Health Center

Walter I. Adams

University of California, Santa Cruz

Jeonghyun Ahn, Ph.D.

University of Miami

Feras M. Al-Ghazawi The Ottawa Hospita

Parinaz Aliahmad, Ph.D.

Cedars-Sinai Medical Center

Michael Allegrezza University of Pennsylvania

Kristin G. Anderson

University of Minnesota

Tomoaki Ando, M.D.

La Jolla Institute for Allergy and Immunology

Christina Antonopoulos

Case Western Reserve University School of Medicine

Janilyn Arsenio, Ph.D.

University of California, San Diego

Kazuyoshi Aso, Ph.D.

University of Alabama, Birmingham

Olufolakemi Awe

Indiana University School of Medicine

Rashmi Bankoti, Ph.D.

Cedars-Sinai Medical Center

Joseph J. Barbi, Ph.D.

Johns Hopkins University

Jobert G. Barin, Ph.D.

Johns Hopkins University Lydia Barrigan

University of Arizona

Kathleen Bartemes

Mayo Clinic

Pamela Basto

Massachusetts Institute of Technology

Bianca Bautista

University of Massachusetts Medical School

Bryan R. Becklund, Ph.D.

La Jolla Institute for Allergy and Immunology

Felipe Bedoya, Ph.D.

Wistar Institute

Simone K. Bedoya University of Florida

Sidi Bencherif, Ph.D.

Harvard University

Alexandre P. Benechet

University of Connecticut Health Center

Anne Bet

University of Alabama, Birmingham

Siddheshvar Rhela

University of Tennessee, Knoxville

Kim R. Blenman, Ph.D.

City of Hope Comprehensive Cancer Center

Katharine E. Block University of Chicago

Vinayak Brahmakshatriya,

D.V.M., Ph.D. University of Massachusetts

Kenneth K. Bramwell, Ph.D.

University of Utah Claire Buchta

University of lowar

Kristine-Ann G. Buela

University of Pittsburgh, Eye and Ear Institute

Matthew Burchill, Ph.D.

University of Colorado, Denver

Megan L. Burger

University of California, Berkeley

Amanda Burkhardt

University of California, Irvine

Matthew Calverley

Montana State University

Brian T. Campfield, M.D. Children's Hospital of Pittsburgh of UPMC

Adria Carbo Virginia Bioinformatics Institute

Amber N. Cardani

University of Virginia

Javier Casas, Ph.D.

The Scripps Research Institute

Sabrina Ceeraz, Ph.D.

Dartmouth Medical School

Caglar Cekic, Ph.D.

La Jolla Institute for Allergy and Immunology

Dinesh Chandra, Ph.D.

Albert Einstein College of Medicine

Leo C. Chen

University of Pittsburgh School of Medicine

Fei Chen, M.D.

UMDNJ, New Jersey Medical School

Michael P. Chen, Ph.D.

UMDNJ, Robert Wood Johnson Medical School

Lu Chen

University of Pittsburgh

Jing Chen

University of Missouri, Columbia

University of British Columbia

Wing-Ki (Vicki) Cheng

Yen-Ling Chiu

Johns Hopkins University

Nancy M. Choi, Ph.D.

The Scripps Research Institute Kaushik Choudhuri, Ph.D.

New York University School

of Medicine

Derek Chu

McMaster University

Eleanor Clancy-Thompson

Dartmouth College

Elizabeth V. Clarke

University of California, Irvine

Derek Clouthier University of Toronto

Erin L. Collins, Ph.D.

Medical University of South Carolina

Sara L. Colpitts, Ph.D. University of Connecticut

William A. Comrie

University of Pennsylvania

Bjorn Corleis, Ph.D. Ragon Institute

Erika Crosby

University of Pennsylvania

Khrishen Cunnusamy, Ph.D.

University of Texas Southwestern Medical Center

Tulin Dadali

University of Alabama, Birmingham

Carissa Dege

University of Colorado, National Jewish Health

Greg M. Delgoffe, Ph.D.

St. Jude Children's Research Hospital

Angela Desmond

University of Texas Southwestern Medical Center

Yanna Ding

University of Alabama, Birmingham

Luke R. Donius

University of Utah

Susu Duan, Ph.D.

St. Jude Children's Research Hospital Thomas Duhen, Ph.D.

Benaroya Research Institute

Rebekka Duhen, Ph.D.

Benarova Research Institute **Allison Ehrlich**

Yale University

Kristofor K. Ellestad

University of Alberta

Waleed A. Elsegeiny Children's Hospital of Pittsburgh

of UPMC

Timothy Erick

Brown University John Errett

University of Washington

Cesar Evaristo, Ph.D. University of Chicago

Matthew R. Farren

Roswell Park Cancer Institute

Taylor J. Feehley

University of Chicago Daniel T. Fisher, Ph.D.

Roswell Park Cancer Institute

Anne L. Fletcher, Ph.D. Dana-Farber Cancer Institute David R. Fooksman, Ph.D.

New York University School of Medicine

Camille Fos, Ph.D.

La Jolla Institute for Allergy and Immunology

Brian Franz

Albany Medical College

Tristan Galbas

University of Montreal

Rachel Galimidi

California Institute of Technology

Abhishek Garg

University of Pittsburgh

Melanie Gasper

University of Washington, Seattle Biomedical Research Institute

Valerie Gerriets

Duke University

Arnab Ghosh, Ph.D. Memorial Sloan-Kettering Cancer Center

Anna Gil, Ph.D.

University of Massachusetts Medical School

Nicole L. Glosson Indiana University School of Medicine

Alejandro M. Gomez

Maastricht University

Rachael Gordon University of Pittsburgh School of Medicine

Nagaraj Gowda, Ph.D.

Johns Hopkins School of Medicine Amy C. Graham

Montana State University

Milton L. Greenberg University of California, Irvine

David J. Gregory, Ph.D. Harvard School of Public Health

Inna Grishkan

Johns Hopkins University Emilie Gross, Ph.D.

University of California, San Diego

Hye-Lin Ha, Ph.D. NIAID. NIH

Jonathan Han

Child & Family Research Institute

Richard N. Hanna, Ph.D. La Jolla Institute for Allergy

and Immunology

Erin Harberts

University of Maryland Medical School

Rebecca Hasley, Ph.D.

Jessica M. Haverkamp, Ph.D. St. Jude Children's Research Hospital

LaTeira Haynes La Jolla Institute for Allergy

and Immunology

Emily Heikamp Johns Hopkins School of Medicine Jennifer J. Heller

Northwestern University

Deborah W. Hendricks, Ph.D.

University of California, San Francisco

Jasmin Herz, Ph.D.

NINDS, NIH

Rodrigo Hess-Michelini, Ph.D.

University of California, San Diego

Lauren Higdon

University of Washington

Madeleine Hipp, Ph.D. University of Oxford

Dominique B. Hoelzinger, Ph.D.

Mayo Clinic Comprehensive Cancer Center

Amir Horowitz, Ph.D. Stanford University

Fan-Chi Hsu Mayo Graduate School

Weishan Huang

Cornell University

Lu Huang

Cornell University

Michael R. Hughes, Ph.D.

University of British Columbia

Mohd H. Husain, Ph.D.

La Jolla Institute for Allergy and Immunology

Ji Young Hwang

University of Alabama, Birmingham

Alexandre Iannello, Ph.D.

University of California, Berkeley

Uzoma K. Iheagwara University of Pittsburgh

Martin Ivarsson

Karolinska Institutet

Stephanie R. Jackson Saint Louis University School

Junbae Jee. Ph.D.

Ohio State University

Kara Jensen

University of North Carolina Chapel Hill

Shan Jiang, Ph.D.

Duke University

Zuliang Jie

University of Texas Medical Branch

Neelakshi R. Jog, Ph.D.

Temple University

Jenny L. Johnson

Case Western Reserve University

Dylan Johnson

University of Toronto HyeMee Joo, Ph.D.

Baylor Institute for Immunology

Research

Sivapriya Kailasan Vanaja, D.V.M., Ph.D.

University of Massachusetts Medical School

Lokeshchandra A. Kalekar

University of Minnesota, Twin Cities

Yosuke Kamimura, Ph.D.

University of California, San Francisco

Seung G. Kang, Ph.D.

The Scripps Research Institute

Lakshmi Kannan, Ph.D.

Beth Israel Deaconess Medical Center Harvard Medical School

Venkatesh Kashi, D.O., Ph.D.

University of Texas Southwestern Medical Center

Casey Katerndahl

University of Minnesota

Mike Khan

University of Wisconsin, Madison

Samia Q. Khan

University of Miami

Anupriya Khare, Ph.D.

University of Pittsburgh

Yoko Kidani, M.D., Ph.D. University of California, Los Angeles

Jennifer L. Kielczewski, Ph.D. NEI. NIH

Ae Kim, Ph.D.

Johns Hopkins University

Kathryn A. Knoop

Washington University, St. Louis

Cory Knudson

University of Iowa

Yi T. Koh, Ph.D.

The Scripps Research Institute

Kathleen M. Kokolus

Roswell Park Cancer Institute

Joseph P. Kolb, Jr.

University of Louisville School of Medicine

Zachary J. Kraus, Ph.D.

NHGRI, NIH

Nandini Krishnamoorthy, Ph.D.

University of Pittsburgh

Peter D. Krueger

University of Virginia **Mukesh Kumar**

University of Hawaii

Jonathan R. Kurtz

Tulane University Health Sciences Center

Marvin A. Lai

University of Washington

Jen-Feng Lai, Ph.D.

Benaroya Research Institute

Donald W. Lawrence, Jr., Ph.D.

Saint Louis University

Cecile Le Saout

NIAID NIE

Jee-Boong Lee, Ph.D.

Cincinnati Children's Hospital Medical Center

Sang-Ryul Lee, M.V.D.

University of North Carolina Chapel Hill

David J. Leggat

University of Toledo

Jun Li, Ph.D.

University of Alabama, Birmingham

Yajuan Li, Ph.D.

University of Texas Southwestern Medical Center

Feng-Yen Li

University of California, San Francisco

Chaoran Li

Duke University

Linggian Li

Georgia Health Sciences University

Yuejin Liang, Ph.D.

University of Texas Medical Branch

Hongyan Liao, Ph.D.

University of Nebraska Medical Center

Wai Lin

University of Iowa

Gloria Hoi Ying Lin

The Campbell Family Institute for Breast Cancer Research

Yan Lin, M.D.

University of Pittsburgh, Starzl Transplantation Institute

Daofeng Liu, Ph.D. Baylor College of Medicine

Emory University

Baoyu Liu, Ph.D.

Georgia Institute of Technology **Devon Livingston-Rosanoff**

Gabriel Loeb

Weill Cornell Medical School

Courtney L. Long, Ph.D.

University of Oklahoma Health Science Center

Devin B. Lowe, Ph.D.

University of Pittsburgh

John R. Lukens, Ph.D. St. Jude Children's Research Hospital

Amanda MacLeod, M.D.

The Scripps Research Institute

Henriette Macmillan, Ph.D. Stanford University

Shravan Madireddi. Ph.D.

La Jolla Institute for Allergy and Immunology

Nina M. Maeshima, Ph.D. University of British Columbia

Paul J. Maglione, M.D., Ph.D.

Mount Sinai Medical Center

Ashlev E. Mahne University of California, San Francisco

Adam W. Mailloux, Ph.D.

H. Lee Moffitt Cancer Center and

Research Institute Nicole Malandro

Memorial Sloan-Kettering Cancer Center

Maksim Mamonkin

Baylor College of Medicine

Andrew H. Marple

UMDNJ, New Jersey Medical School Nikki B. Marshall, Ph.D.

CDC NIOSH

Rebecca Martin

Virginia Commonwealth University **Christopher Martin**

La Jolla Institute for Allergy and Immunology

Gustavo Martinez, Ph.D.

La Jolla Institute for Allergy

and Immunology Jennifer Martinez, Ph.D.

St. Jude Children's Research Hospital

Douglas M. Marvel University of Pittsburgh

Melissa Mathieu University of Montreal

Benjamin M. Matta, Ph.D.

University of Pittsburgh Craig L. Maynard, Ph.D.

University of Alabama, Birmingham

Jeremy P. McAleer Children's Hospital of Pittsburgh of UPMC

Daniel McDermott

University of Iowa

Jonathan P. McNally

Cincinnati Children's Hospital

Ian L. McWilliams University of Alabama, Birmingham

Amit K. Mehta, Ph.D. La Jolla Institute for Allergy

and Immunology

Michelle N. Messmer University of Pittsburgh

Amina Metidji

NIAID, NIF

Saidi M'Homa Soudja, Ph.D.

Albert Einstein College of Medicine

Maryann Mikucki

Roswell Park Cancer Institute

Gundula E. Min-Oo, Ph.D.

University of California, San Francisco

Ichiro Misumi, D.O., Ph.D. University of North Carolina

Chapel Hill Albanus O. Moguche

University of Washington Sarah Mollo

University of Alabama, Birmingham

Halima Moncrieffe, Ph.D. University College London, Institute of

Child Health **Laurel Monticelli**

University of Pennsylvania Maelig G. Morvan, Ph.D.

University of California, San Francisco

Jeffrey Mosenson Loyola University Chicago

Carrie Mueller

Texas A&M Health Science Center Marsilius Mues, Ph.D.

Max Planck Institute of Neurobiology

Tsukasa Nabekura, Ph.D.

University of California, San Francisco

Somashekarappa G. Nanjappa, D.V.M., Ph.D.

University of Wisconsin, Madison

Minelva Nanton

University of Minnesota Ribhu Nayar

University of Massachusetts

Medical School Ryan W. Nelson

University of Minnesota Medical School

Alina Neunkirchner Medical University of Vienna

Cherie T. Ng, Ph.D. The Scripps Research Institute

Sze-Ling Ng, Ph.D. Harvard University

Dennis Ng

University of Toronto

Rachel E. Niec Weill Cornell Medical School

Claudia Nold, Ph.D.

Monash Institute of Medical Research Jeffrey C. Nolz, Ph.D.

University of Iowa

Rajkumar Noubade, Ph.D. Genentech

Achilles Ntranos, M.D.

Johns Hopkins School of Medicine

Kerstin (Kiefer) Nundel. Ph.D.

University of Massachusetts Medical School

Hope O'Donnell

University of California, Davis

Emeka Okeke

University of Manitoba

Rita I. Okorogu

University of California, Los Angeles

Matthew R. Olson, Ph.D.

Indiana University School of Medicine

Sterling B. Ortega

University of Texas Southwestern Medical Center

Christine M. Oshansky, Ph.D.

St. Jude Children's Research Hospital

Katherine H. Parker

University of Maryland **Baltimore County**

Jared R. Patch, Ph.D. USDA, ARS, NAA, PIADC

Christopher C. Paustian, Ph.D.

Providence Portland Medical Center Earle A. Chiles Research Institute

Rahul D. Pawar, Ph.D.

Albert Einstein College of Medicine

Pablo A. Penaloza-MacMaster, Ph.D.

Beth Israel Deaconess Medical Center Harvard Medical School

Cheng Peng

Hunter College, Graduate Center of the City

Jason Perera

University of Chicago

Stephen Persaud

Washington University School of Medicine

Catherine H. Poholek

University of Alabama, Birmingham

Filippos Porichis, Ph.D.

Ragon Institute, Harvard Medical School

Sharanya Prasad

University of California, Berkeley

Jordan Price

Stanford University

Nicholas M. Provine

Harvard University

Yu Qiao, Ph.D.

Hospital for Special Surgery

Michael Quinn

Thomas Jefferson University

Dalia Raich-Regue, Ph.D. University of Pittsburgh

Ricardo Rajsbaum, Ph.D.

Mount Sinai School of Medicine

Sesquile Ramon

University of Rochester

Mahesh R. Raundhal

University of Pittsburgh School of Medicine

Matthew P. Rausch, Ph.D.

University of Arizona

Buvana Ravishankar

Georgia Health Sciences University

Jennifer Reiman, Ph.D.

Griffith University, Institute for Glycomics

Kristin Renkema

University of Arizona

Alexander E. Reynolds **Duke University**

Sadiye Rieder, Ph.D.

Pablo A. Romagnoli, Ph.D.

University of Connecticut Health Center

Brian R. Rosborough University of Pittsburgh

Jonathan A. Roussey

Michigan State University

Kira Rubtsova

National Jewish Health

Ina Rudloff, Ph.D.

Monash Institute of Medical Research

Rajeev Rudraraju, Ph.D.

St. Jude Children's Research Hospital

Danielle B. Salantes

Tufts University

Ryan S. Salvador

Tufts University, Sackler School of Graduate Biomedical Sciences

Catherine J. Sanders. Ph.D.

St. Jude Children's Research Hospital

Patricia M. Santos

University of Pittsburgh

John C. Scatizzi Ph.D.

The Scripps Research Institute

Stefan Schattgen

University of Massachusetts Medical School

Amanda Schmidt

University of Pennsylvania

Louis N. Schoettle

Arizona State University Center for Infectious Disease and Vaccinology

Mina O. Seedhom, Ph.D.

NIAID NIH

Sonali Shah

University of Connecticut Health Center

Suhagi Shah UMDNJ. Graduate School

of Biomedical Sciences

Shalini Sharma, Ph.D. St. Jude Children's Research Hospital

Shruti Sharma, Ph.D.

University of Massachusetts

Medical School

Wei Shen, M.D., Ph.D.

NCL NIH Brian S. Sheridan, Ph.D.

University of Connecticut

Health Center

Lewis Z. Shi, Ph.D.

St. Jude Children's Research Hospital

HyunMu Shin, Ph.D.

University of Massachussets Medical School

Oscar Silva

University of California, Los Angeles

Noa Simchoni Mount Sinai School of Medicine

Brvan J. Simons

University of Montana

Mark C. Siracusa, Ph.D.

University of Pennsylvania

Bram Slutter, Ph.D.

University of Iowa

Kate Smigiel University of Washington

Stephen E. Smith, Ph.D. Mayo Clinic

Ursula Smole, Ph.D.

Johns Hopkins Bloomberg School of Public Health

Gabriel R. Starbeck-Miller

University of Iowa

Shannon Steinberg Dartmouth Medical School

Farrah C. Steinke

University of Iowa **Shelby Steinmeyer**

Texas A&M Health Science Center

Dara Strauss-Albee Stanford University

Brian M. Sullivan, Ph.D.

The Scripps Research Institute Tina L. Sumpter, Ph.D.

University of Pittsburgh

Robert S. Tacke, Ph.D. La Jolla Institute for Allergy

and Immunology

Justin Taylor, Ph.D. University of Minnesota

Puspa Thapa Mayo Graduate School

Markus Thiel. M.D.

Universitats Klinikum Des Saarlandes

Roberto Tinoco, Ph.D. Sanford-Burnham Medical Research Institute

Vesselin Tomov, M.D., Ph.D.

University of Pennsylvania **Kathrvn Tuttle**

University of Colorado, Denver, National Jewish Health

Aaron J. Tyznik, Ph.D.

La Jolla Institute for Allergy and Immunology

Fanny Tzelepis, Ph.D.

McGill University

Stina L. Urban University of Massachusetts

Medical School

Adam Utley

Roswell Park Cancer Institute Zachary VanGundy

Ohio State University

Tamisha Vaughan, Ph.D. Emory University School of Medicine Tamara Veiga Parga, D.V.M.

University of Tennessee Michail Verykokakis, Ph.D.

University of Chicago Ricardo Videla, D.V.M.

University of Tennessee Margaret E. Walker

Northwestern University Adele Wang, D.O., Ph.D. University of British Columbia

Yichuan Wang

NCI, NIH

Feng Wang, Ph.D.

Stanford University School of Medicine

Casandra Washington

Virginia Bioinformatics Institute

Masashi Watanabe, Ph.D. NCI, NIH

Emily E. Way, M.D.

University of Pittsburgh Medical Center, Richard King Mellon Institute of Pediatric Research

Marie Wehenkel, Ph.D.

St. Jude Children's Research Hospital

Hairong Wei, Ph.D. University of Virginia

Dina R. Weilhammer, Ph.D.

Lawrence Livermore National Lab

Chi G. Weindel Tufts University, Sackler School

of Graduate Biomedical Sciences

Jing Wen

Albert Einstein College of Medicine

Alex W. Wessel NIAMS NIH

Karla R. Wiehagen University of Pennsylvania

Jesse W. Williams

University of Chicago Elizabeth Wilson, Ph.D.

University of California, Los Angeles

Lianna Wood

University of Washington

Chuan Wu, M.D., Ph.D. Brigham and Women's Hospital,

Harvard Medical School

Mei Xia Saint Louis University

Yan Xing, Ph.D.

University of Minnesota

University of Pittsburgh

Huang-Yu Yang, M.D. Johns Hopkins School of Medicine

Melissa Y. Yeung, M.D.

Medical School

Brigham & Women's Hospital

Liusong Yin University of Massachusetts

Jae-Kwang Yoo, Ph.D.

University of Virginia Xiaofei Yu, Ph.D.

Virginia Commonwealth University

Minjun Yu, Ph.D.

Columbia University Xiaofei Yu University of Texas Southwestern

Medical Center Xiaoyi Yuan

Baylor College of Medicine Naomi Yudanin

Columbia University

Jimmy L. Zhao California Institute of Technology Jixin Zhong, M.D., Ph.D.

Ohio State University

Zhenyu Zhong

Loyola University Medical Center

Erin Zoller, Ph.D.

Awarded to AAI Trainee Members (students and postdoctoral fellows) whose first-author abstracts are deemed exceptional among abstracts selected exclusively for poster presentation

Jesus Banuelos

Northwestern University

Daniel W. Beury

University of Maryland Baltimore County

Sheetal Bodhankar, Ph.D.

Oregon Health and Science University

Astrid Bonnegarde

Ohio State University

Oliver T. Burton, Ph.D.

Boston Children's Hospital

Carmelo Carmona-Rivera,

University of Michigan

Florent Carrette, Ph.D.

Sanford-Burnham Medical Research Institute

Christina M. Ceccato

Johns Hopkins School of Medicine

Jennie Chan

University of Massachusetts Medical School

Zhiqi Chen, M.D., Ph.D.

University Health Network

Ok H. Cho, Ph.D.

University of Massachusetts Medical School

Ebony R. Coats

University of Virginia

Ana P. Costa Reis

Children's Hospital of

Philadelphia

David J. DiLillo, Ph.D.

Rockefeller University

Justin P. Edwards, Ph.D.

NIAID, NIH

Sarah Fox, Ph.D.

University of California San Diego

Daniel Frederick

Tulane University

Jiaqi Fu, Ph.D.

University of Michigan

Karla Garcia University of Maryland

Sreya Ghosh

University of Massachusetts

Medical School

Hannah P. Gideon, Ph.D.

University of Pittsburgh School

of Medicine **Emily L. Goldberg**

University of Arizona

Stacey A. Gorski

University of Virginia

Rishein Gupta, Ph.D.

University of Texas San Antonio

Tarsha L. Harris

St. Jude Children's Research Hospital

Michelle E. Heid

University of Pittsburgh

Kristin Hollister

Indiana University School of Medicine

Rukhsana Jabeen, Ph.D.

Indiana University School of Medicine

Nipun Jayachandran

University of Manitoba

Annabelle Jayaraman,

Imperial College London

Kateena L. Johnson

Morehouse School of Medicine

Valerie Johnson, D.V.M.

Colorado State University

Suzanne Kafaja, M.D.

University of California Los Angeles

Hiroaki Kaku, Ph.D.

Feinstein Institute for Medical Research

Arun K. Kannan

Cornell University

Sara A. Knowlden

University of Rochester

Christian Korner, Ph.D.

Ragon Institute

Carsten Krieg, Ph.D.

University Hospital of Zurich

Sarah LaMere

The Scripps Research Institute

Kang Mi Lee, Ph.D.

Massachusetts General

Hospital

Lauren M. Lepone

University of Pittsburgh Graduate School of

Public Health **Daniel S. Leventhal**

University of Chicago

University of Alabama

Birmingham Jinzhu Li. M.D., Ph.D.

Cincinnati Children's Hospital

Medical Center Pamela Lincez

University of British Columbia

Houpu Liu

University of Texas Medical Branch

Zhiping Liu, Ph.D.

St. Jude Children's Research Hospital

Bernice Lo, Ph.D.

NIAID, NIH

Elaine V. Lourenco, Ph.D.

University of California Los Angeles

Shihong Ma, Ph.D.

University of Texas Southwestern Medical Center

Katherine G. MacDonald

University of British Columbia

Sharline Madera

Weill Cornell/Rockefeller/ Sloan-Kettering

Tri-Institutional Luke S. Manlove

University of Minnesota

Sean McMaster

Emory University

Noweeda N. Mirza, Ph.D.

Mayo Clinic Comprehensive Cancer Center

Miguel E. Moreno-Garcia, Ph.D.

Seattle Children's Research Institute

Luis Muniz-Feliciano

Case Western Reserve University

Judith Murphy

Memorial Sloan-Kettering Cancer Center

Jo Erika T. Narciso

University of Pittsburgh

James S. New University of Alabama

Birmingham

Robert Norton

University of Hawaii

Sara Omenetti

Case Western Reserve

University

Yovana Pacheco, Ph.D.

Ragon Institute Michelle Paczosa

Tufts University

Kiwon Park La Jolla Institute for Allergy

and Immunology Jenish Patel

Center for Disease Control

Kathryn Paunicka

University of Texas Southwestern

Liliana Perez, Ph.D.

Indiana University School of Medicine

Duv Pham

Indiana University School of Medicine

Katie Podshivalova

The Scripps Research Institute

Curtis J. Pritzl University of Missouri

Subhara Raveendran

University of Pittsburgh

Emma Reeves, Ph.D. University of Southampton

Anatoly Rubtsov National Jewish Health

Qila Sa Ph.D.

University of Kentucky College of Medicine

Sonemany Salinthone, Ph.D.

Portland VA Medical Center

Emily-Joy F. Samli University of Georgia

Alan Sanfilippo

Albany Medical College

Ho Pan A. Sham University of British Columbia

Lynn Shen

University of Chicago Seung Hyun Shim

> The Catholic University of Korea

Craig Smuda

Northwestern University

An-Jev A. Su **Duquesne University**

Hariharan Subramanian, Ph.D. University of Pennsylvania

School of Dental Medicine Vasudha Sundaravaradan,

Seattle Biomedical Research Institute

Guy E. Surpris Tufts University, Sackler School of Graduate Biomedical Sciences

Margarite L. Tarrio Brown University

Mikayla R. Thompson University of Massachusetts Medical School

Brenda Torres

Stanford University

Shofa Toyoshima

Tokyo University of Science Research Institute for **Biomedical Sciences**

Hsiao-Wei Tsao

Brigham and Women's Hospital

Smanla Tundup, D.O., Ph.D.

University of Georgia

Sergio I. Valdes-Ferrer, M.D.

Feinstein Institute for Medical Research

Katherine Verbist

University of Georgia Colleen J. Winstead, Ph.D.

University of Alabama Birmingham Grefachew Workalemahu,

Ph.D.

University of Iowa

Kyle Wright University of Connecticut

Health Center Hao Wu

> Indiana University School of Medicine

Ying-Yu Wu, Ph.D. Oklahoma Medical Research

Foundation Wenhui Wu, M.D. UMDNJ, New Jersey

Medical School

Dagi Xu University of Connecticut

Health Center

Mahesh Yadav. Ph.D. University of California San Francisco

Guang Yang Duke University

Stasya Zarling, Ph.D. Walter Reed Army Institute

Ohio State University Arin Zirnheld

University of Louisville

of Research

Yixia Zhao

Exhibiting Companies as of March 1, 2013

AAI **IMGENEX Corporation**

AAT Bioquest, Inc. Immudex

Abcam Immune Epitope Database & Analysis Resource (IEDB)

AbD Serotec InvivoGen—Supporting Sponsor

Adaptive Biotechnologies Corporation iRepertoire

Advanced Targeting Systems, Inc. Knobbe, Martens, Olson, & Bear, LLP

Knock Out Mouse Project AID GmbH

AllCells, LLC Life Technologies—Silver Sponsor

ALPCO Mabtech, Inc Aushon BioSystems Miltenyi Biotec

Axis-Shield PoC Nature Publishing Group

Nexcelom Bioscience Bay Bioscience Co., Ltd. BD Biosciences—Silver Sponsor Omni International

Bio X Cell—Contributing Sponsor OriGene, Your Gene Company

BioLegend—Platinum Sponsor PBL InterferonSource

Bio-Rad Laboratories PEPperPrint

Biospherix PeproTech, Inc. Bioss, Inc. Prolmmune, Inc. PromoCell GmbH Bio-Synthesis, Inc. Propel Labs, Inc.

Boster Immunoleader BTX Harvard Apparatus QIAGEN, Inc.

CEDARLANE Laboratories Limited Quansys Biosciences

Quidel Cell Biologics, Inc

Cell Signaling Technology R&D Systems, Inc

Cellular Technology Limited (C.T.L) Rainin Instrument, LLC.

Cytek Development Randox Laboratories, Ltd.

DartMouse Raybiotech, Inc De Novo Software ReachBio, LLC

DVS Sciences, Inc—Contributing Sponsor Seahorse Bioscience eBioscience, Inc., An Affymetrix Company— Sino Biological, Inc.

Society for Immunotherapy of Cancer **Platinum Sponsor**

EMD Millipore—Contributing Sponsor Sony Corporation of America/Life Electronics

Enzo Life Sciences St. Jude Children's Research Hospital

Essential Pharmaceuticals, LLC STEMCELL Technologies, Inc.—Contributing Sponsor

Stratedigm, Inc.—Contributing Sponsor **Eureka Therapeutics EXBIO Antibodies** Studylog Animal Study Management Software

FASEB Minority Access for Research Careers (MARC)— SurModics

Gold Sponsor Taconic—Supporting Sponsor

Fluidigm Corporation—Contributing Sponsor **Tonbo Biosciences** Tree Star, Inc./FlowJo Fluxion Biosciences **Garland Science**

W.H. Freeman & Company

handyem Wiley-Blackwell

HemaCare BioResearch Products

Take advantage of the opportunity provided by the Exhibitor Workshops to explore exhibitors' latest technologies, products, and services to benefit you in your research.

Workshops are planned and conducted by exhibitors; the listing of these workshops does not constitute endorsement of any products or services by AAI.

(Schedule as of March 1, 2013)

SATURDAY, MAY 4

Longitudinal Study on Phenotypic Changes of Cryopreserved Murine T Cells Using BD FACSVerse™ **System**

BD Biosciences

10:00 AM - 11:00 AM

EXHIBITOR WORKSHOP ROOM 1

Presenter: Yibing Wang, Systems Validation Specialist

The elucidation of questions on whether the phenotypic lymphocytes can be equally cryopreserved following analysis by flow cytometry has been limited by the instrument-related variations over time. The BD FACSVerse™ system is a high-performance flow cytometer designed to address the need for instrument standardization. In this tutorial, we will present a workflow of using BD FACSVerse™ system in conducting a longitudinal study to demonstrate utilizing the build-in standardization capability of the system. Impact of cryopreservation on phenotypically different murine lymphocyte populations will be discussed.

A Novel RNA ISH Assay for Flow Cytometry

eBioscience, An Affymetrix Company

10:00 AM - 11:00 AM **EXHIBITOR WORKSHOP ROOM 2**

Presenter: Sue Reynolds, Application Scientist

Designed for the detection of up to three RNA transcripts using flow cytometry, QuantiGene® Flow RNA Assay is an in situ hybridization assay that offers robust detection of RNA in individual cells and retains compatibility with antibody surface staining for simultaneous detection of protein. Incorporating dual oligonucleotide probe design with branched DNA signal amplification, this novel chemistry provides unique transcript expression in specific cell populations to develop biosignature profiles highly applicable in studying immune response.

Randox BIOCHIPS — Next Generation Microarrays

Randox Laboratories, Ltd.

11:00 AM - 12:00 PM **EXHIBITOR WORKSHOP ROOM 1**

Presenter: Rajneesh Mathur, National Manager — US, MSc. Endocrinology, MBA

Biochip arrays offers innovative multiplexing of patient samples using 9x9mm solid phase chips. Contrary to all the other multiplex or ELISA methods, our biochips do not require samples to be run in replicates. Extensive off-the-shelf and custom panels are available to cover cytokines, adhesion molecules and various other biomarkers.

EVOS® FL Auto Cell Imaging System: The Power of Automation with the Simplicity of EVOS

Life Technologies, Inc.

11:00 AM - 12:00 PM

EXHIBITOR WORKSHOP ROOM 2

Presenter: Christopher Freson, MBA —TSS Manager

By removing the complexities of fluorescence microscopy, the affordable, intuitive EVOS® cell imaging systems have revolutionized the way researchers use fluorescence microscopy to image cells. The latest addition to the EVOS® line, the EVOS® FL Auto brings the simplicity of EVOS to an automated imaging platform capable of plate scanning, image stitching, and time lapse imaging with a simple touch of the monitor. This workshop will show you how simple and affordable it is to bring automated cell imaging to your lab with the EVOS® FL Auto Cell Imaging System.

Isolation of Mouse Immune Cells in as Little as 15 Minutes

STEMCELL Technologies, Inc.

12:00 PM - 1:00 PM

EXHIBITOR WORKSHOP ROOM 1

Presenter: Nooshin Tabatabaei-Zavareh, Ph.D.

In this seminar, learn how to isolate mouse cells in as little as 15 minutes using STEMCELL Technologies' next-generation EasySep™ mouse cell isolation kits. This fast, easy and column-free immunomagnetic cell isolation system yields untouched, highly purified, functional and viable cells. Workshop highlights include an introduction to our Streptavidin RapidSphere™ technology as well as data on several new kits for the isolation of B cells, T cells, CD4+, CD8+, naïve CD4+ and naïve CD8+ T cells.

Immudex

Session Description Not Available at Press Time

12:00 PM - 1:00 PM

EXHIBITOR WORKSHOP ROOM 2

T Cell Activation and Immunological Synapse with the Amnis®ImageStreamX Mark II Imaging Flow Cytometer

EMD Millipore

1:00 PM - 2:00 PM

EXHIBITOR WORKSHOP ROOM 1

Presenter: Sherree Friend, Ph.D., Amnis, a division of EMD Millipore

Adaptive immune responses require the formation of an immunological synapse triggering the translocation of nuclear factors across the cell membrane for gene activation. Immunological synapse is measured by imaging cell conjugates. We used the Amnis® ImageStreamX Mark II imaging flow cytometer to collect large and statistically significant populations of images of synapse complexes. We evaluated the specific location of the adhesion and signaling molecules LFA-1 and Lck within the immunological synapse complex in T cells when presented with SEB, as well as T cell activation via measurement of nuclear localization of NFkB in the T cell.

Modulating In Vivo T Cell Activation: 15 Color Immunophenotyping, Cytokine Analysis, and Cellular Redistribution

BioLegend

1:00 PM - 2:00 PM

EXHIBITOR WORKSHOP ROOM 2

Presenters: Kelly Lundsten, Miguel Tam, Naomi Urbina, Jeanette Ampudia, John Ransom

Understanding the mechanisms for modulating T cell and dendritic cell activation is important in our attempt to control key aspects of immune regulation. In this application, modulation of T cell-specific activation was achieved in vivo in a murine model through the injection of anti-CD3 low endotoxin azide free (LEAF) antibody with or without LEAF purified anti-PD-1H/VISTA co-injected. Using a 15 color flow cytometric assay and ELISA, the kinetics of activation were monitored through multiple cell surface markers, cytokine production and changes in cellular distribution in tissue were compared. We demonstrate that anti-PD-1H antibody administration successfully modulates CD3-induced T cell activation.

High-Throughput Sequencing of T Cell and B Cell Receptors Using immunoSEQ

Adaptive Bio Technologies Corporation

2:00 PM - 3:00 PM

EXHIBITOR WORKSHOP ROOM 1

Presenter: Catherine M. Sanders, Senior Research Scientist

Adaptive Biotechnologies' commercial product, immunoSEQ (www. immunoseq.com), combines the capabilities of a proprietary multiplex PCR methodology with ultra high-throughput sequencing to provide exceptionally deep access to T cell and B cell receptor repertoires. This unprecedented capability is complemented by powerful analytical software tools that facilitate analysis, visualization, comparison and reporting of TCR or BCR sequence data. This technology is applicable in various fields including autoimmunity, infectious disease, vaccine development, allergy, oncology, drug development, and transplantation. Come learn how immune profiling can be applied to your research.

iRepertoire

2:00 PM - 3:00 PM

EXHIBITOR WORKSHOP ROOM 2

Presenter: Jian Han, Ph.D.

Learn how to perform immune repertoire amplification using a proprietary multiplex PCR method! Our streamlined process is inclusive, semi-quantitative, and easy to use. From a typical blood sample, you will obtain 100,000–300,000 unique CDR3 sequences. Amplified libraries are pooled and submitted for NGS using either Illumina or Roche454. Up to 60 samples can be pooled per sequencing lane to reduce cost. We have established an online data analysis pipeline that applies stringent filters to remove errors and provides many types of analyses free-of-charge. We will also discuss the non-profit initiative R10K that aims to study the immunorepertoire of 100 diseases.

SUNDAY, MAY 5

Incorporating Brilliant Violet Dyes into Multicolor Flow Cytometry Panels

BD Biosciences

10:00 AM - 11:00 AM

EXHIBITOR WORKSHOP ROOM 1

Presenter: Maria C. Jaimes, Senior Staff Scientist

Careful antibody panel design is a mandatory step for successful polychromatic flow cytometry. Factors to consider include instrument performance, level of antigen expression, fluorochrome brightness and spillover. Until recently the limited availability of bright fluorchromes created a challenge when designing panels aimed at identifying several low expressed antigens simultaneously. The development of the Brilliant Violet polymer dyes opens a new era in flow cytometry due to their considerable brightness as compared to conventional dyes, allowing for easier design and implementation of 10–12 color panels. Moreover, because of the brightness of these fluors, the resolution of dim markers can be greatly improved allowing the development of high sensitivity immunophenotyping.

The Immune Epitope Database and Analysis Resource: Introduction and New Feature Highlights

Immune Epitope Database and Analysis Resource (IEDB)

10:00 AM - 11:00 AM

EXHIBITOR WORKSHOP ROOM 2

Presenter: Kerrie Vaughan, Ph.D.

The Immune Epitope Database and Analysis Resource (IEDB) is a free online resource supported by NIAID. The IEDB contains data related to antibody and T cell epitopes for humans, non-human primates, rodents, and other animal species. Curation of peptidic and non-peptidic epitope data relating to all infectious diseases, allergens, autoimmune diseases, and transplant/ alloantigens is current and constantly being updated. The IEDB contains data derived from over 14,500 references. The IEDB also hosts tools to analyze data and predict T cell and antibody epitopes. The workshop will present an introduction to the website's features and highlights of the latest IEDB release.

Randox BIOCHIPS — Next Generation Microarrays

Randox Laboratories, Ltd.

11:00 AM - 12:00 PM

EXHIBITOR WORKSHOP ROOM 1

Presenter: Rajneesh Mathur, National Manager — US, MSc. Endocrinology, MBA

Biochip Arrays offers innovative multiplexing of patient samples using 9x9mm solid phase chips. Contrary to all the other Multiplex or ELISA methods —"Biochips do not require samples to be run in replicates". Extensive off-the-shelf and custom panels are available to cover Cytokines, Adhesion Molecules and various other Biomarkers.

Advanced Technology for Improving the Development of Monoclonal Antibodies and DNA Vaccine Delivery

BTX Harvard Apparatus

11:00 AM - 12:00 PM

EXHIBITOR WORKSHOP ROOM 2

Presenter: Robin Butler, Business Development Manager

BTX advanced technologies effectively improve monoclonal antibody production by 10-fold compared to traditional methods and increase DNA vaccine uptake and gene expression for overall improved immune responses in vivo.

Fluidigm Corporation

12:00 PM - 1:00 PM

EXHIBITOR WORKSHOP ROOM 1

Session Description Not Available at Press Time

Measuring Immunological Synapse and Actin Organization Using the FlowSight Imaging Flow Cytometer

EMD Millipore

1:00 PM - 2:00 PM

EXHIBITOR WORKSHOP ROOM 1

Presenter: Haley Pugsley, Ph.D., Amnis, a division of EMD Millipore

Sustained adhesion of T cells to APCs and formation of the immunological synapse after T cell receptor stimulation are required for the antigenspecific response. Immunological synapes are often rare and therefore difficult to analyze by traditional microscopy methods. We employed the Amnis® FlowSight® imaging flow cytometer to collect imagery of large numbers of cells to assess the percentage of T cells involved in an organized immunological synapse. Using this method we demonstrate the image-based parameters used to assess the frequency of conjugates with an organized immunological synapse in an objective and statistically significant manner.

Modulating In Vivo T cell Activation: 15 Color Immunophenotyping, Cytokine Analysis, and Cellular Redistribution

BioLegend

1:00 PM - 2:00 PM

EXHIBITOR WORKSHOP ROOM 2

Presenters: Kelly Lundsten, Miguel Tam, Naomi Urbina, Jeanette Ampudia, John Ransom

Understanding the mechanisms for modulating T cell activation and inhibiting activated dendritic cell migration is important in our attempt to control key aspects of T cell regulation, from how to most effectively combat immune response dysregulation to the suppression of transplant rejection. The efficacy of models for T cell activation and suppression can vary in vivo vs. in vitro. Modulation of T cell-specific activation was achieved in vivo in a murine model through the injection of anti-CD3 low endotoxin azide free (LEAF) antibody with or without LEAF purified anti-PD-1H/VISTA co-injected. Using a 15 color flow cytometric assay, the kinetics of activation were monitored through multiple cell surface markers, and changes in cellular distribution were compared.

Novel Benchtop Solutions for Immunology: The Muse™ Cell Analyzer

EMD Millipore

2:00 PM - 3:00 PM

EXHIBITOR WORKSHOP ROOM 1

Presenter: Kamala Tyagarajan, Ph.D., Senior R&D Manager

The Muse[™] Cell Analyzer is an innovative, ultra compact, affordable cell analyzer that can rapidly provide quantitative cellular data using a guided touchscreen interface along with simple, easy-to-use protocols. This workshop will focus on the Muse[™] Cell Analyzer assays designed for immunology research applications, including those assays developed for the identification and enumeration of CD4 T cells, CD8 T cells or B cells in whole blood or

PBMC samples. Additional assays also allow for obtaining information on activation status of lymphocytes based on CD69 or CD25 expression levels. Cell health assays on the platform permit the easy characterization and enumeration of PBMC or whole blood samples.

Transcriptome or Proteome? Analyze It All

eBioscience, An Affymetrix Company

2:00 PM - 3:00 PM

EXHIBITOR WORKSHOP ROOM 2

Presenter: Sue Reynolds, Application Scientist

Measurement of transcriptional and protein expression levels in tissues, cells or sub-cellular compartments is limited by the inability to simultaneously correlate these levels in a complex population within the native context of a cell. Multi-dimensional assessment of active transcriptional and protein states, in combination with surface markers and other flow cytometric detectable parameters (e.g. cytokines), provides a functional assessment on a single cell level leading to unique cellular biosignatures with utility in addressing disease progression.

MONDAY, MAY 6, 2013

Of Mice, Men, and Microbiota and Case Studies of Emerging Humanized Mouse Models in Oncology **Drug Discovery**

Taconic

10:00 AM - 11:00 AM

EXHIBITOR WORKSHOP ROOM 1

Presenters: Tamara Goode, Ph.D., Associate Director, Veterinary Sciences and Dawn Jelley-Gibbs, Ph.D.

Part 1: Of Mice, Men, and Microbiota: Gut Flora in Discovery and Preclinical Case Studies. The impact of health status and gut flora on immune response, including emerging microbes of interest such as segmented filamentous bacteria and the overall impact of gut flora on immune response. Part 2: Case Studies of Emerging Humanized Mouse Models in Oncology Drug Discovery. The presentation will focus on case studies utilizing the CIEA NOG mouse® to establish patient-derived cancer models, as well as study-ready mice reconstituted with a human immune system for applications in oncology drug discovery.

Protein Purification and Immunoprecipitation in a Pipette Tip

RAININ Instrument, LLC

11:00 AM - 12:00 PM

EXHIBITOR WORKSHOP ROOM 1

Presenters: Suparna Mundodi, Ph.D., Global Product Manager

Molecular characterization of the immune response and how this process is implemented requires the purification of native proteins and antibodies. There are numerous purification methods to isolate proteins of interest, but these methods usually require multiple steps to attain the level of purity required for most studies. The RAININ PureSpeed Protein Purification System utilizes pipette tips containing purification resin at their distal end interfaced with an E4 XLS pipette to simplify enrichment procedures for virtually all proteins. The E4 XLS pipette, when set up within a 96-deepwell plate, is able to carry out semi-automated purification of antibodies and other native or recombinant proteins.

The American Association of Immunologists thanks the following sponsors for their generous support of the 2013 AAI Annual Meeting and Centennial Celebration

May 3-7, 2013 ■ Honolulu, Hawaii ■ Hawaii Convention Center

Thank you to our Premier Sponsors

PLATINUM SPONSORS



- IMMUNOLOGY 2013™ Gala AAI Centennial Celebration Luau
- President's Service Appreciation Reception
- Meeting Lanyards

affymetrix eBioscience

- Chambers-eBioscience Memorial Award
- Lustgarten-eBioscience Memorial Award
- Opening Night Welcome Reception
- Meeting Bags

GOLD SPONSOR



MARC: Maximizing Access to Research Careers

- AAI Minority Scientist Travel Awards
- Support for Minority Affairs Committee Guest Lecture
- Program Support

SILVER SPONSORS



- Investigator Award
- AAI Early Career Faculty Travel Grants
- AAI Laboratory Travel Grants
- AAI Trainee Abstract Awards
- **life** technologies™
- AAI-Life Technologies
 Meritorious Career Award
- AAI-Life Technologies
 Trainee Achievement Awards

SUPPORTING SPONSORS

DARTMOUTH JOURNAL SERVICES

■ The JI Editorial Board Dinner and Meeting

Genentech

A Member of the Roche Group

General Meeting Support





 Support for AAI Trainee Abstract Awards

CONTRIBUTING SPONSORS













Major Symposium A





OTHER SUPPORT

Henry J. Showell

■ Pfizer-Showell Travel Award

IMGENEX Corporation

Support for AAI Trainee Abstract and Poster Awards



November 1, 2011, to October 31, 2012 **Total Number of Contributors: 350**

Member donations support the many awards and travel grants, as well as the educational, career, and advocacy programs sponsored by AAI on behalf of its membership.

> AAI wishes to thank the following members for their generous donations:

PRESIDENT'S CIRCLE

Contributions \$500 and above

Mark M. Davis M Michele Hogan Edith M. Lord Stephen R. Turner

COUNCIL'S CIRCLE

Contributions \$300-\$499

BENEFACTORS' CIRCLE Contributions \$200-\$299

Robert L. Fairchild Thereza Imanishi-Kari Leo Lefrançois Rolf D. Pettersen

SUSTAINERS' CIRCLE Contributions \$100-\$199

Barbara K. Birshtein Gail A. Bishop Joshua A. Boyce Hal E. Broxmever Tse-Wen Chang Robert A Colbert Maria De Sousa John F. Finerty Pamela J. Fink Kira R. Gantt Berhane Ghebrehiwet Richard A Goldshy William R. Green Jeffrey I. Greenstein Marilyn Halonen

Shizuo Akira Carla J. Aldrich Chester A. Alper Jonathan P. Arm Franck J. Barrat Gilles Benichou Wendy L. Havran Charles Hesdorffer Leslie J. Berg Daevoung Hur Ira Berkower Marc K. Jenkins Michael R. Betts Mark H. Kaplan Judith A. Kapp Anna M. Blom Yee-Shin Lin Richard M. Locksley Ezio Bonvini Paul E. Love Joan K. Lunney John G. Monroe Walter E. Brandt Susumu Nishinarita Manuel L. Penichet

Marshall Plaut David D. Porter Lynn Puddington Heinfried H. Radeke Douglas D. Redelman Robert R. Rich Susan S. Rich Ellen A. Robey John R. Rodgers Derry C. Roopenian Ellen Rothenberg Hirohisa Saito Gregory T. Spear Daniel Suez James W. Thomas Motomichi Torisu Donna A. Wall Carl F Ware Shizuo Yamamoto

DONORS' CIRCLE

Contributions \$50-\$99

Fuminori Abe Louis E. Adams Bharat B. Aggarwal Jose F. Aramburu Beltran Michael S. Ascher Robert F. Ashman Thomas M. Aune Emin U. Bagriacik Armand Bensussan Flizabeth K Bikoff Bonnie Blomberg **Apostolos Bossios** Sterling G. Bradley Melissa A. Brown Harvey Cantor

2012 AAI Member Donations

Nezih Cereb Andrea Cerutti Alexander V. Chervonsky James Chipeta Yongwon Choi Albert M. Churilla Joanna Cichy Daniel H. Conrad Morris D. Cooper Graciela Cremaschi Allan W. Cripps Randy Q. Cron Alfred J. Crowle Franco R. D'Alessio Gary S. David Noorbibi K. Day-Good Jan E. de Vries George S. Deepe Francesco Dieli Yoshitane Dohi James R. Drake Michael Dustin Richard W. Dutton Laurel A. Eckhardt Robert B. Epstein Suzanne L. Epstein Sergio Estrada-Parra Marilyn R. Fenton Silvano Ferrini Luis Filoueira Fred D. Finkelman Allison Finnegan John V. Forrester Mary H. Foster B. J. Fowlkes Jeffrey A. Frelinger John G. Frelinger Tong-Ming Fu Shigeyoshi Fujimoto Teizo Fujita Joseph H. Gainer David J. Ganfield Nicholas R. Gascoigne Steffen Gay Daniel P. Gold Sidney H. Golub Tomomi Gotoh Paul M. Guyre Tai-You Ha Charles J. Hackett Russell P. Hall Kevan L. Hartshorn Uzma A. Hasan Toshio Hattori Abbas Hawwari Sandra M. Hayes Wyrta Heagy Ellen Heber-Katz Judith Hellman Barbara Hendrickson Evelyn V. Hess Sachiko Hirose Daniel F. Hoft David A. Horwitz

Nobumichi Hozumi

Carolyn K. Hurley

Linda S. Cauley

Walter S. Ceglowski

Jared M. Huston Hisae linuma Kayo Inaba Yuko Ishida Yoshiaki Ishigatsubo Katsuhiko Ishihara Kimishige Ishizaka Nahed Ismail Stephen Jameson Bernard W. Janicki M. L. Jelachich Chuanyi Ji C. Michael Jones IIn Jou Tsuneyasu Kaisho Terutaka Kakiuchi June Kan-Mitchell Sachiko Karaki Shailaja Kasibhatla John F. Kearney Garnett Kelsoe Amy L. Kenter Gurjit K. Khurana Hershey Thomas J. Kindt Kenji Kishihara Dilip S. Kittur Elena N. Klyushnenkova Wolfgang Koenig Alan J. Korman Hirovuki Kotani Ellen Kraig Michael S Krangel Ralph T. Kubo Yutaka Kusumoto Marie Larsson Nan-Shih Lian Rachel Lichtenstein Marilyn M. Lightfoote Yun-Cai Liu Alexandra M. Livingstone Michael T. Lotze Pascale Louis-Plence Frances F Lund lan C. MacLennan David H. Margulies Mary Marovich Ann Marshak-Rothstein Amitabha Mazumder Robert T. McCalmon Marcia F. McInerney Hanane M'Hamdi **Emmanuel Mignot** Marcia M. Miller Genevieve Milon Lucia Mincheva-Nilsson Robert S. Mittler Masayuki Miyasaka Shoichiro Miyatake Manabu Mochizuki Farrokh Z. Modabber Patricia K. Mongini Thomas M. Moran Tomohiro Morio Herbert C. Morse Takashi Murakami Craig A. Murphy

Anne O'Garra Kenii Ogata Shinji Okano Nancy J. Olsen Kikuo Onozaki Barbara A. Osborne Peter Parham David W. Pascual Varsha Pattu Josef M. Penninger Jean C. Pfau Joseph H. Phillips Winfried F. Pickl Ken D. Pischel Aresio Plaza-Lopez Roberta R. Pollock Chisei Ra Trov D. Randall Helen V. Ratajczak-Edmond Fabio Re Birgit M. Reipert Micheler Richardson Ellen R. Richie Paul F. Robbins Stella M. Robertson William A. Rodgers Amy S. Rosenberg Helene F. Rosenberg Roger D. Rossen Nancy H. Ruddle Nathalie Rufer Armin Saalmueller Robert Sabat Tatsuo Saito-Taki Nobuo Sakaguchi Mario C. Salinas-Carmona Angela Santoni Maria J. Sanz Takehiko Sasazuki Duane R. Schultz Ronald H. Schwartz Pamela L. Schwartzberg Robert Seder Benjamin Segal Shamala D. Sekaran Shuhji Seki Timothy J. Sellati Thomas Serwold Arlene H. Sharpe Yufang Shi Shin-ichiro Shimada Donna G. Sieckmann Sidney R. Smith Lawrence R. Smith Raymond A. Sobel Gen-Ichiro Soma Celsa A. Spina E. William St. Clair Janet M. Stavnezer Daniel B. Stetson Mary M. Stevenson

Yutaka Nakamura

Masanobu Nanno

Rebecca L. O'Brien

Kenji Nakanishi

David Nemazee

Sonia Neron

B. David Stollar Walter J. Storkus Arthur J. Strauss Terry B. Strom Jamie L. Sturgill Hidemi Takahashi Hironari Takaishi Satoshi Takaki Kiyoshi T. Takatsu Shin-ichi Tamura Masaru Taniguchi Richard I. Tapping Linda F. Thompson Akira Tominaga Alexander S. Townes Kevin J. Tracev Kunio Tsujimura Christel H. Uittenbogaart Rudolf Valenta Andrea L. Vergara Giuseppe Vicari Mary C. Walker Noel L. Warner Anita C. Weinblatt John H. Weis Rick A. Wetsel Mark D. Wewers Robert J. Winchester Henry H. Wortis John R. Wunderlich Yasuhiro Yasutomi Robert A Yetter Junji Yodoi Keiko Yoshimoto Qigui Yu Debra J. Zack Allan J. Zajac Fidel P. Zavala Jingwu Zhang

SUPPORTERS' CIRCLE

Contributions up to \$49


Amnon Altman T. Ming Chu John J. Donnelly Frank W. Fitch Olivia Francis Patricia C. Giclas Neil S. Greenspan Srinivas-Venkatesh Kaveri Dmitry Kazansky Guido Kroemer Irina V. Lyadova Francoise Meylan Kevin W Moore Stephen S. Morse Keiko Ozato Azucena Salas David W Scott Nozomu Shirasugi Venkateswara R. Simhadri Pejman Soroosh Sue C. Stacy Miguel J. Stadecker Laura L. Stunz Toshio Tanaka Wim Vuist

AAI gratefully acknowledges the following non-members for their 2012 contributions to the Lustgarten Memorial Award Fund: Claudia Gravekamp; Richard Pierson III.

George B. Naff

Seiho Nagafuchi

Xuetao Cao



2013 Introductory Course in Immunology

July 13–18, 2013 • The University of Pennsylvania, Philadelphia, Pennsylvania

Director: Michael P. Cancro, Ph.D., University of Pennsylvania, Perelman School of Medicine Co-Director: Christopher A. Hunter, Ph.D., University of Pennsylvania School of Veterinary Medicine

Don't miss the most comprehensive introduction to immunology available!

This intensive two-part course, taught by world-renowned immunologists, provides a comprehensive overview of the basics of immunology. This course is for students new to the discipline or those seeking more information to complement general biology or science training. Part I (July 13–15) is a detailed introduction to the basic principles of immunology and is suitable for students with a general biology background. Part II (July 16–18) is a clinically oriented lecture series focusing on specialty areas.

Parts I and II may be taken independently at the discretion of the student.

Faculty

Christopher A. Hunter, University of Pennsylvania School of Veterinary Medicine

Introduction to the Immune System

Kathleen E. Sullivan, Children's Hospital of Philadelphia Innate Immunity: Introduction to the Cells

Oriol J. Sunyer, University of Pennsylvania School of Veterinary Medicine Complement

Igor E. Brodsky, University of Pennsylvania School of Veterinary Medicine

Innate Immunity: Introduction to Pattern Recognition and Intracellular Signaling

Jennifer A. Punt, Haverford College Introduction to Adaptive Immunity

Terri M. Laufer, *University of Pennsylvania, Perelman School of Medicine*

MHC Restriction and Thymic Selection

Laurence C. Eisenlohr, Jefferson Medical College Antigen Processing and Presentation

Edward M. Behrens, Children's Hospital of Philadelphia Dendritic Cells: The Bridge Between Innate and Adaptive Immunity

Jonathan D. Powell, Johns Hopkins University School of Medicine

Effector T Cell Differentiation and Response

Michael P. Cancro, University of Pennsylvania, Perelman School of Medicine

B Cell Activation and Humoral Immunity

Gary A. Koretzky, University of Pennsylvania, Perelman School of Medicine

Signaling in the Immune System

Andrew D. Luster, Massachusetts General Hospital, Harvard Medical School Trafficking of Immune Cells Ethan M. Shevach, NIAID, NIH T and B Cell Tolerance

Cathryn Nagler, University of Chicago Mucosal Immunology

David Artis, University of Pennsylvania, Perelman School of Medicine

Type 2 Immunity and Parasite Infections

Christopher A. Hunter, University of Pennsylvania School of Veterinary Medicine
Cytokines

Jonathan S. Maltzman, University of Pennsylvania, Perelman School of Medicine Solid Organ Transplantation

Robert H. Vonderheide, University of Pennsylvania, Perelman School of Medicine

Tumor Immunology

Sunny Shin, *University of Pennsylvania, Perelman School of Medicine*

Immunity to Bacterial Pathogens

Carolina B. Lopez, University of Pennsylvania School of Veterinary Medicine
Immunity to Viruses

E. John Wherry, University of Pennsylvania, Perelman School of Medicine Immunologic Memory

David B. Weiner, *University of Pennsylvania, Perelman School of Medicine*

Vaccination

Vijay K. Kuchroo, Brigham & Women's Hospital, Harvard Medical School Autoimmunity

Michael J. Lenardo, NIAID, NIH

Genetic Approaches to Immune-Mediated Diseases

Andrew C. Chan, Genentech, Inc.

Bench to Bedside to Bench: Current Issues in Immunology

For complete course details and registration, visit: www.aai.org/Education/Courses

For assistance, contact (301) 634-7178 or meetings@aai.org. Overseas applicants are advised to apply early for visas; for details, visit www.aai.org/Education/Courses/Visa.html. Financial support for underrepresented minority scientists is available through the FASEB MARC Program; for details, visit http://marc.faseb.org.



2013 Advanced Course in Immunology

July 28-August 2, 2013 • Seaport World Trade Center, Boston, Massachusetts

Course Director: Leslie J. Berg, Ph.D., University of Massachusetts Medical School

Don't miss the premier course in immunology for research scientists!

This intensive course is directed toward advanced trainees and scientists who wish to expand or update their understanding of the field. Leading experts will present recent advances in the biology of the immune system and address its role in health and disease. This is not an introductory course; attendees will need to have a firm understanding of the principles of immunology.

Faculty

Marc K. Jenkins, Center for Immunology, University of Minnesota Medical School Anatomy of the Immune Response

Jonathan C. Kagan, Children's Hospital Boston, Harvard Medical School Innate Immunity

Wayne M. Yokoyama, Washington University School of Medicine

NK Cells — Their Receptors and Function in Health and Disease

Michael C. Carroll, Immune Disease Institute, Harvard Medical School

Molecular and Cellular Mediators of Inflammation

Shannon J. Turley, Dana Farber Cancer Institute, Harvard Medical School Dendritic Cells

Frederick W. Alt, Children's Hospital Boston, Harvard Medical School

The Generation and Modification of Lymphocyte Antigen Receptor Genes

Shiv Pillai, Massachusetts General Hospital Cancer Center, Harvard Medical School B Cell Development

Avinash Bhandoola, University of Pennsylvania, Perelman School of Medicine T Cell Development

Thorsten R. Mempel, Massachusetts General Hospital, Harvard Medical School Lymphocyte Trafficking

Kenneth L. Rock, University of Massachusetts Medical School

MHC-Restricted Antigen Presentation to T Cells

Leslie J. Berg, University of Massachusetts Medical School Signaling from Antigen Receptors

Brian A. Cobb, Case Western Reserve University

School of Medicine Glycoimmunology

Charlotte S. Kaetzel, University of Kentucky College of Medicine

Mucosal Immunity

David M. Center, Boston University School of Medicine Asthma and Allergy

Joanne L. Flynn, University of Pittsburgh School of Medicine

Immune Response to Pathogens

Ann Marshak-Rothstein, University of Massachusetts Medical School B Cell Tolerance and Autoimmunity

Vassiliki A. Boussiotis, Beth Israel Deaconess Medical Center, Harvard Medical School T Cell Tolerance and Autoimmunity

Megan Sykes, Columbia University College of Physicians and Surgeons Transplantation

Robert Schreiber, Washington University School of Medicine Tumor Immunology

Susan M. Kaech, Yale School of Medicine Lymphocyte Memory

Linda C. Burkly, Biogen Idec Immunotherapeutics

Dennis W. Metzger, Albany Medical College Vaccines

Support in part for this AAI course has been generously provided by the Society for Glycobiology

For complete course details and registration, visit: www.aai.org/Education/Courses

For assistance, contact (301) 634-7178 or meetings@aai.org. Overseas applicants are advised to apply early for visas; for details, visit www.aai.org/Education/Courses/Visa.html. Financial support for underrepresented minority scientists is available through the FASEB MARC Program; for details, visit http://marc.faseb.org.



Tailor the adaptive immune response.

Pick and mix to master the bias.

Intensive research focuses on optimizing the use of **vaccine adjuvants** to not only enhance but orientate specific **Th1** or **Th2** adaptive immune responses to antigens. InvivoGen provides an extensive range of adjuvants including the approved alum and oil emulsions, and the promising **pattern recognition receptors (PRR) ligands**.

- → VacciGrade™ guarantees purity and sterility
- Largest choice of vaccine adjuvants
- → Create your own adjuvant mix

InvivoGen INNOVATION WITHIN REACH

VacciGrade™ Products:

Alum and Emulsions

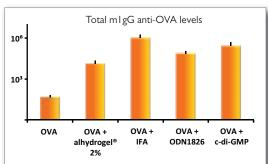
Alhydrogel®, Addavax™, IFA

PRR Ligands

MPLA, Poly I:C, Imiguimod, ODNs, TDB...

To learn more, visit:

www.invivogen.com/adjuvants



OVA specific antibodies in serum of immunized mice were evaluated 30 days post subcutaneous injection with the OVA antigen alone or with different InvivoGen adjuvants.

More affordable BD Research Reagents

Lower pricing on over one thousand high-quality products.



Enjoy the best combination of product quality and value when you select BD Biosciences multicolor flow cytometry reagents.

For over 25 years BD Pharmingen™ brand reagents have been developed and manufactured with strict controls and high standards to ensure high lot-to-lot consistency and performance on BD flow cytometers.

Our ever expanding portfolio is the most cited on the market and includes rare combinations of antibodies and fluorochromes that let you use BD reagents across your entire multicolor panel. Recent portfolio additions include the innovative BD HorizonTM Brilliant VioletTM dyes which are

5–10X brighter than conventional dyes to assist the resolution of rare or dim populations.

All BD Biosciences reagents are backed with expert technical support and a variety of tools and information to enable you to get the most from your multicolor panels and help speed your research. Now, new pricing makes high quality and reliability more affordable.

You may also be eligible for a more attractive institutional discount—contact your BD Biosciences sales representative to find out more at **bdbiosciences.com/reagents**

For Research Use Only. Not for use in diagnostic or therapeutic procedures. BD, BD Logo and all other trademarks are property of Becton, Dickinson and Company. © 2013 BD 23-14867-00

BD Biosciences 2350 Qume Drive San Jose, CA 95131 bdbiosciences.com